

CALL NO. <u>117</u> CONTRACT ID. <u>201315</u> <u>POWELL COUNTY</u> FED/STATE PROJECT NUMBER <u>NHPP 0061 080</u> DESCRIPTION <u>BERT T COMBS MOUNTAIN PARKWAY (PW 9000)</u> WORK TYPE <u>GRADE & DRAIN WITH ASPHALT SURFACE</u> PRIMARY COMPLETION DATE 11/15/2020

LETTING DATE: September 25,2020

Sealed Bids will be received electronically through the Bid Express bidding service until 10:00 am EASTERN DAYLIGHT TIME September 25,2020. Bids will be publicly announced at 10:00 am EASTERN DAYLIGHT TIME.

NO PLANS ASSOCIATED WITH THIS PROJECT.

DBE CERTIFICATION REQUIRED - 0%

REQUIRED BID PROPOSAL GUARANTY: Not less than 5% of the total bid.

TABLE OF CONTENTS

PART I SCOPE OF WORK

- PROJECT(S), COMPLETION DATE(S), & LIQUIDATED DAMAGES
- CONTRACT NOTES
- FEDERAL CONTRACT NOTES
- EXPEDITE WORK ORDER
- ASPHALT MIXTURE
- DGA BASE
- FUEL AND ASPHALT PAY ADJUSTMENT
- COMPACTION OPTION A
- SPECIAL NOTE(S) APPLICABLE TO PROJECT
- TREE REMOVAL
- WASTE AND BORROW SITES
- TRAFFIC CONTROL PLAN
- CONTRACT COMPLETION DATE AND LIQUIDATED DAMAGES
- RIGHT OF WAY CERTIFICATION
- UTILITY IMPACT & RAIL CERTIFICATION NOTES
- PERMIT(S)
- GUARDRAIL DELIVERY VERIFICATION SHEET

PART II SPECIFICATIONS AND STANDARD DRAWINGS

- SPECIFICATIONS REFERENCE
- SUPPLEMENTAL SPECIFICATION
- [SN-11] PORTABLE CHANGEABLE SIGNS
- [SN-11M] BARCODE LABEL ON PERMANENT SIGNS
- [SN-11N] LONGITUDINAL PAVEMENT JOINT ADHESIVE

PART III EMPLOYMENT, WAGE AND RECORD REQUIREMENTS

- FEDERAL-AID CONSTRUCTION CONTRACTS FHWA 1273
- NONDISCRIMINATION OF EMPLOYEES
- EXECUTIVE BRANCH CODE OF ETHICS
- PROJECT WAGE RATES LOCALITY 2 / FEDERAL
- NOTICE OF REQUIREMENT FOR AFFIRMATIVE ACTION TO ENSURE EEO POWELL
- PART IV INSURANCE
- PART V BID ITEMS

PART I

SCOPE OF WORK

ADMINISTRATIVE DISTRICT - 10

CONTRACT ID - 201315

NHPP 0061 080

COUNTY - POWELL

PCN - DE09990002015 NHPP 0061 080

BERT T COMBS MOUNTAIN PARKWAY (PW 9000) EMERGENCY REPAIRS TO CORRECT SUBSIDENCE AND EMBANKMENT NEAR TUNNEL RIDGE ROAD OVERPASS, A DISTANCE OF 0.10 MILES.GRADE & DRAIN WITH ASPHALT SURFACE SYP NO. 10-05015.00.

GEOGRAPHIC COORDINATES LATITUDE 37:47:51.00 LONGITUDE -83:39:14.00

COMPLETION DATE(S):

COMPLETED BY 11/15/2020 APPLIES TO ENTIRE CONTRACT

CONTRACT NOTES

PROPOSAL ADDENDA

All addenda to this proposal must be applied when calculating bid and certified in the bid packet submitted to the Kentucky Department of Highways. Failure to use the correct and most recent addenda may result in the bid being rejected.

BID SUBMITTAL

Bidder must use the Department's electronic bidding software. The Bidder must download the bid file located on the Bid Express website (www.bidx.com) to prepare a bid packet for submission to the Department. The bidder must submit electronically using Bid Express.

JOINT VENTURE BIDDING

Joint venture bidding is permissible. All companies in the joint venture must be prequalified in one of the work types in the Qualifications for Bidders for the project. The bidders must get a vendor ID for the joint venture from the Division of Construction Procurement and register the joint venture as a bidder on the project. Also, the joint venture must obtain a digital ID from Bid Express to submit a bid. A joint bid bond of 5% may be submitted for both companies or each company may submit a separate bond of 5%.

UNDERGROUND FACILITY DAMAGE PROTECTION

The contractor shall make every effort to protect underground facilities from damage as prescribed in the Underground Facility Damage Protection Act of 1994, Kentucky Revised Statute KRS 367.4901 to 367.4917. It is the contractor's responsibility to determine and take steps necessary to be in compliance with federal and state damage prevention directives. When prescribed in said directives, the contractor shall submit Excavation Locate Requests to the Kentucky Contact Center (KY811) via web ticket entry. The submission of this request does not relieve the contractor from the responsibility of contacting non-member facility owners, whom shall be contacted through their individual Protection Notification Center. Non-compliance with these directives can result in the enforcement of penalties.

REGISTRATION WITH THE SECRETARY OF STATE BY A FOREIGN ENTITY

Pursuant to KRS 176.085(1)(b), an agency, department, office, or political subdivision of the Commonwealth of Kentucky shall not award a state contract to a person that is a foreign entity required by <u>KRS 14A.9-010</u> to obtain a certificate of authority to transact business in the Commonwealth ("certificate") from the Secretary of State under <u>KRS 14A.9-030</u> unless the person produces the certificate within fourteen (14) days of the bid or proposal opening. If the foreign entity is not required to obtain a certificate as provided in <u>KRS 14A.9-010</u>, the foreign entity should identify the applicable exception. Foreign entity is defined within <u>KRS 14A.1-070</u>.

For all foreign entities required to obtain a certificate of authority to transact business in the Commonwealth, if a copy of the certificate is not received by the contracting agency within the time frame identified above, the foreign entity's solicitation response shall be deemed non-responsive or the awarded contract shall be cancelled.

Businesses can register with the Secretary of State at <u>https://secure.kentucky.gov/sos/ftbr/welcome.aspx</u>.

SPECIAL NOTE FOR PROJECT QUESTIONS DURING ADVERTISEMENT

Questions about projects during the advertisement should be submitted in writing to the Division of Construction Procurement. This may be done by fax (502) 564-7299 or email to <u>kytc.projectquestions@ky.gov</u>. The Department will attempt to answer all submitted questions. The Department reserves the right not to answer if the question is not pertinent or does not aid in clarifying the project intent.

The deadline for posting answers will be 3:00 pm Eastern Daylight Time, the day preceding the Letting. Questions may be submitted until this deadline with the understanding that the later a question is submitted, the less likely an answer will be able to be provided.

The questions and answers will be posted for each Letting under the heading "Questions & Answers" on the Construction Procurement website (<u>www.transportation.ky.gov/contract</u>). The answers provided shall be considered part of this Special Note and, in case of a discrepancy, will govern over all other bidding documents.

HARDWOOD REMOVAL RESTRICTIONS

The US Department of Agriculture has imposed a quarantine in Kentucky and several surrounding states, to prevent the spread of an invasive insect, the emerald ash borer. Hardwood cut in conjunction with the project may not be removed from the state. Chipping or burning on site is the preferred method of disposal.

INSTRUCTIONS FOR EXCESS MATERIAL SITES AND BORROW SITES

Identification of excess material sites and borrow sites shall be the responsibility of the Contractor. The Contractor shall be responsible for compliance with all applicable state and federal laws and may wish to consult with the US Fish and Wildlife Service to seek protection under Section 10 of the Endangered Species Act for these activities.

ACCESS TO RECORDS

The contractor, as defined in KRS 45A.030 (9) agrees that the contracting agency, the Finance and Administration Cabinet, the Auditor of Public Accounts, and the Legislative Research Commission, or their duly authorized representatives, shall have access to any books, documents, papers, records, or other evidence, which are directly pertinent to this contract for the purpose of financial audit or program review. Records and other prequalification information confidentially

disclosed as part of the bid process shall not be deemed as directly pertinent to the contract and shall be exempt from disclosure as provided in KRS 61.878(1)(c). The contractor also recognizes that any books, documents, papers, records, or other evidence, received during a financial audit or program review shall be subject to the Kentucky Open Records Act, KRS 61.870 to 61.884.

In the event of a dispute between the contractor and the contracting agency, Attorney General, or the Auditor of Public Accounts over documents that are eligible for production and review, the Finance and Administration Cabinet shall review the dispute and issue a determination, in accordance with Secretary's Order 11-004.

April 30, 2018

FEDERAL CONTRACT NOTES

The Kentucky Department of Highways, in accordance with the Regulations of the United States Department of Transportation 23 CFR 635.112 (h), hereby notifies all bidders that failure by a bidder to comply with all applicable sections of the current Kentucky Standard Specifications, including, but not limited to the following, may result in a bid not being considered responsive and thus not eligible to be considered for award:

102.02 Current Rating102.13 Irregular Bid Proposals102.09 Proposal Guaranty

102.08 Preparation and Delivery of Proposals

102.14 Disqualification of Bidders

CIVIL RIGHTS ACT OF 1964

The Kentucky Department of Highways, in accordance with the provisions of Title VI of the Civil Rights Act of 1964 (78 Stat. 252) and the Regulations of the Federal Department of Transportation (49 C.F.R., Part 21), issued pursuant to such Act, hereby notifies all bidders that it will affirmatively insure that the contract entered into pursuant to this advertisement will be awarded to the lowest responsible bidder without discrimination on the ground of race, color, or national origin.

NOTICE TO ALL BIDDERS

To report bid rigging activities call: 1-800-424-9071.

The U.S. Department of Transportation (DOT) operates the above toll-free "hotline" Monday through Friday, 8:00 a.m. to 5:00 p.m. eastern time. Anyone with knowledge of possible bid rigging, bidder collusion, or other fraudulent activities should use the "hotline" to report such activities.

The "hotline" is part of the DOT's continuing effort to identify and investigate highway construction contract fraud and abuse and is operated under the direction of the DOT Inspector General. All information will be treated confidentially and caller anonymity will be respected.

SECOND TIER SUBCONTRACTS

Second Tier subcontracts on federally assisted projects shall be permitted. However, in the case of DBE's, second tier subcontracts will only be permitted where the other subcontractor is also a DBE. All second tier subcontracts shall have the consent of both the Contractor and the Engineer.

DISADVANTAGED BUSINESS ENTERPRISE PROGRAM

It is the policy of the Kentucky Transportation Cabinet ("the Cabinet") that Disadvantaged Business Enterprises ("DBE") shall have the opportunity to participate in the performance of highway construction projects financed in whole or in part by Federal Funds in order to create a level playing field for all businesses who wish to contract with the Cabinet. To that end, the Cabinet will comply with the regulations found in 49 CFR Part 26, and the definitions and requirements contained therein shall be adopted as if set out verbatim herein.

The Cabinet, contractors, subcontractors, and sub-recipients shall not discriminate on the basis of race, color, national origin, or sex in the performance of work performed pursuant to Cabinet contracts. The contractor shall carry out applicable requirements of 49 CFR 26 in the award and administration of federally assisted highway construction projects. The contractor will include this provision in all its subcontracts and supply agreements pertaining to contracts with the Cabinet.

Failure by the contractor to carry out these requirements is a material breach of its contract with the Cabinet, which may result in the termination of the contract or such other remedy as the Cabinet deems necessary.

DBE GOAL

The Disadvantaged Business Enterprise (DBE) goal established for this contract, as listed on the front page of the proposal, is the percentage of the total value of the contract.

The contractor shall exercise all necessary and reasonable steps to ensure that Disadvantaged Business Enterprises participate in a least the percent of the contract as set forth above as goals for this contract.

OBLIGATION OF CONTRACTORS

Each contractor prequalified to perform work on Cabinet projects shall designate and make known to the Cabinet a liaison officer who is assigned the responsibility of effectively administering and promoting an active program for utilization of DBEs.

If a formal goal has not been designated for the contract, all contractors are encouraged to consider DBEs for subcontract work as well as for the supply of material and services needed to perform this work.

Contractors are encouraged to use the services of banks owned and controlled by minorities and women.

CERTIFICATION OF CONTRACT GOAL

Contractors shall include the following certification in bids for projects for which a DBE goal has been established. BIDS SUBMITTED WHICH DO NOT INCLUDE CERTIFICATION OF DBE PARTICIPATION WILL NOT BE ACCEPTED. These bids <u>will not be</u> considered for award by the Cabinet and they will be returned to the bidder.

"The bidder certifies that it has secured participation by Disadvantaged Business Enterprises ("DBE") in the amount of ______ percent of the total value of this contract and that the DBE participation is in compliance with the requirements of 49 CFR 26 and the policies of the Kentucky Transportation Cabinet pertaining to the DBE Program."

<u>The certification statement is located in the electronic bid file. All contractors must certify</u> their DBE participation on that page. DBEs utilized in achieving the DBE goal must be certified and prequalified for the work items at the time the bid is submitted.

DBE PARTICIPATION PLAN

Lowest responsive bidders must submit the *DBE Plan/ Subcontractor Request*, form TC 14-35 DBE, within 5 days of the letting. This is necessary before the Awards Committee will review and make a recommendation. <u>The project will not be considered for award prior to submission</u> and approval of the apparent low bidder's DBE Plan/Subcontractor Request.

The DBE Participation Plan shall include the following:

- 1. Name and address of DBE Subcontractor(s) and/or supplier(s) intended to be used in the proposed project;
- 2. Description of the work each is to perform including the work item, unit, quantity, unit price and total amount of the work to be performed by the individual DBE. The Proposal Line Number, Category Number, and the Project Line Number can be found in the "material listing" on the Construction Procurement website under the specific letting;
- 3. The dollar value of each proposed DBE subcontract and the percentage of total project contract value this represents. DBE participation may be counted as follows;
 - a. If DBE suppliers and manufactures assume actual and contractual responsibility, the dollar value of materials to be furnished will be counted toward the goal as follows:
 - The entire expenditure paid to a DBE manufacturer;
 - 60 percent of expenditures to DBE suppliers that are not manufacturers provided the supplier is a regular dealer in the product involved. A regular dealer must be engaged in, as its principal business and in its own name, the sale of products to the public, maintain an inventory and own and operate distribution equipment; and
 - The amount of fees or commissions charged by the DBE firms for a bona fide service, such as professional, technical, consultant, or managerial services and assistance in the procurement of essential personnel, facilities, equipment, materials, supplies, delivery of materials and supplies or for furnishing bonds, or insurance, providing such fees or commissions are determined to be reasonable and customary.

- b) The dollar value of services provided by DBEs such as quality control testing, equipment repair and maintenance, engineering, staking, etc.;
- c) The dollar value of joint ventures. DBE credit for joint ventures will be limited to the dollar amount of the work actually performed by the DBE in the joint venture;
- 4. Written and signed documentation of the bidder's commitment to use a DBE contractor whose participation is being utilized to meet the DBE goal; and
- 5. Written and signed confirmation from the DBE that it is participating in the contract as provided in the prime contractor's commitment.

UPON AWARD AND BEFORE A WORK ORDER WILL BE ISSUED

Contractors must submit the signed subcontract between the contractor and the DBE contractor, along with the DBE's certificate of insurance. If the DBE is a supplier of materials for the project, a signed purchase order must be submitted to the Division of Construction Procurement.

Changes to DBE Participation Plans must be approved by the Cabinet. The Cabinet may consider extenuating circumstances including, but not limited to, changes in the nature or scope of the project, the inability or unwillingness of a DBE to perform the work in accordance with the bid, and/or other circumstances beyond the control of the prime contractor.

CONSIDERATION OF GOOD FAITH EFFORTS REQUESTS

If the DBE participation submitted in the bid by the apparent lowest responsive bidder does not meet or exceed the DBE contract goal, the apparent lowest responsive bidder must submit a Good Faith Effort Package to satisfy the Cabinet that sufficient good faith efforts were made to meet the contract goals prior to submission of the bid. Efforts to increase the goal after bid submission will not be considered in justifying the good faith effort, unless the contractor can show that the proposed DBE was solicited prior to the letting date. DBEs utilized in achieving the DBE goal must be certified and prequalified for the work items at the time the bid is submitted. One complete set (hard copy along with an electronic copy) of this information must be received in the Division of Contract Procurement no later than 12:00 noon of the tenth calendar day after receipt of notification that they are the apparent low bidder.

Where the information submitted includes repetitious solicitation letters it will be acceptable to submit a sample representative letter along with a distribution list of the firms solicited. Documentation of DBE quotations shall be a part of the good faith effort submittal as necessary to demonstrate compliance with the factors listed below which the Cabinet considers in judging good faith efforts. This documentation may include written subcontractors' quotations, telephone log notations of verbal quotations, or other types of quotation documentation.

The Good Faith Effort Package shall include, but may not be limited to information showing evidence of the following:

- 1. Whether the bidder attended any pre-bid meetings that were scheduled by the Cabinet to inform DBEs of subcontracting opportunities;
- 2. Whether the bidder provided solicitations through all reasonable and available means;
- 3. Whether the bidder provided written notice to all DBEs listed in the DBE directory at the time of the letting who are prequalified in the areas of work that the bidder will be subcontracting;
- 4. Whether the bidder followed up initial solicitations of interest by contacting DBEs to determine with certainly whether they were interested. If a reasonable amount of DBEs within the targeted districts do not provide an intent to quote or no DBEs are prequalified in the subcontracted areas, the bidder must notify the Disadvantaged Enterprise Business Liaison Officer (DEBLO) in the Office of Civil Rights and Small Business Development to give notification of the bidder's inability to get DBE quotes;
- 5. Whether the bidder selected portions of the work to be performed by DBEs in order to increase the likelihood of meeting the contract goals. This includes, where appropriate, breaking out contract work items into economically feasible units to facilitate DBE participation, even when the prime contractor might otherwise perform these work items with its own forces;
- 6. Whether the bidder provided interested DBEs with adequate and timely information about the plans, specifications, and requirements of the contract;
- 7. Whether the bidder negotiated in good faith with interested DBEs not rejecting them as unqualified without sound reasons based on a thorough investigation of their capabilities. Any rejection should be so noted in writing with a description as to why an agreement could not be reached;
- 8. Whether quotations were received from interested DBE firms but were rejected as unacceptable without sound reasons why the quotations were considered unacceptable. The fact that the DBE firm's quotation for the work is not the lowest quotation received will not in itself be considered as a sound reason for rejecting the quotation as unacceptable. The fact that the bidder has the ability and/or desire to perform the contract work with its own forces will not be considered a sound reason for rejecting a DBE quote. Nothing in this provision shall be construed to require the bidder to accept unreasonable quotes in order to satisfy DBE goals;
- 9. Whether the bidder specifically negotiated with subcontractors to assume part of the responsibility to meet the contract DBE goal when the work to be subcontracted includes potential DBE participation;
- 10. Whether the bidder made any efforts and/or offered assistance to interested DBEs in obtaining the necessary equipment, supplies, materials, insurance and/or bonding to satisfy the work requirements of the bid proposal; and
- 11. Any other evidence that the bidder submits which may show that the bidder has made reasonable good faith efforts to include DBE participation.

FAILURE TO MEET GOOD FAITH REQUIREMENT

Where the apparent lowest responsive bidder fails to submit sufficient participation by DBE firms to meet the contract goal and upon a determination by the Good Faith Committee based upon the information submitted that the apparent lowest responsive bidder failed to make sufficient reasonable efforts to meet the contract goal, the bidder will be offered the opportunity to meet in person for administrative reconsideration. The bidder will be notified of the Committee's decision within 24 hours of its decision. The bidder will have 24 hours to request reconsideration of the Committee's decision. The reconsideration meeting will be held within two days of the receipt of a request by the bidder for reconsideration.

The request for reconsideration will be heard by the Office of the Secretary. The bidder will have the opportunity to present written documentation or argument concerning the issue of whether it met the goal or made an adequate good faith effort. The bidder will receive a written decision on the reconsideration explaining the basis for the finding that the bidder did or did not meet the goal or made adequate Good Faith efforts to do so.

The result of the reconsideration process is not administratively appealable to the Cabinet or to the United States Department of Transportation.

The Cabinet reserves the right to award the contract to the next lowest responsive bidder or to rebid the contract in the event that the contract is not awarded to the low bidder as the result of a failure to meet the good faith requirement.

SANCTIONS FOR FAILURE TO MEET DBE REQUIREMENTS OF THE PROJECT

Failure by the prime contractor to fulfill the DBE requirements of a project under contract or to demonstrate good faith efforts to meet the goal constitutes a breach of contract. When this occurs, the Cabinet will hold the prime contractor accountable, as would be the case with all other contract provisions. Therefore, the contractor's failure to carry out the DBE contract requirements shall constitute a breach of contract and as such the Cabinet reserves the right to exercise all administrative remedies at its disposal including, but not limited to the following:

- Disallow credit toward the DBE goal;
- Withholding progress payments;
- Withholding payment to the prime in an amount equal to the unmet portion of the contract goal; and/or
- Termination of the contract.

PROMPT PAYMENT

The prime contractor will be required to pay the DBE within seven (7) working days after he or she has received payment from the Kentucky Transportation Cabinet for work performed or materials furnished.

CONTRACTOR REPORTING

All contractors must keep detailed records and provide reports to the Cabinet on their progress in meeting the DBE requirement on any highway contract. These records may include, but shall not be limited to payroll, lease agreements, cancelled payroll checks, executed subcontracting agreements, etc. Prime contractors will be required to complete and submit a <u>signed and</u> <u>notarized</u> Affidavit of Subcontractor Payment (<u>TC 18-7</u>) and copies of checks for any monies paid to each DBE subcontractor or supplier utilized to meet a DBE goal. These documents must be completed and signed within 7 days of being paid by the Cabinet.

Payment information that needs to be reported includes date the payment is sent to the DBE, check number, Contract ID, amount of payment and the check date. Before Final Payment is made on this contract, the Prime Contractor will certify that all payments were made to the DBE subcontractor and/or DBE suppliers.

****** **IMPORTANT** ******

Please mail the original, signed and completed TC (18-7) Affidavit of Subcontractor Payment form and all copies of checks for payments listed above to the following address:

Office of Civil Rights and Small Business Development 6th Floor West 200 Mero Street Frankfort, KY 40622

The prime contractor should notify the KYTC Office of Civil Rights and Small Business Development seven (7) days prior to DBE contractors commencing work on the project. The contact in this office is Mr. Melvin Bynes. Mr. Bynes' current contact information is email address – <u>melvin.bynes2@ky.gov</u> and the telephone number is (502) 564-3601.

DEFAULT OR DECERTIFICATION OF THE DBE

If the DBE subcontractor or supplier is decertified or defaults in the performance of its work, and the overall goal cannot be credited for the uncompleted work, the prime contractor may utilize a substitute DBE or elect to fulfill the DBE goal with another DBE on a different work item. If after exerting good faith effort in accordance with the Cabinet's Good Faith Effort policies and procedures, the prime contractor is unable to replace the DBE, then the unmet portion of the goal may be waived at the discretion of the Cabinet.

PROHIBITION ON TELECOMMUNICATIONS EQUIPMENT OR SERVICES

In accordance with the FY 2019 National Defense Authorization Act (NDAA), 2 CFR 200.216, and 2 CFR 200.471, Federal agencies are prohibited, after August 13, 2020, from obligating or expending financial assistance to obtain certain telecommunications and video surveillance services and equipment from specific producers. As a result of these regulations, contractors and subcontractors are prohibited, on projects with federal funding participation, from providing telecommunication or video surveillance equipment, services, or systems produced by:

- Huawei Technologies Company or ZTE Corporation (or any subsidiary or affiliate of such entities)
- Hytera Communications Corporation, Hangzhou Hikvision Digital Technology Company, or Dahua Technology Company (or any subsidiary or affiliate of such entities)

LEGAL REQUIREMENTS AND RESPONSIBILITY TO THE PUBLIC – CARGO <u>PREFERENCE ACT (CPA).</u> (REV 12-17-15) (1-16)

SECTION 7 is expanded by the following new Article:

102.10 Cargo Preference Act – Use of United States-flag vessels.

Pursuant to Title 46CFR Part 381, the Contractor agrees

• To utilize privately owned United States-flag commercial vessels to ship at least 50 percent of the gross tonnage (computed separately for dry bulk carriers, dry cargo liners, and tankers) involved, whenever shipping any equipment, material, or commodities pursuant to this contract, to the extent such vessels are available at fair and reasonable rates for United States-flag commercial vessels.

• To furnish within 20 days following the date of loading for shipments originating within the United States or within 30 working days following the date of loading for shipments originating outside the United States, a legible copy of a rated, 'on-board' commercial ocean bill-of-lading in English for each shipment of cargo described in paragraph 1 of this section to both the Contracting Officer (through the prime contractor in the case of subcontractor bills-of-lading) and to the Division of National Cargo, Office of Market Development, Maritime Administration, Washington, DC 20590.

• To insert the substance of the provisions of this clause in all subcontracts issued pursuant to this contract.

EXPEDITE PROJECT WORK ORDER

The Contractor may request that the Department expedite the work order for this project to allow for maximization of time to complete the work. In order for the Department to accomplish this task, the Contractor may be required to "hand carry" all required project documentation to facilitate the process. Immediately UPON NOTIFICATION OF AWARD OF THE CONTRACT, deliver required project documentation to:

Division of Construction Procurement 200 Mero St. Frankfort, KY 40602

ASPHALT MIXTURE

Unless otherwise noted, the Department estimates the rate of application for all asphalt mixtures to be 110 lbs/sy per inch of depth.

DGA BASE

Unless otherwise noted, the Department estimates the rate of application for DGA Base to be 115 lbs/sy per inch of depth.

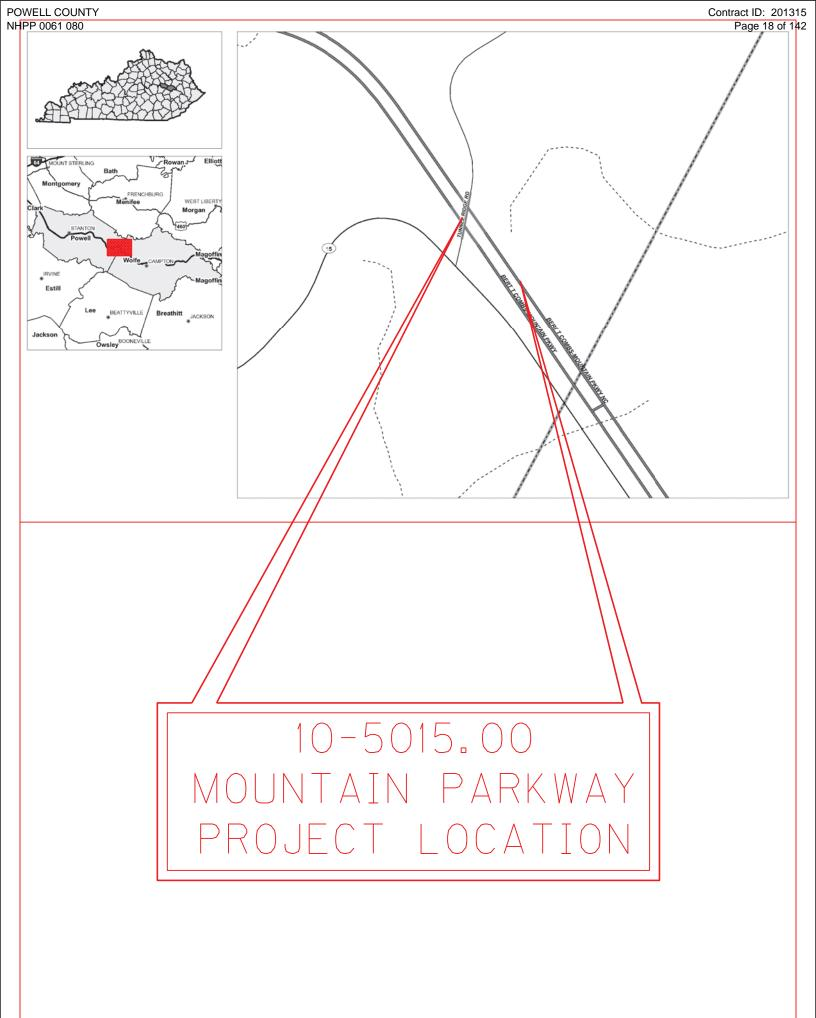
FUEL AND ASPHALT PAY ADJUSTMENT


The Department has included the Contract items Asphalt Adjustment and Fuel Adjustment for possible future payments at an established Contract unit price of \$1.00. The Department will calculate actual adjustment quantities after work is completed. If existing Contract amount is insufficient to pay all items on the contract with the adjustments, the Department will establish additional monies with a change order.

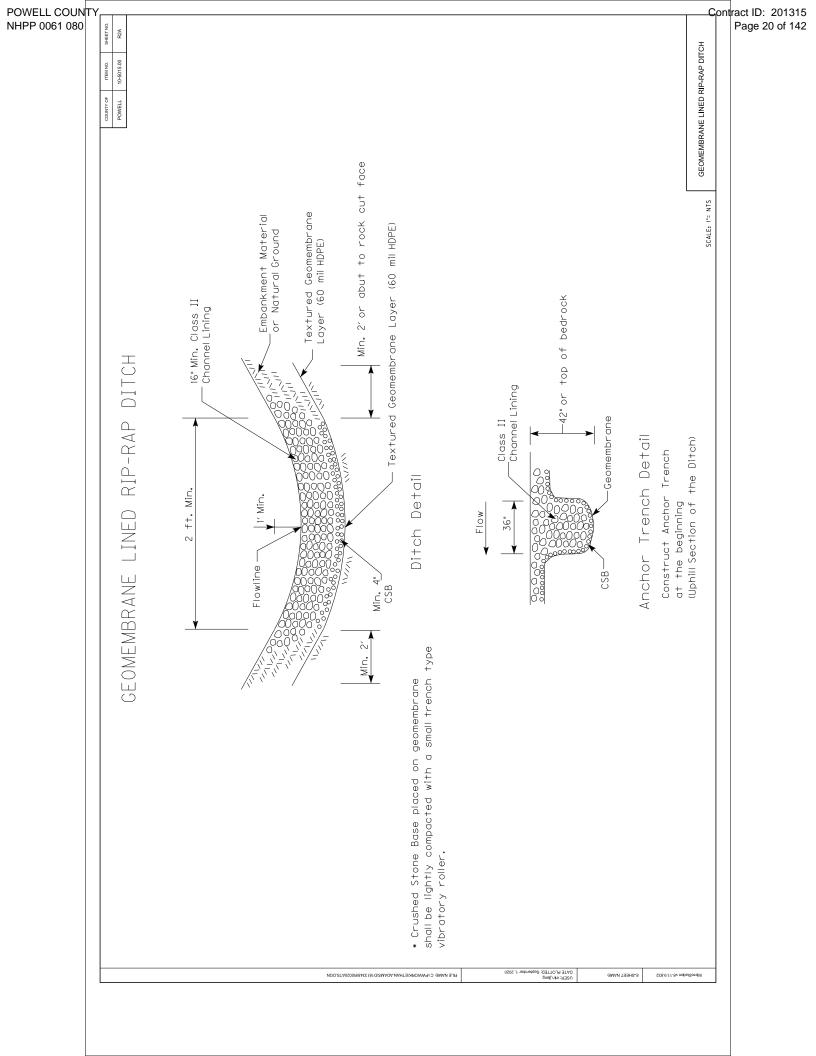
OPTION A

Be advised that the Department will accept compaction of asphalt mixtures furnished for driving lanes and ramps, at 1 inch (25mm) or greater, on this project according to OPTION A in accordance with Section 402 and Section 403 of the current Standard Specifications. The Department will require joint cores as described in Section 402.03.02 for surface mixtures only. The Department will accept compaction of all other asphalt mixtures according to OPTION B.

POWELL COUNTY BERT T. COMBS MOUNTAIN PARKWAY SLADE TO CAMPTON (M.P. 35.8 – M.P. 35.9) EMERGENCY REPAIR FOR EMBANKMENT STABILIZATION ITEM #: 10-5015.00 PROJECT #: FD52 099 9000 135 -136 NHPP 0061 (080)









"																											Γ		s					Π	Τ	Π	٦		SUMMARY	L	C
ITEM NO.	00-506-0		2																										REMARKS										DRAJNAGE SU		
COUNTY OF		II TONS	94 TONS 1 = 1482 TONS													Ŀ																					┤		PJPE DRA		
Γ		CU YD = 1061	CU YD = 73 TON/ CU YD													NSISTING OF	I, CHANNEL RIP RAP.																				┨	L	eő		
		23 AUGUSTIC 2011 0 1 2 2 2 2 2 2 2 2 2 2 2 2 2 2 2	CHANNEL LINUNG CL3: 4919.2 CU YD • 1.5 TON/ CU YD = 7394 TONS CYCLOPEAN STONE RIP RAP! 987.8 CU YD • 1.5 TON/ CU YD = 1482 TONS			JWN CALL	OWELL		I	122.2 20196.48 •••		I	1.9 4.4	٩, ٩	2.7	ANKMENT CO	=23 AGGREGATE, CHANNEL LINING CLASS II, CHANNEL Lining class III, and Cyclopean Stone Rip Rap.											31 1E	ИСНО ИСИЕ	19 19		24076EC	EACH	-	+		┨		GENERAL		
	5	7074.3 CU Y	4919.2 CU YI PRAP: 987.8		ADVISED THAT	ULATIONS SHU 1 ONLY. DIMYACE AND	NTRACTOR'S			20196.			381.9 20404.4	69	21480.7	ROCK EMB	ANNEL LINI AND CYCLOF											53 5 נורב כ		HOH 10 10 1030)	02607 2	so ro	35			┨				
	CONVERSION	LINING CL2	LINING CL3: AN STONE RJF		RACTOR IS /	INFORMATION	ASSUMPTIUNS FUR SHYDINAAUE AND SWELL FACTORS ARE THE CONTRACTOR'S RESPONSJBILITY.		EARTHWORK	(MB			MB BENCH N EXC	xc	EXC	D ITEMS FOF	GREGATE, CH CLASS III,															01432	EACH	-			1				
		CHANNEL			THE CON	ARE FOR	FACTORS RESPONS			EMB ROCK EMB			ROCK EMB BEI COMMON EXC	ROCK	TOTAL EXC	SEE BII	=23 AG LINING						F	. "				H T	albE r AEE 1//CE	i no Si		00461	LIN FT	55.2			1				
								187	ſ	$\boldsymbol{\mathbf{\gamma}}$)								щ	NO	J.		ES = 181632 F	S = 178887 L	1 C08171 = C3.			1	но[] [] [] [] [] []	ANI IH			FEET	2.0			1				
	WHERE ILY SPHAL T			HALL CONTROL			THE CONTRACTOR SHALL DELIVER EXISTING SALVAGED GUARDRALL SYSTEM MATERIALS TO THE CENTRAL USING SHOP AND RECYCLE CENTER	KFORT KY (502) 564-8	ATERIAL THE MOURS		$\begin{cases} \\ \\ \\ \\ \\ \\ \\ \\ \\ \\ \\ \\ \\ \\ \\ \\ \\ \\ \\$	CONTROL	ER KNOB NJTJAL	ANCE L TURAL SEEDING	ی الا الا			EXISTING TRAFFIC CONTROL DEVICES FOR MAINTAINING WESTBOLUND TRAFFIC SHALL BE REMOVED BY THE CONTRACTOR.	WAJNTENANC	INCLUDED 200 TONS TO BE PLACED AT LOCATION AS DIRECTED BY THE ENGINEER.	(G) TO BE USED FOR DETOUR, INCLUDING TO TONS OF "23 AGGREGATE."		WESTOURN DE TOUR KY 15: 8.60 MLES + 5280 F1/MLE + 4 STRIPES = 181632 FT	EASTBOUND DETOUR KY 11: 8.47 MULES - 5280 FT/MULE - 4 STRIPES = 178887 LF VV TR: E 74 MULES - 5260 FT/MULE - 4 STRIPES - 121627 LF	ILE • 4 > IKJF			н	ы DH E Z1C	10			LEVEL	3			1				
	NOTES: DI TO BE INSTALED AT LOCATIONS WERE EXISTING DRAWNENT MEETS WERT CONSTIDUED ROOK LABANNAUNT. O INCLUE RELOVAL OF EXISTING ASPALLT PAVENENT AND PCC PAVENENT AND PAVENENT	SEE EARTHWORK CALCULATIONS FOR CONTROLLING DUST CAUSED BY	ACRES.	MAINTAINING EROSION CONTROL AT THE BUZZER KNOB MAINTENANCE LOT SHALL BE INCIDENTAL TO THE FEROSION CONTROL		CE CE	SYSTEM MA	LVD. IN FRAM	LIVERY OF M ALPETWEEN MONDAY-FNID		ON TO BE INSTRUED AT LOCATIONS NE	OF EROSION	BLANKET TO BE INSTALLED ALONG THE EMBANKMENT SLOPE AT THE BUZZER KNOB MAINTENANCE LOT. 0.2 TON OF INITIAL	S OF MAINTEN	BE USED FOR ATION OUTSID	01.	LETION.	INTROL DEVIC UND TRAFFIC IY THE CONTR	NTAL TO THE	TO BE PLACE ENGINEER.	OUR, INCLUC		5280 FT/MJL	5280 FT/MILI	111110875				SKEW				₽	N/A							
	NSTALLED AT S. EMBANKMEN ICTED ROCK E REMOVAL OF IT AND PCC F	SEE EARTHWORK CALCULATIONS FOR CONTROLLING DUST CAUSE	APPROXIMATELY 0.7 ACRES.	king erosion Knob mainte Fintai to ti	BID ITEM. SEE CROSS-SECTIONS	ACCESS CONTROL FENCE	TRACTOR SHA D GUARDRAIL TRAL SIGN SI	WILKINSON B	HE WATER		NSAN ED AS	4085 S0 YD	ENT SLOPE ANCE LOT. C	ER. 2.1 TONS ER. 3.7 TONS NE. AND 602	SHING VEGET	KNOB MAJNTENANCE L	ROJECT COMF	S TRAFFIC CC NING MESTBOI E REMOVED B	FIC- BID ITEN	CTED BY THE	SED FOR DET REGATE.	STRIPING	.60 MILES .	A7 MILES	o' u wires .							ITEM CODE	UNIT TO BID	STA, 105+73.04							
	VENER I	EAR CON	PROX	ZZER	D ITEI	CESS	ALCON CEN	T 1224	P SCH		And a state		L ANKE I MBANKA Ajnten	RTILL	STABLI	NOB W/	FTER P	EXISTIN MAJNTAJ SHALL B	F TRAF	AS DIRE	O BE L	ETOUR	Y 15: 8	ASTBOL Y 113 B	Ë								F							L	
	O TO BE CONSTI CONSTI DAVEM	© ©	© AP	9 9		¥ ®	≐∑≑ ⊚	401	- 50		6	• =: ©	5021	223	≥۳	. ¥ .				ø	9	ē		<u> </u>					TB	HE	S			2						L	
			© AP	9 9		94 (9)	=3= 0	40		ح	Ĵ	9			₹ŭ6						8	9	*	m x z	-				13	IBH	S			٤٩ ٤							
		00	Ø	9 9		9 8	- ⊚		-	<u>ح</u>)	9			-						®	ē			-						s			5] _				
			Ø	0	0	300 @ 4(362.5	ح ۲.)	7.394©			- ~						8 2 2	0	- 5	4.310		2.1 6.025	3.7		22	1075 400		4	1482	14, 354 R3	2) ⊢ ⊢			
	210 0 []	00	Ø	9	0				(ح ۲.)	9	ΓT			- «	• •	, 			89 2 2	• •	- 5			2.1 6.025						4		_	5						
SUMMARY	210 0 []	00	Ø	9	0				(ح ۲.)	9	ΓT		- ~	- «) ©	, 			8 2 2	6	~ ~			2.1 6,025						4		_	22	ł					
	210 0 []	00		9	0	300	64 21.481	2	(10,611	9	672			LP SUM 1		, 	5		~ ~	• -		4,310			3.7		483,282		400	EACH 4		_		ł					
SUMMARY		0 0 0 0 0 0 0 0 0 0 0 0 0 0 0 0 0 0 0		9	•	300	64 21.481	2	362.5		10,611	9	672	2500		- «		180	5	6 B	~ ~	• -		4,310	0.2		3.7	400	483,282	1075	400			14, 354				EACH T			
SUMMARY	N 	0 0 0 0 0 0 0 0 0 0 0 0 0 0 0 0 0 0 0	LIN FT 100 00 00 00 00 00 00 00 00 00 00 00 00	EACH 2	EACH 4		S0 YD 64 21.481		® LIN FT 150 511 LIN FT 362.5	EACH 2	10N 10 10 10 10 10 10 10 10 10 10 10 10 10	9	672	2500				180	5	6 B	~ ~	• -		4,310	0.2		10N 3.7	LIN FT 400	LIN FT 483,282	LIN FT 1075	LIN FT 400	EACH	EACH TON	DOLLAR 14.354				EACH			
SUMMARY		SuBGRADE S0 YD 94 800 00 00 00 00 00 00 00 00 00 00 00 00	LIN FT 100 00 00 00 00 00 00 00 00 00 00 00 00	EACH 2	EACH 4		S0 YD 64 21.481		® LIN FT 150 511 LIN FT 362.5	EACH 2	10N 10 10 10 10 10 10 10 10 10 10 10 10 10	9	S0 FT 672	So YD 5500	EACH 2	D TEXTURING LP SUM 1	LIN FT 660	LIN FT 180 560 560 560 560 560 560 560 560 560 56	EACH 2	EACH 2 00	EACH 2		EACH 2	S0 YD 4,310	10N 0.2	TON So YD	10N 3.7	JNCH 09 LIN FT 400	INCH @ LIN FT 483,282	LIN FT 1075	LIN FT 400	EACH	EACH TON	DOLLAR 14.354							
SUMMARY	N 	SuBGRADE S0 YD 94 800 00 00 00 00 00 00 00 00 00 00 00 00	LIN FT 100 00 00 00 00 00 00 00 00 00 00 00 00	EACH 2	EACH 4		S0 YD 64 21.481		® LIN FT 150 511 LIN FT 362.5	EACH 2	10N 10 10 10 10 10 10 10 10 10 10 10 10 10	TON 7.334©	S0 FT 672	So YD 5500	EACH 2	D TEXTURING LP SUM 1	LIN FT 660	LIN FT 180 560 560 560 560 560 560 560 560 560 56	EACH 2	EACH 2 00	EACH 2		EACH 2	S0 YD 4,310	10N 0.2	TON So YD	10N 3.7	JNCH 09 LIN FT 400	INCH @ LIN FT 483,282	LIN FT 1075	LIN FT 400	EACH	EACH TON	DOLLAR 14.354	EACH		•				
SUMMARY	N 	SuBGRADE S0 YD 94 800 00 00 00 00 00 00 00 00 00 00 00 00	LIN FT 100 00 00 00 00 00 00 00 00 00 00 00 00	EACH 2	EACH 4		S0 YD 64 21.481		® LIN FT 150 511 LIN FT 362.5	EACH 2	10N 10 10 10 10 10 10 10 10 10 10 10 10 10	TON 7.334©	S0 FT 672	So YD 5500	EACH 2	D TEXTURING LP SUM 1	LIN FT 660	LIN FT 180 560 560 560 560 560 560 560 560 560 56	EACH 2	EACH 2 00	EACH 2		EACH 2	S0 YD 4,310	10N 0.2	TON So YD	10N 3.7	JNCH 09 LIN FT 400	INCH @ LIN FT 483,282	LIN FT 1075	LIN FT 400	EACH	EACH TON	DOLLAR 14.354	EACH		•				
SUMMARY	N 	34.65.40E 50 10 10 45.00 0	PERFORMED ENDER-AL INSTRUCTION OF CONTRACT OF C	PERFORATED PIPE HEADWALL TYPE 1-4 INCH () EACH EACH 2	•	LEWF-DWART ULLIN LIN F1 300 CLEAN TEMPORARY DITCH LIN F7 300	REMOVE PAYED DITCH S0 YD 64 REMOVE FAXED DITCH 20 YD 21.481		REMOVE & REPLACE FENCE - NOVEN WIRE TYPE 1 (B) LIN FT 150 CUARDRAIL-STEEL M BEAM-SINGLE FACE (T FT POST) LIN FT 362.5	CUARDRAIL END TREATMENT TYPE 2A EACH Z DEPUNDE CUARDRAIL END TREATMENT TYPE 2A EACH Z Z Z Z Z Z Z Z Z Z Z Z Z Z Z Z Z Z Z		CHANNEL LINUNG CLASS 11 TON TON 2394©	TEMPORARY SLOKS () 50 FT 672	FABRUC-GEOTEXTILE CLASS J () 5500	WAINTAIN AND CONTROL TRAFFIC LP SUM LP SUM 1 PORTABLE CHANGEABLE MESSAGE SIGN EACH 2	MOBILIZATION FOR ASPAULT MILLING AND TEXTURING LP SUM 1 ASPAULT MILLING AND TEXTURING TO 100 100 100 100 100 100 100 100 100 10	SHOULDER RUNBLE STRIPS - SAMED LUN FT 660	180	SILT TRAP TYPE B EACH 2	SILT TRAP TYPE C EACH 2 C EACH	CLEAN SILT TRAP TYPE B EACH 2 CLEAN SILT TRAP TYPE C FACH 2		ARROW PAKEL EACH 2 CRASH CINCHINU TYPE IX FACH 1	EROSION CONTROL BLANKET @ 20 YD 4.310	INITIAL FERTILIZER @ 10N 0.2	ALINITENANCE FERTILIZER (2) TON TON SEEDING AND PROTECTION (2) SO YD Y Y Y Y YD SO YD Y SO	ACRICULTURAL LINESTONE @ 70N 3.7	PAVEMENT STRIPTING-TEMPONART PAINT-4 INCH (B) LIN FT 400 PAVEMENT STRIPTING-TEMPONARY PAINT-6 INCH LIN FT 1075	PAVEMENT STRIPING-PERMANENT PAINT-4 INCH (D) LIN FT 483, 282	PAYKINTSTRIPTOPPERAMMEDIATION (IN FT) 1075	PARE STREPTING - THERMO STOP BAR - 24 JM (G) LIN FT 83	PAVE MARKING - THERMO CURVE ARROW (G) EACH	EACH FAVEWENT MARKENT TYPE V EACH EACH CYCLOPEAN STONE RIP RAP TON	FUEL ADJUSTIMENT ALL ADJUSTIMENT ADJUS	JULAID PAYEMENT MARKER EACH EACH			OBJECT MARKER TYPE I			

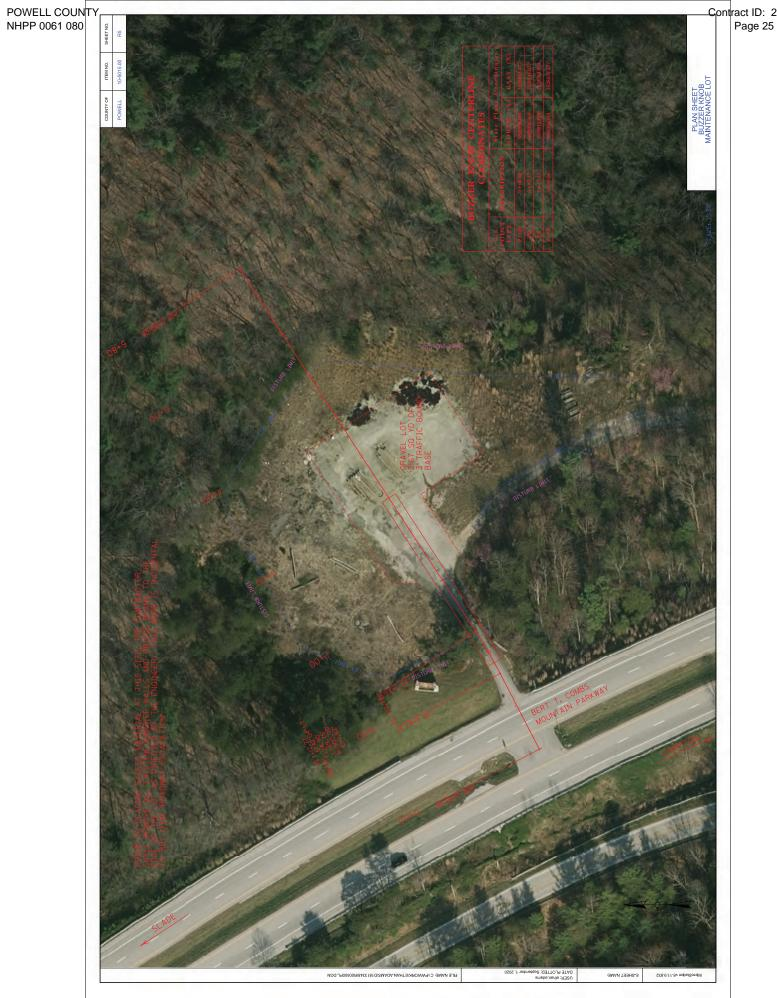
1: 9-17-20 D: 201315 21 of 142

POWELL COUN NHPP 0061 080												Cor	ntract ID: 201315 Page 22 of 142
	0. SHEET NO.												
	0F 11EM NO. L 10-5015.00											REAS AND	
	COUNTY OF POWELL			œ								PAVING AREAS AND PAVING SUMMARY	
		L BE So. YD. NOTED ER So. YD.	ER SO. YD. .R SO. YD. ER SO. YAR 'ER SO. YAÍ	(0.1 GAL) PE COURSES.									
		URES SHAL LBS. PER : H, UNLESS II5 LBS. PF EPTH.	100 LBS. Р ЕРТН 95 LBS. РЕ ЕРТН. 20 LBS. РI 2.4 LBS. F	0.84 LBS. ARE FOR 2								1/A	
		ALL ASPHALT MIXTURES SHALL BE ESTIMATED AT 110 LBS. PER SQ. YO. PER INCH OF DEPTH, UNLESS NOTED OTHERNISE. DESTIMATED AT 115 LBS. PER SQ. YO. PER INCH OF DEPTH.	ESTIMATED AT 100 LBS. PER SO. YO. PER INCH OF DEPTH FERTIMATED AT 95 LBS. PER SO. YD. PER INCH OF DEPTH. ESTIMATED AT 20 LBS. PER SO. YARD. ESTIMATED AT 2.4 LBS. PER SO. YARD.	ESTIMATED AT 0.84 LBS. (0.1 GAL) PER SOUARE YARD. SOUARE YARDS ARE FOR 2 COURSES.								SCALE: 1" = N/A	
		ALL ASP ESTIMAT PER INC 0THERWI DESTJI		 E STII SOUA SOUA 								×	
		ТОТАL РВОЈЕСТ	•305 •356 2167 786 356 899	322 879 678 870 3577		ſ	тотас тојсояч	713 325 7.9 0.9 203	371 170 56 72 1.5				
		۵ ۵											
		o											
		×											
		 >						$\left\ \left\ \right\ \right\ $					
		u											
			356 356 2167 178 178 356	356									
	AREAS			144		SUMMARY							
		 % INRIDE 2HГD DEINING ГРИЕ DEINING ГРИЕ ME2LBONND ME2LBONND 	71 106	178 394 178 390 356 1200				$- \left\ \begin{array}{c} \\ + \\ + \\ + \\ + \\ + \\ + \\ + \\ + \\ + \\ $					
	PAVING	WESTBOUND BRIVING LANE & INSIDE SHLD WESTBOUND	373 373 71 496	485 178 485 178 480 178 1477 356		PAVING							
						ш Ц	TEM	10N 10N 10N 10N	10N 10N 10N 10N				
			-22	-22 -22 664-22 676-22					22 264-22 76-22				
		M E	CRUSHED STONE BASE (* CUBIC YARD) CRUSHED STONE BASE (* CUBIC YARD) 4. RUSHED STONE BASE 3. TRAFFIC BOUND BASE ASPMLT SEAL AGOREGATE 4.00 INCH CLASS 2. ASPMLT BASE 1.000 PG64-22 7.50 INCH CLASS 3. ASPMLT BASE 1.000 PG64-22	E 1.000 PG64 E 1.000 PG76 D SURFACE P				CRUSHED STONE BASE () TRAFFLE BOLIND BASE () APPIALT SEAL AGGREGATE () () ASPHALT SEAL AGGREGATE () () CLASS 2 ASPHALT BASE LOOD FG4-22 CLASS 2 ASPHALT BASE LOOD FG4-22	1,000 PG64-2 1,000 PG76-2 SURFACE PG SURFACE PG TACK 6				
			(+ CUBIC YA SE SE CATE (7) CATE (7) ASPHALT BAS ASPHALT BAS	(SPHALT BASK (SPHALT BASK SPHALT 0.38 (SPHALT 0.38 SPHALT 0.38 OR TACK				ONE BASE (UND BASE (AL AGGREGAT AL COAT AL COAT	PHALT BASE PHALT BASE PHALT 0.38D PHALT 0.38A ATERJAL FOR				
			STONE BASE STONE BASE ED STONE BA IC BOUND BA SEAL AGGRE SEAL COAT CH CLASS 2 ,	H CLASS 2 A H CLASS 3 A H CLASS 2 A H CLASS 2 A MATERIAL F MATERIAL F				CRUSHED ST TRAFFIC BO ASPHALT SE ASPHALT SE CLASS 2 AS	CLASS 3 ASI CLASS 3 ASI CLASS 2 ASI CLASS 2 ASI CLASS 3 ASI ASPHALT M/				
			CRUSHED CRUSHE 4. CRUSHI 3. TRAFF ASPHALT 4.00 IN(7.50 IN(7.00 INC 3.50 INC 1.50 INC 1.50 INC ASPHALT			ITEM CODE	3 20 100 103 212					
				osocan dow	09/89251810/2MAQA.4	C:/PWWORK/ETHAN	FILE NAME	weddington 3: September I, 2020	.1058: brent. DATE PLOTTEC	*3MAN 133H2-	3 S58.9.11.8v noit	MicroStat	

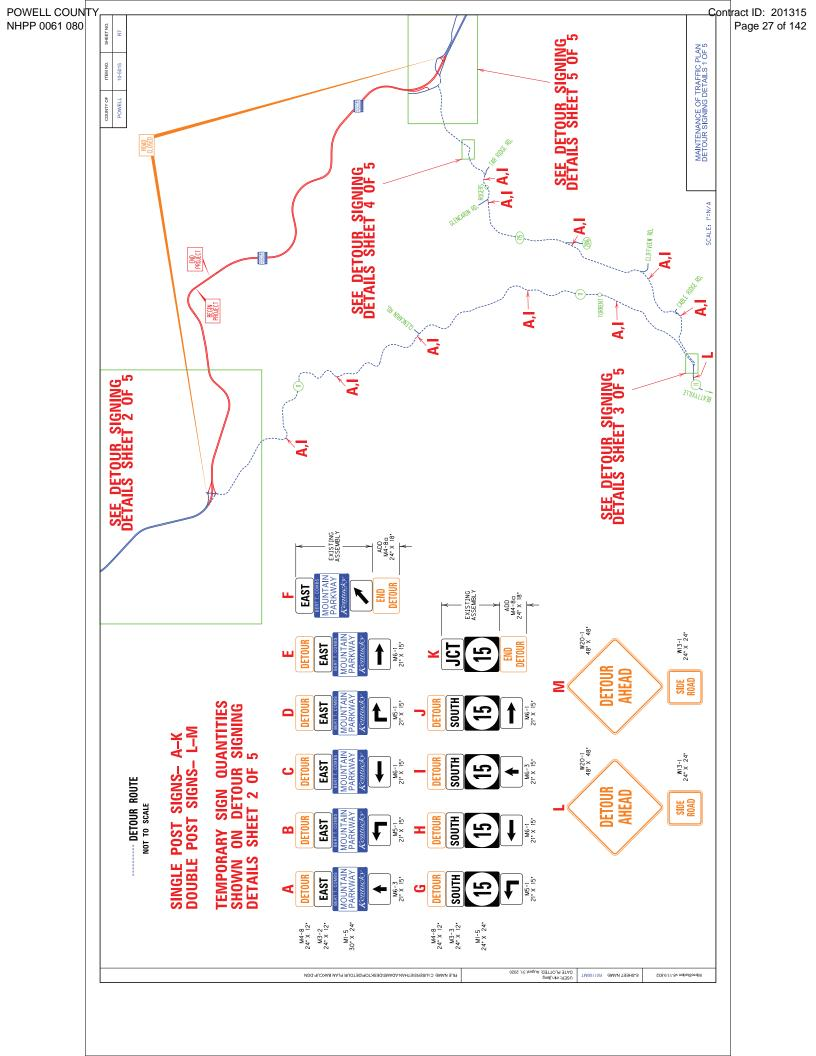


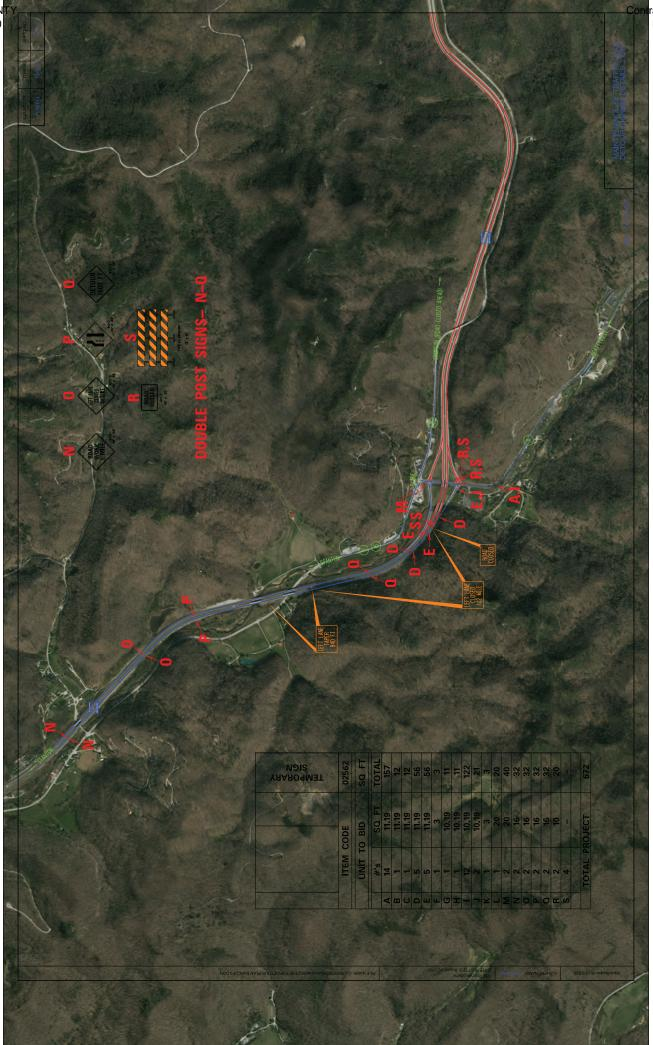
Contract ID: 201315 Page 23 of 142






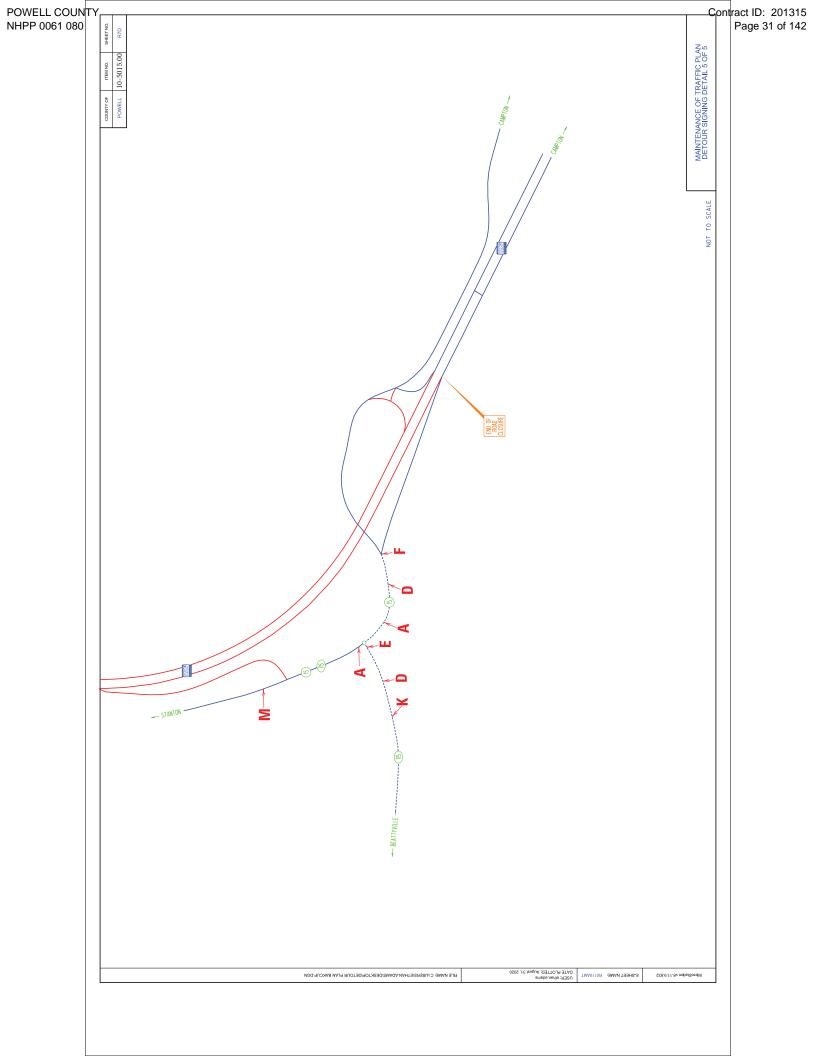
	POWELL COUNT	Y	- 12	1	 		_	_	_	_	_											_															C	ont	ract ID:	201	315
	NHPP 0061 080	EET NO.	R6 hAT					¢	3									63									50									_			Page	26 of	142
								1	J.									<u></u>									2														
		ITEM NO	10-5015.0																																	_					
			_																																		KNOB				
		COUNT	POWE																																	_	PROF				
		TAL	7																																		B				
		NUZUN	/ERITIC																																	_					
		- I	-																																						
		SCA																																			8				
															N																						ف				
																Ϊ.																									
																	\sum	<u> </u>																							
																		$\left\{ \right\}$																							
																			+																						
													h•,	97	٨	77			2:1_		` <u>`</u> >	\	2																		
												Ő	9°0	9+	ÞΙ	٩٧						(}														4+50				
																						{																			
																						ľ																			
																	200				/	/																			
																	ő			1	4																				
																				ļ																					
																					l l																0				
																	\triangleleft				1																0 + 0				
																					ļ			ð	0																
												,0	o •2	92	ιΛ	31	L L				Ì			0, V	N II																
												Σ		20+	с.	Λb		//				Ì		0.0	22																
																		\setminus	<u></u>			Ì)	Z																
1380 14 1380 14 1380 14 1380 14 1380 14 1380 14 1380 14 1380 14 1380 14 1380 14 1380 14 1380 14 1380 14 1380 14 1390 14																			\mathbf{A}			1																			
10 10 <td< td=""><td></td><td></td><td></td><td></td><td></td><td></td><td></td><td></td><td></td><td></td><td></td><td></td><td></td><td></td><td></td><td>L</td><td>4</td><td></td><td></td><td>À</td><td></td><td></td><td></td><td></td><td></td><td></td><td></td><td></td><td></td><td></td><td></td><td></td><td></td><td></td><td></td><td></td><td>50</td><td></td><td></td><td></td><td></td></td<>																L	4			À																	50				
1 1																		+		ů	×	ļ.											• `				<u> </u>				
32 32 32 32 12 12 12 12 13 12 12 12 13 12 12 12 13 12 12 12 13 12 12 12 13 12 12 12 13 12 12 12 13 12 12 12 13 12 12 12 14 14 12 12 15 12 12 12 14 12 12 12 15 12 12 12 15 12 12 12 15 12 12 12 15 12 12 12 15 12 12 12 15 12 12 12 15 12 12 12 15 12 12 12 15 12 12 12 13 12 12 12 14 12 12 12 15 12 12 12 14 12 12 12 <td></td> <td>ó</td> <td>ç÷s</td> <td>292</td> <td></td> <td></td> <td>×</td> <td>2</td> <td>Ł.</td> <td></td> <td>746 746</td> <td>)</td> <td></td> <td></td> <td></td> <td></td> <td></td> <td></td> <td></td>															ó	ç÷s	292			×	2	Ł.											746 746)							
											υ'n	-			0	z.	864	0 [ΪΛĒ			1	×.										è e E)							
13 13 13 13 13 13 14 13 13 15 13 13 15 13 13 15 13 13 15 13 13 15 13 13 15 13 13 15 13 13 15 13 13 15 13 13 15 13 13 15 13 13 15 13 13 15 13 13 15 13 13											<u>}</u> "							,	26.	۶s	z	1. Ng h	jî I	V.	50						22	Ĵ	R N N N								
13 13 13 13 13 13 14 13 13 15 13 13 15 13 13 15 13 13 15 13 13 15 13 13 15 13 13 15 13 13 15 13 13 15 13 13 15 13 13 15 13 13 15 13 13 15 13 13 15 13 13																		97.	11 111	11 12	22 222	1 111	Y	Ŕ	285 21°1	°G(77+	158	EV VP1	73												
12 12 12 12 12 12 12 12 12 12 12 12 12 12 12 12 12 12 12 12 12 12 12 12 12 12 12 12 13 12 14 10 15 12 12 12 13 12 14 10 15 12 15 12 15 12 15 12																		26	•93 •83	, +0	0	1		AQ S							S d i	0									
) S (5°7)0°	15P 00	 + 0	113	1	1						-						+				
																												3.5	55.5												
																												Ŧ	Ele												
Mithod Mithod<		TUN						000	2									265									250														
		Ø					1		· I		1	<u> </u>	L	ю	0.9900	900H/8-	PEE1810		анталя	iowwa	WIE: CVI	LICE N			0	802 'L 18			SER: eu	a n		:3MAN	T33H8-3	3	S£8.9.	t t.8v no	kitet2onojM	1			











SHEET NO.	88																		1230	1220		1210		1210						
ITEM NO.	10-5015.00																				1							80		
+	10-50																				l l							106+80		
COUNTY OF	POWELL																				Ì								SCALE: 1'=1	
°	<u> </u>			T																								06+60		
																					4							0		
																					REALT CENTERLIN							Q		
																					AY CF							106+40		
	-																				pARKM									
																					N ONC NOUNTAIN PA				N					
																					1011	ND MON		Ļ.	2					
		EIGHT XIMUM	AIVI IH	FEET		¢	o N															ALU		4 CON	UTLET					
		Hd		LEVEL			Σ																	+73.0	BOX 0					
	-			+ +		•															1210,56			TA 10	SLOPED BOX OUTLET					
		ICHOR NCRETE PIPE		EACH		•															I.E. I		,							
		r Pipe SL. II Textile Abric	CEO CEO	SQ. YD.		Ę	f S									t i	0' <u>62</u> - 19 0	+ <u>90</u>	.4089 .418	*		4	уĨ		XTILE	PIPE TRENCH				
ç		PED BOX	1 10	EACH											11 _1	10 1						Ĩ	0 4.46%		GEOTE] J J J J				
5		NED BOX	1015																	LKLINE			PIPE		FABRIC	AROUN	.			ŀ
	v																			12. I.I.L. (LAN LAU	. 14		CUNLERT		STALE	CLASS II AROUND F	2			F
	OUEEI																			2 2 2 2 2	Ś		N.		Ż	d,	5			ľ
																				ONG EX.			FT - 15			HOR.				
																				ALO			N	;	BIPE	T PIPE CONCRETE ANCHOR				ĺ
2				+																¥	+		<u>+ tot</u> 66, 14	2111	JL VERT	DNCRET				ł
																						1		V. 1208.09	EX. CL	PE CO				
																							間日	ELEV.	CT 10	RUC F				ł
																						Ì			CONNE	CONSTRUCT				
				+		¢	N																							ļ
			15"			Ĺ	ŝ																	1111						f
				ш																				1111						ŀ
				ш																										F
		ш		<u> </u>																										
		PIPE																												ł
		ERT		œ																				E.	5					ſ
		CULVERT		٩																					202,837					ŀ
		ပ		ш																					ELEV = 12					ŀ
				z																			1		E					ŀ
																								ļ	EX. OUT					f
				-																					۵ ا					ļ
																			1230	1220		1210		1210						
_																			12	1	1	12								

POWELL COUN NHPP 0061 080 ontract ID: 201315

Page 32 of 142

	POWELL COUNT	Υ_					 	 • • • • • • •	 ·····	•••••						······					•••••							····		Con	ract ID: 201315
	NHPP 0061 080		×													280	U U C		240	520	000		d	160	<.		120	-			Page 33 of 142
			-	8		2.0		00000											/		0000		1100				1100	300		2+00	
		ITEM NO	10-5015-0	1	1000													/	/									280		TA.10	
				_H ⊼>	BEN									- C - 2 - 2 - 3 - C - 2 - 3 - C - 2 - 3 - C - 2 - 3 				1	C D D D C D D C D D		10000		11100				11000	<u>60</u>		TO S	
		COLINT	POWE	ROCK	EXL.	0.0		00000						- (- 1 - 1 - (- 1 - 1				Ę.			1000									00+	
		100		W	У.Г.	0.0												11111	111				11133							105	
		-0.0			0.000														1									220		STA	
		100		de la compañía de la	1000																							8			
				STONE	RIPRAP	0.0																							141	110-0000 110-0000 110-00000	
																	1111	/										0.0.0.0	API70N		
				2																								160			
				1	111																							0			
				#23 CT015		0.0											1 1 1 1 1												V UV	5	
																		ς										100			
																	1 1 1 1 1 1	X	>	×****								80			
																				<u></u> ,	Ì							0			
																												40			
																												20			
																												0	00+		
																													0		
																												07-			
																												90			
																			004	1-5-								0			
							1000																					α.			
														- C - C - C - C - C - C - C - C - C - C						N.								001-			
																				N.								-120			
																				N											
1 1 <td></td> <td>- 2-2- - 2-2-2- - 2-2-2-</td> <td></td> <td>1130 0011 3080</td> <td></td> <td></td> <td></td> <td></td> <td></td> <td></td> <td></td> <td>- h</td> <td></td> <td></td> <td></td>		- 2-2- - 2-2-2- - 2-2-2-																		1130 0011 3080								- h			
		- L.L.																			1	X,						99			
1 1 <td></td> <td>- D (D - D (D - D (D</td> <td></td> <td>È,</td> <td></td> <td></td> <td></td> <td></td> <td></td> <td>-180</td> <td></td> <td></td> <td></td>		- D (D - D (D - D (D																				È,						-180			
Image: State of the state o		- D-D - D-D - D-D - D-D																Q Q Q	0.00	0.00 0.00 0.00 0.00	0.00		$\langle \rangle$					00			
																								X X							
																			G 2	CL 3 oRap nf vation retion Bench				N.							
																		2 2 2 2	on. Lin.	an, L.M. Ponkmer Donkmer D. Exco ok Exco	m				,			-240			
																		Î	ΝŠ	<u>ଟେର୍ଟ୍ଟେଟ୍ଟ୍</u> ଟ୍ରି	ŝ				N.			09			
DARE ROTTES Segmentar 1, 2000 DARE ROTTES Segmentar 1, 2000 1																															
																									5. 66 V						
																80	ç		40	20	с¢		8	õ	ç		õ	-300			
MitroStanipor v6:11:34525 E-SHEET MAVIE: DCEEC 40mm.rabimma DFIE PLOTIED: Solvamber 1, 2020 E-SHEET MAVIE: DCIEC: Solvamber 1, 2020 FLE MAVIE: C:PPWNORKETHAN ADA/ISD 18:3246XX00100X5.DGN							1000									9	ç		ŝ		Š						-				
		┝					 	 	 		NDGN	SX00100X\8	p181334	VSMAQ.	а.иднта/уж	owwe):	: IMAN 3	пы		050 J, 2020	dmeiqe2	nebe nerde 39 10 PLOTTED:	.Va	:	3MAN T3	19HS-9	5	3.6.11.8	3v noiteté	BonaiM	

Sheet More and Sheet Mo	POWELL 10-5015.00	CHAM. CHAM. CYCLOP. LINING LINING STONE EMB. COM. ROCK EMB. CL2 CL3 RIPRAP EMB. EXC. EXC. BENCH		40 41 344 44 40												1280		1260			/		1220		1200		1180		1160		1140		020	280 300		STA. 105+10	
-		CHAN. CYCLOP. EMB. COM. ROCK EMB. LINING LINING STONE EMB. EXC. EXC. BENCH		410 41 344 60 60																i i														280		A.10	
-		CHAN, CHAN, CYCLOP, COM, ROCK LINING STONE EMB, ECC, EXC. CL3 RIPRAP		0.0 0.1 54.4 0.0											C+1+3+3++																						
	POWEL	CHAN, CHAN, CYCLOP, COM, LINING, STONE, EMB, COM, CL3 CL3 RIPRAP		60 61 244													C+ C+ I + 3 + C+ C+ I + 3 + C+ C+ I + 3 + C+ C+ I + 3 +		ļ														1000	260		T0 S1	
		CHAN, CHAN, CYCLOP, COM, LINING, STONE, EMB, COM, CL3 CL3 RIPRAP		60 61 244							1000						t.t.t.t.t.		í.															0.0101031			
		CHAN. CHAN. CYCLOP. LINING LINING STONE EMB. CL2 CL3 RIPRAP		6.0 6.1						10000	13333	1-000							ľ X	~ 7														240		105+	
		CHAN. CHAN. CYCLOP. LINING LINING STONE CL2 CL3 RIPRAP		6.0																Î														220		STA.105+10	
		CHAN. CHAN. LINING LINING CL2 CL3		6.0		388 F					1000																										
		CHAN. CHAN. LINING LINING CL2 CL3			0.6-6-6-8-						.1.0.0.0									1														200			
		CHAN. LINING CL2																	ļ	2														180		HORIZONI AL	
				<i>a.u</i>														f																	1000	VERT	
				6.0																														160			
		빅	10000000	1.1.1.1.1																														140		ALL: F	
	100000	#23 STONE	;	27.2														1																120		27.	
																			\ \ \																		
10.0151																			7 7 7															100			
										10000							0000		Ì	\											0.0.0-1-			80			
									1110								00000				t	` ` `	1	X						1100			10101				
									11110								00000		0.0.0.0				0	1-	÷					11110	0.0.0-1-			60			
0.01																			0.0111				NITSIX							3.3.5				40			
																							MATCH EXISTING											20			
																																		0.000	n		
																								1										0	105+10		e
0.01																							9											-20			
																							WATCH EXISTING											÷ Ot			
																							MATCH											-40			
																								1										-60		C C C 1 - 2	000
																						, ,	7	/													11000
																						Ĺ												08-			
									1110						0.0.0.0		0000		-C-L-L															001-			
															0-1-1-1- 0-1-1-1 0-1-1-1				- C (D (D ()				1											-120			
							(- (- 1 - 1 - 1 - 1 - 1 - 1 - 1 - 1 - 1	0000	-11100			C 2 - 2 - 2 - 2		0.0.0.0	 C+ C+ C+ C+ 1+++		00000		- C+ D+ D+ D+		1111			`\	X X						C+ C+ C+ I+ C+ C+ C+ I+			1111			
0.00																	0000								Ż								1	-140			
0.00																	0000									`\	N							-160			
																											Ň	ţ									
		11100000000																		0	99	90	>99	200	>			1						-180			
																				0.0	0.0	0.0	00.00	500	5			1111	X.					-200			
																							e 5	. 5)					-220			
																				ø	2 27 2	RipRop	<u>avatio</u>	D. Benc						/				1.1.1.1.1.1.1			
																				23 Stor	han. Li	yelon. Tibarka	Com. Excountion Brok Excoverion	COCK FM	2					1	<u>γ</u>			-240			
																					6.G	0.0	<u>;</u> () ()	e ne x	a						j j			-260			
																															1			280			
									11100							80		0		OV.			020		200		C B B B		60		40	ţ	20	~ 300			
								0000		1000					0.0.0.1	12:	0000	1260			\$		2		X		4		4		2		¢				

POW NHP D: 201315 e 34 of 142

POWELL COUN		1	Harris	******			 	 10000 [1]	 100001000		10000400		10000					वकाक			10000111000	L. L. L.			13334444		. (Con	tract ID: 201315
NHPP 0061 080		X3											1280		1260		1240	0001		1200	081	1160	<u> </u>) T	020	,			Page 35 of 142
	_		CSB		19.0												/										STA.105+20		
	CIEM NO.	10-5015.00	-		0.0	- C+ D+ D+ D+ O+										/									082		TA.1C		
	a construction of the second s	-	N N N N N N N N N N N N N N N N N N N		<u>e</u> t											1									C	2	TO S		
	-	POWELL	ROCK EXC.		00											İ									11100-00				
			EXC.	0000	190.9											``\`	2								C4C		STA.105+20		
					6.3											1									200)].	STA		
			EMB.													ļ									COX	2			
			CYCLOP. STONE RIPRAP		0.0											1											T&L		
			CHAN.		0.0										7	/									Car)	HORIZONTAL VERTICAL		
					Ø										1										0gI	1			
			CHAN LINING		a.o																				C N) .	CALE: P.		
			#23 STONE		145.2										1												SCA		
															1										CCI				
																/ /									C))			
																1	X.								C))			
																61.0	ızı	**~	\geq	-					C)			
																	₫±Ĝ	CRADE POINT	-										
																\$*24	-66 466	54	12%						40	>			
																2°24	15, 15, 8,3,		-4% -27.						C	5			
																-15151	N		1 (2. to 12.4						C.	105+20		D -	
																	7.8		42.12,112.1										
																78.51 78.51	N N IZI		-2%						C Y	,			
																28 6	5 12, 5		42 22						ç).			
																	÷	POINT							ç	<u>,</u>			
																		,								1.444			
																		ĺ							C c	1			
																		<u> </u>	N						OC11))			
																									92)			
																				\geq	λ				G	1 1 1 1 1			
																					X								
																									C C C)			
																									C X	3			
																						, I			ç)			
																	90 20	882	0.00	3					î				
																	<u> </u>	10 10 10	002	6)		022-	212223			
																	°v *i		100				j j		040 C	5			
																	голе tin. Ct tin. Ct	RipPo	Rock Exception Rock Emb. Bench Nca						Ç)			
																	000. Chan.	Embor	Rock Rock					ļ	1	1			
																									280) 4			
													0		d		40	c		0	C 88	60	ç		20				
													1280		1260		524	1 2		1200	ac 	u F	*	য	<u> </u>				
							 	 	 NDGISXI	0100X\P	7661810/SMA	GA.NAH I	MOKE	ME: C:PM	AN 3JI			50	02 , f hedmei	ITED: Sep	OJ9 3TAD		3MAN T	33HS-3	258.9	11.8v no	ist2onaiM	-	
	L															-				smebe.n	USER: ethi		26940413		0000	.,			
																													1


Ň									1110000								2	Q	C		Q	0.010	g	C	G		a	¢			
SHEET NO.	×																	1260	1240		1220		1200	1180	116(1140)či	300		0
		CSB	0000	4	2				111110000												0.0000	0.01				00000000					STA.105+30
ITEM NO.	10-5015.00		000	5																									280		A.10
		ROCK EMB.	000	17.0	\$				11120000		1.000					C C C C		1				0.0.0		0000 1110			1.1 - 0.0 (0		
COUNTY OF	POWELL																												260		TO
8		ROCK EXC.	000	00	\$													í													STA.105+30
		COM.	0000	8 0							1.000											0.010 -1 0.010 -1 0.010 -1							240	0000	105
		80		to.															Î										220		< L
		EMB.		1 4															l												Ŭ
0.01			000	1.1.1				0000			1.000											000				000-44			200		
		CYCLOP. STONE RIPRAP		9.0	s S														1												Å.
																		/	2										180		HORIZONTAL VERTICAL
		CHAN. LINING		6 %	5													1											160		VER
		CHAN. LINING	-0.00	2 801	2													1													
			1111	6	8													İ.											14.0		CALE: F
		=23 STONE		2. dU2														1													SCAL
		- 5 - 5		~~~~~~~~~~~~~~~~~~~~~~~~~~~~~~~~~~~~~~~	1													1 1											120		
																		<u> </u>													
				5 10 11 5 10 11														X											100		
0.01				0-11-1				1122			(+ -1-1-1) (+ -1-1-1-1)				- C - C - C - C - C - C - C - C - C - C			00000000	λ,	1100									0000	-1-1-0-0	
																			\sim	/									80		
																		×	1510.4		`	7							60		
																				1100	POINT	÷							6		
																				412224	Log Log	/-2% -4%	2						40		
				5 (1) (10000000	1.0000	11.1.0		1.1.0.0.0	1 1 1 1			-1-1-1-1		000-11-1-	0.001	8	1515° 1515°	2	\langle	1. / 2:		11000							
																				4-3-		z -2							20		
																		~	1512.	7.4	0.0-1-10	2.7 -4								30	
				0.000															0.0361	ų,		21.121.012.1							0	105+30	
				-1-0-0																i. N	\$510 S	1.7.1	4						-20		C - C - C - C - C - C - C - C - C - C -
																		7	1513" 1513"	3		-2%									
				0.0														71	1,7151	ţŞ	4	-21/	1						-40		
																				0	LNIO4	1 p - 4/2	1								- D+ D+ D+ - D+ D+ D+ - D+ D+ D+ - D+ D+ D+
																		£	12101			-							09-		
				0.0																1100	0.000	1									
																						$\frac{1}{\zeta}$							-80		
																						/							001-		
				0.000				10.0												1120									911		
								100															Ň	2					120		
											111												113 8884						Ŧ		
																								1					-140		
0.01																				1113									0000		
																									Ϋ́,				-160		
																									Ň				-180		
																										۱.					
C+ E+ I+																										, ,			-200		
		111000000																	16.08	000	9	88	8			<u> </u>			10000		0.0110
																			808	500	30, 10 737, 01	66	S.			/ /			-220		
				0.00																							/		1111		
																			2	1.3	+	ration Bench					N.		-240		
																			tone	L'In.	vem*	Exco.					Ĵ,	11111	09		
				-															*23 SI	Chan.	Enbarkment Com. Excovation	Rock	8				ļ	1.111	2		0.0.1.1
																												į	-280		
				5																								<u>\</u>	* * * * *		
														Í				260	40	1122	0%		g	C 80	60		64 0	Š	~300		
																9	1	35	124		2		1200	. oc	10		4	Ř			
<u>99</u>	:19999	<u>renski</u>	er444	epidi			19999	::::֠		 <u></u>	elééé	-1::::	reef				1		1					1	1				1		
-													100X/8468								5050	, h nedm	ILLED: Seble	DATE PLC USER: eth		:3MAN				8v noite	

POWE NHPP

POWELL COUN	TΥ _Γ		145	value	14 444	1	1	5555	· ALLER A	113334		 salata.	1.555				Lass				1.5463		valaaa		· 614633	U. j.j.j.		tagga			0.555	1.1.1.1.1	14.6.6		Con	tract ID: 201315
NHPP 0061 080		SHEET NO.	X5															1280		1260		1240		1220	QUC	2	080	160		0	020	_				Page 37 of 142
				CSB		20.1																/										300		5+40		
		ITEM NO.	10-5015.00				-010-0-0-0														1	/										280		STA.105+40		
	-		1	ROCK EMB.	0000	98.1															į											260		T0 S ⁻		
		COUNTY OF	POWELL	ROCK EXC.		0.0														66.44	[
				COM. EXC.	4440	179571														111	N,											240	0000 0000 0000	STA.105+40		
					1110																Ň	Ì										220		STA		
				EMB.	4444	13.3	-0011-00																									200			2.2.	
				CYCLOP. STONE RIPRAP		182.3																												¥	000	
				CHAN.		60.2														/	/											081		HORIZONIAL VERTICAL		
																																160		12		
	1			CHAN.	1111	544,8																										0 7 0		CALL: P	0.0 0.0 0.0 0.0	
				#23 STONE	10000	457.0														1														SCA		
																				ł												120			000 000 000	
	1111																				\ \ \											100			10000	
																					X											80				
	100													- C- C- I-3 - - C- C- I-3 - - C- C- I-3 - - I-3 -							69*0	121	\									09				
																						44	CADE DINT _{INF}	e											10000	
	100																				2° ¢i	12- 5-5		122 - 42			1000-001					40				
														C C C 1 3 3							3* 41	12, 12, 6, 3,		x -2%								50				
											. (. (5Þ.E	- 20		0 2:5 -4								0	105+40		0-	
																						3- 7.5		2 124 F 124 h									501		61111-000 000	
																					18,51			- 2% - 4								-20				
																					18 21	KE -SE	DINT	-4% -2%		8						-40			44	
																						3. 10	80 84									-90			00	
	100000																							0.00								-80			00	
																								1.00)/Á						001-				
	1.1.1.1																										W.	<u>د</u>				-150			0.000	
																											Å	Į.				40				
																								444 444 444				1.000				- <u>+</u>			000	
	1000																												N.			91-				
																													/ /			-180			000 000 110	
																													N.			-200				
																						69 38 24	20	93 90	30				ļ			1.1.1.1				
																						1062. 694. 141	0 4	70 0	256.98				1	X		-220			0000	
																						¢v *	Yes	tion	0 00					j, j,		-240				
																						1006 Lin. Cl. 2 rin. ci. 1	- RipRo	Excorol	FmD. Be							-260			10000	
		T	Ī												Ī							*23 St Chon.	Cyclor Embor	Rock	ROCK CSB						1				111 112 112 112 112 112 112 112 112 112	
																															1.1					
	1000																	Q		g		g		o	c		80	60		40	0	-300				
																		1280		1260		1240		0	UUC1	1	<u>.</u>			4	¢.				22 22 22 22 22	
													NĐ	3.8X0010	348/X0	E181Q/SMAC	а.иднта	ммовк	MME: C:/P	н ЭПЫ			(۰ ۱' 2020	şebrember	mebe.ne 2 :03110	99:532U DATE PLC		: AMAN 1	133HS-3	5	SE8.0.11.	8v notre	12onaiM	-	
																															1					

POWELL COUN	TY_							 	 	 																							Cont	ract ID: 201315
NHPP 0061 080		SHEET NO.	9X											a		1260		1240		1220	c c		1180		1160	1140		0	100					Page 38 of 142
	-	_		CSB	0.00	23.7												1					-			0.011				300		STA.105+50		
		ITEM NO.	10-5015.00			D -0-0-0-0 1 -1 -1 -1 -1	-0.01-0-0										,	/												280		A. 105		
			1	ROCK EMB.	0000	102.5					1.0000						ļ													260		TO ST		
		COUNTY OF	POWELL	ROCK EXC.	444	00																		0-1-1-1-0 0-1-1-1-0		0.000								
	100				440																									240		STA.105+50		
		1.1.1.1		COM.		3122.4											1	1												220		STA.1		
	100	1.		EMB.		6.5																												
				CYCLOP. STONE RIPRAP		360.1																								200				
																														180	14 1 102	HORIZONIAL VERTICAL		
				CHAN. LINING		1304.5		200.0000								7	/													160	1001	VERT	10000	
				CHAN. LINING CL2	00000	907.9																										e.e		
					000000																									071		CALL: P	000	
	1000			*23 STONE		551.8										Ì														120		<i>n</i>		
																	/ /																	
	1.000																X													1001				
	1000							11100										X,												80				
																	.35	151	1											60				
	1000																	ũ	Point C	× *		N												
	1000																Þ8.(isi S	ř	127										40				
	1000																· · · • 8*1	isi ș	n N											20				
								20.000									S8.	6 7 151	¢ r	12:1 (2:1	1		.							(605+50			
	1000																	ò	0 0 0	12:1 I2:14				à,	s.						60 0	0		
																	4276	4 5 131	9. Y	-2% 4%				XQ4						-30			1111	
	1000																86.79	151 Š		1:2					, ,					-40				
																		iç. ir		a ₩														
																		2	\$					8						09-				
																										2				-80				
																														001-				
																										142				50				
																								×8		288				21-				
	1000																										27 1136			-140				
																				00 110				00000						-160				
		1.1.2.																							R									
																									3.1	2000 1000 1000				-180			1.1.1.1	
																										Ŕ	X \ \			-200			0.000	
																			1 1 1	2247.27 2247.27 3105.37	94.59 10.79	0.00	10.09			i i i				- 220				
	1000																		N.	€ 83 ⁶⁸	6	1	1				///						1000	
	1 to the second s																			7.2	9	otion	denco denco							-240			5	
																				2 1010	on Riph	Excore								-260				
																			A Ca	Chon. Chan.	Embo	Rock	8				, J	1333						
																												۱Į		-280				
														G		1260		240		520		002	Q		Cg	40		Q Q	0	~300			1111	
														a a		ž		Š		4		N	00		9	4	3		CH:					
											N°	DO.SX001)0X/8+r	E1810/SMAD	.NAHTau	ммовк	WF: C/b/	יורב אי			a	91 J. 2020	dmeiqe2 ;	OTTED	DATE PLO		: 3MAN T	.33HS-3	,	268.6.11.6	3v notiter	12013jM	-	
								 			140	_ 31000				_0.00							SWE	sbe.neri	USER: e0		711414		<u> </u>		1-1			

POWELL COUN	TY_												 																					(Cont	tract ID: 201315
NHPP 0061 080		SHEET NO.	×													C		1260		1240		0	QCG	00	180		1160	140		0	ę					Page 39 of 142
	-	_	-		000	2									(+ (+ (+))) (+ (+ (+)))		.	15		1			1		Ţ			0000		-	00fi	300		+60		
		ITEM NO.		CSB	*****	23.7														/												280		STA.105+60		
			-1	ROCK EMB.	000	97.B									C + C + C + 2 + 1 C + C + C + 2 + 1 C + C + C + 2 + 1 C + C + C + 2 + 1				ļ	C C C C C		1														
		COUNTY OF	: H-	ROCK EXC.		0.0				5 I I I I I I I I I I I I I I I I I I I									ĺ					0000				0 0 0 0 0 0 0 0 0 0 0 0 0 0 0 0 0 0 0				260	0000	0 T 0		
	1000				111								1.0000						1 1 N									0.04010				240		9+90		
	1111		0000 1111 0000 0000	COM.		3220.5													X	1												220		STA.105+60		
	1000		000	EMB.		5.2																												S		
			0000				-001000																					0000				200			5	
	10000			CYCLOP. STONE RIPRAP		31.6																										180		AL AL		
	1000			CHAN. LINING		1326.5												,	,/															HORIZONT AL		
				CHAN. CI 2 CI 2		975.8												1														160			-	
			***		11111100													ļ														0 z l		ALE: 1		
				#23 STONE		581.5												1	, i i i													120		20		
		Ī					H												7							T										
	111																		N	s.												100				
	100000																															08				
	The second second																				~	Ļ,														
	10111																	7 9	'1121 6		망보	ŝ.	K	00000								09				
	100																	68	,UL .CI	111		22, 47,	l	.								40				
	10000																	58	2 ISI4'			12. 1			à							20				
																			5, 3, E			21121-4				λ.						12222	0 C			
	1.000																	56				4 129 1 0 12:1 10										0	105+60	e	•	
	1111111111111																		2 X 10			22. 42.6										-20		0.0100000000000000000000000000000000000		
	1000																	62 52	1514° 1514°	00000	/	-2%										-40			2 2	
																			α , 10/,		POINT	47.														
	ALC: NOT THE REAL PROPERTY OF																		ŝ						AIAID-	$\sim \omega$	$\sim \sim $	22221				-60			0	
																																08-				
																							N													
	10000102																											142				001-				
	1000																							10000	- \$			80				-150				
																										X		38	D			-140				
																								10000			- 188		6H FCZ			0.0000				
	10000																										×		0.990 1129			-160				
									1110-00																			10				-180				
	10,000,000																											į				-200				
	1111																				82	8 0 00	25	83 00 56	25							1.1.1.1			1000	
	1111 1111 1111 1111 1111 1111 1111 1111 1111																				1574.	2655. 3979.	980 72	9140 83 0.00 287.55	Ş							-220			0	
																						· (, • · ·		ion ich					XI N			-240				
	11111 11111																				9uu	11 CT	RipRop ment	Excorotion Excorption Emb. Rench								60			0	
	100000																				23 546	Chan. L	Cycler, Emberrk	Pock E Rock E	288							2				
	and the second																						Ĩ	0000						Ì		-280				
	20000																															-300				
																Coc		1260		1240		520	0001		180		160	140	3	C N	001					
			999 (j)	1447	94 4 444		499313	F			<u>†</u> ÷÷≣≣	1999 (<mark>1</mark> 9	 -1993		E		14435		eeee [13	eeffil				44331						-4-77	4000	Heese and a		<u>et († 173</u>	*	
													 NE	DO.SX00h	348/X0C	E1810/SMAQ	(NAHTE)	ммовк	WE: C:/b/	נורפ אי			50	ber 1, 202	smeb meiqe2 :0	ie.nertie 97701	9 :RƏSU IQ ƏTAQ		: ЭМАИ T	.33HS-3		SE8.0.11.	8v noite	MicroSt		



NHPP 0061 080

Contract ID: 201315

POWELL COUNT	Y_																															Cont	ract ID: 2013	15
NHPP 0061 080	. CHEFT NO				1260		240	0000	2	1200	C C C		1160		1140	Ucii	\$			260	240	520	C C C	2	180	1160	Ç Ş	a .	1120				Page 41 of 1	
	⊢	_	CSB		A 5 15		<u> </u>	2	2		95.000				1		300		20,0	<u> </u>	1 1 1 1 1			N		1	4			200	06+3			
	CLEM NO	10-5015.00					1										280	*******			/	(580	STA.105+90			
		_	ROCK EMB.	BENCI	00		/									+ (+ 1 + 3 + 3 + (+ 1 + 3 + 3) + (+ 1 + 3 + 3) + (+ 1 + 3 + 3) + (+ 1 + 3 + 3)	260		00				D 0.000							260	TO ST			
	COLINEY OF	POWELL	ROCK F XC.		18.6	ļ	t												19.6		/								1-1-0-0-0-0-0-0-0-0-0-0-0-0-0-0-0-0-0-0					
				0.000	1795.8												240		2151.6	ļ										240	STA.105+80			
			COM.			- 2- 2- 2- 2	S, I										220				$\left\{ \right\}$									220	STA.			
			EMB.		<i>6.6</i>												200		9'9		í Į									500				
			CYCLOP.	РКАР	00														00															
					0.191												180		512.4		ļ									08	HORIZONTAL VERTICAL			
			CHAN.		11111	· · · ·	/										160			/	/									160	0H VE			
			CHAN.	n L	4 X 56												140		946.1											0	0-0 5-5-			
			#23 STONF		613.6		X												599.4												SCALE			
			N N		1												120			,										021				
																	001													001				
																	08																	
							1	/									õ													08				
					91	1212.0		WIF-		-							09			95.515	L	- 	K							9				
	1222						è	POIN	2 - 47.								40				<u>ò</u>	CEADE POINT		5						0 0				
					29	0121	12' 12'		21. 1/2			8					0		0.0.0.0.0	512°15 512°15	 ≧	<u>zr / 2</u>			9									
							is is		10 - 4X								0 2	o			2 2	ZH- V								0 2 0				
					9	6.IISI	5		· 6:1 4								-0	06+30		20,115	ŭ.	* 2								0		0		
							ia.		2.42								50				<i>.</i> 89	X 42	÷.							02 2				
					6	76121	12. 12.	/	- 5.2-								40			512*20 512*20	in in ite	2- 75										000		
								6RADE POINT	47.				Ì				4				è 2	CRADE POINT								70				
							4 10 10						IC CLASS I				09-				ùn võ		,		8973	Had-B	ž			9				
									1				F ABRIG FMB4N				08-										สมการ			08-				
													REXTILE RANILAE MBANKME													ACON ILLONG ILLAR	NY WC V							
											1.6		ALL GEO				-100		0.0.0.0							N CRAN				0				
												×.	AND-EXP	h			-120								Ŕ	LEV 16 LEV 16 BETWE				8 7				
													Ì	Ň			-140		0-0-0-0-00							Maa i	\$ \ }			4 0				
													2-2-2-1-2-1		X												, Ì,							
														X			-160)/	/		9				
															J.	Ì	-180													-180				
																ų.	-200											/, /,	1	-200				
							22	2.54	18.02	101.86 0.00 52.21) }	-220				3.40	92 2 58 98 7 2 8 98	5,62						12:00	- 220				
							×	25. 36	53	`						í					160	19 19							1					
								2 Z 2	ation	atlan Bench)	-240				0	Lun, cr. 3 Lun, cr. 3 Migleo Maent Excovotion Excovotion	Bench							-240				
							5 tone	1 (m.	ankmen Excov	Rack Excavation Rock Emb. Bench CSB					ļ		-260				Stone	n Lin. N Lin. Draen Licou	- Lab					122221	1	-260				
							Š	Choi	Emb.	naci Raci CSB							121212121				53	Chan. Cyclan Embar Com. E	100 1283 1283						1					
															ļ		-280													-280				
					1260		1240	C		1200	ć		60		6 (c	-300			1260	1240	0%	ç		Cg.	00	Ç		20	-300				
					<u></u>		2	9		4	1									\$	<u> </u>	<u> </u>	¢.	1										
	┝												N90'S	×00100X1	8466181G	J/SMAG/	UNAHTEO	NMOK	NE: CVI	EILE NAI		r 1, 2020	edmetde s	S : etnen edem 2 : PLOTTED: S	ITAO		3MAN T3	33HS-3	269	1.6.11.8v n	oitetSonaiM	\neg		
	-																																	

POWELL COUNT	Y																															Con	tract ID: 201315
NHPP 0061 080	SHEET NO.	X10			1260		740	1220	000		1180	M60		140	1120			C	2	240		1220		000	180	ç		1140	ç		0000		Page 42 of 142
	_		CSB		13.6		× ,	4		2	4					300	4	3	2	4	,	Ŧ				11		<u>.</u>		300		9+10	
	ITEM NO.	10-5015.00					,									280	\$			/	í.									280		STA.106+10	
			ROCK EMB. BENCH		0.0		Î									260	00	2												260		TO ST	
	COUNTY OF	POWELL	ROCK EXC.		267.9												0 000			/										+ C+ C+ 2+3+ + C+ C+ 2+3+			
						ĺ										240	2 402	100 100	ļ											240		STA.106+00	
			Exc.		928.6	Ň										220			,	`}										220		STA.	
			EMB.		6.7	Ì											4	3		1													
			CYCLOP. STONE RIPRAP		0.0											200	00	3												200		<u>y</u>	
						1 1 1										180				T T										180	1.101.1	VERTICALAL	
			CHAN. CHAN. CL3	11111	0.0		<u>}</u>									160	8			Ź										160	<u> </u>	С. Ч	
			CHAN. LINING CL2		502.9	1	0.0000									****	2 908	C # 00	ļ	s										0 z l	-		
			#23 STONE		614.8	See 444	Î									071	9 103	s		X I												SCALE	
			S													120		•												120			
							1									100														100			
														(1100				ĺ													
							Ŋ									80						,								80			
					Ø8 3	121		451	,							60		5	is sisi				À-							09			
						è	GRADE	POINT -4%								40	11111			ò	CRADE	-4%								40			
					15°9	151 151 151	0 - (- (- (- (- (- (- (- (- (- (- (- (- (/ 13										2 2	1516°0 1516°0	≌ N		12/ 12											
						i. Di		-47			\$					0 2	0			£5′ 3′		-4%								20	0		
					19.41	121 121		2.4 V.			9					0	106+10		66 1421	ŝ										0	106+00	•	
						ě1		R R								-20				39		4 X -								-20	_		
					88 's	15. 15. 15.										40		ç	1516' 41 1516' 41	12		21/2								3355			
						ò	200	POINT 22				Solts				4				è.	CRADE	7.*-				S R				90			
						4.5		Ţ			9	R ENBANKMENT				09-				¥.5						LC O AS				09-			
									N.		NBT.05	KWENT-NE				-80										AR EMB) MENT/C				08-			
									2		ELEV FOR	N CRANC				****										CRANUL CRANUL EMBANN				*****			
										N.						-100										SEDWEEN XISTING				001-			
											yın.					-120										CONA CONA				-150			
													× · · · · ·			9 Q										Ň				-140			
												N N				0											17 7	\ \ \		0.0000			
													Ż	,		-160											X			-160			
														<u>}</u>		-180) ///		-180			
														/		200													1	200			
					63	0.00	92 26	.00						1	λ 	0 -20				22	26	, 86 70	342,78 0.00 52,84						Y	0 -20			
					191	004	182	5.8						ĺ		-220				16 P 25 P	22	- 9	× - 4						1	-220			
					%	1 98	1100	ench						ļ		-240				4	.	100	#000					- i		-240			
					tone Lin, C	Chan. Lin. Cl. 3 Cyclon. RipPap Finternet	excovo Excovo	5mo.					ļ			260				tone tin. G	11/1. CL 3	excovo	Emb. B					ĺ		560			
					#23 Shan.	Chan. Cyclo	L COM	Rock CSB					1			0 -2				*23 Si	Chan.	Embo Com	HOCK HOCK CSB					ľ		0 -2			
													1			-280												1		-280			
					1260		1740 0	220	CC¢1		80	ç	1	0	0	-300		c	2	240		1220		500	Q	C U		40	C C	-300			
					N.		Š.		4		ac T	4	Ť					C.C.	9	Č		X		4	<u></u>	<u> </u>		-54	=				
	\vdash											N90'SX	00100X/8	14661810	VSMAGA.	иднтал	скимовк) : JMAN	anu			5020	, h nedmerig	es :0311	DIA 3720		:3MAN	13348-3	3	268.9.11.	8v noitet	12013jM	
																-								-mopt ut	redasi1]	

NTY 0	SHEET NO.	X11			1260		1240		Uc ci		906	2	und Call		1160		1140		1120				260		1240		1220	200		1180	Q	90		0211			C
	_		CSB		×				;				10000						-	300		19.6				1								300		5+30	
	ITEM NO.	10-5015.00			2 4			1	1											580		<i>5</i> 7												280		STA.106+30	
			ROCK EMB. BENCH	00000	0.0			/					1000			1000				*****		0.0			ļ									0		8	
	COUNTY OF	POWELL	ROCK EXC.		0.0			-											6-1-3-3-4-4	260		17			ļ									260		0 T 0	
	0		8 2 2 2				ļ ļ													240		124			1									240		STA.106+20	
			COM. EXC.		752.4		ţ						1000			1100						826.6			(4444444444		LA.10	
	(- (- (- (- (- (- (- (- (- (- (- (- (- (EMB.		45		Ì						1200							220		9.9)									220		S	
					ġ		t													200	33334	· · · · · · · · · · · · · · · · · · ·			i									200			
			CYCLOP. STONE RIPRAP		0'0															0.0.0.0.0		00														J. V	
	(- (- (-)-)-)-)-)-)-)-)-)-)-)-)-)-)-)-)		CHAN. LINING CL3		0.0		1													0 2 2		0.0			ł									180		HORIZONTAL VERTICAL	100000
																				160		2			ļ									160		ЦХ	1-1-1-0-0-0-0-0-0-0-0-0-0-0-0-0-0-0-0-0
			CHAN. LINING CL2		88.1			1														242.8														ALE: P	1140000
			*23 STONE		597.6															2		637.1												0. <u>7</u>		SCALE	100000000
			5 "		5															120		6			ļ									120			
							10000													0					1									0			2004-01000-0-0-0-0-0-0-0-0-0-0-0-0-0-0-0-
							1													0					X									9			PEOCO.0010
																				80						× ×								80			The State of the S
								. Х.	1	Ϊ,						0.0110				0					0000	X	/	<u>.</u>		1000-000				0 Ø			1000
	0.0.0-0-0				89	. 2151		GRADE	ŧ	16 25-		LINS,	SOILS			0.0.1.1.				8			95.1			CRADE	2 4.1										Contraction of the local distribution of the
							12, 10,	res.		21 - 4	Å.	LOPE L	DNUD							6					12, 10,	P01	274.							40			A REAL PROPERTY OF A REAL PROPER
					14	EIGI FEIZI			~	- <u></u>		0.39 1.511 ONC. SLOPE LINIT (601EXTURE FABRIC CLASS 1	MENT/C							o ∾			66'' 66''	9121	Š.		-21.4							0 N			
	C C C C						1 5, 3,			1		1.5. 1.7	EMBANK							3334	5			1111	n g		76- 11								0		Contraction of the local distance of the loc
	C+ C+ I+) +				99	1213.	15			5.8.1 4.01		1200.3 ALL GE	STINC							0	202		56*	1515	iα.										106+20		
							ň			*		ELEY	AND EXISTIN							0					ên.		4 76-	1						0 -20			
					02 02	12121 12121	ži .		/	2000 A.S.			<u> </u>										62 ·	1511	2	, ,	X - 2%			TENP. ROAD							
						12221	12, 12	ADE		** **			IP. ROAD							40					10. 12	POINT	4% -2			ABRIC DLASS 1 TE ABRIC DLASS 1 TE EMERANOMENT				07			
							4,5' 3'	ø	đ			ý	81							09					n br	ÖČ	e			CLASS CLASS				09-			1000 C 1000 C 1000 C 1000 C 1000 C 1000 C 1000 C 1000 C 1000 C 1000 C 1000 C 1000 C 1000 C 1000 C 1000 C 1000 C
										2 []	λ.	9	1	<i>V</i>						0										FABRIC FABRIC ENBAR NT/CRC				0			
											~8			/						e e										CASH CONSTRUCTIONS STORED							and the second se
													\	Ì,	X					00 -									Á	r S. I LO L GEOT JEEN OF LING EN				8			Contraction of the second second second second second second second second second second second second second s
														N _X	×,															UNSPAL JEEN	N,						
																N.				-150										\$	X			021-			The state of the s
																				0 0														<u>1</u> 0			A REAL PROPERTY OF A REAL PROPER
	0.0.1-0						1000										<i>11</i> 7		0.011-0	000-1																	
																	, , ,			9													1	9			A CONTRACTOR OF A CONTRACTOR OF
																		<u>}</u>		180													хţ /	180			A STATE OF A STATE OF
-																	/	r		0													l	Q			the second second second second second second second second second second second second second second second se
					88	5/ 20	60	24	00								i I			Ŷ	T	T	Ī		54	200	80	588				, ,		en en en en en en en en en en en en en e			A CONTRACTOR OF A CONTRACTOR OFTA CONTRACTOR O
		1000			1793.5	343.51 0.00	0.1	2326.	53.6								$\frac{l}{l}$			-220					1646	0.0 8.0	2337	673.51 0.00 53.02				1		-220			1000 × 0000 ×
																ļ	ĺ		1111	-240							¢	5.6				ļ		-240			100 million (100 m
					ø	11 CL 2	ent ent	201/0710	o. 86m							1									1 2 2 2 2 2 2	L In. Cl. 3 h. RipRap kment	xcovation	Excovotion Fmb. Biench				1					C. C. Martinetter
					3 Stor	Chan. Lir Chan. Lir	toon.	am axc ick Exc	ock Em							1				-560					23 Stone	nan. Lir yelon. I mbankm	Com. Exc	HOCK EXC BOCK EXC				ļ		-260			
					N	33	64	58	€ C							1				-280					* 5	66	.8.	E E C						-280			Press and a second second second second second second second second second second second second second second s
																1																					APRIL 10 CONTRACT
					1260		1240		UC CI		CCC.	2	α		60		40		20	-300			1260		1240		220	1200		80	Q	2 C		-300			1000000
							100			1110						(- (- -) - (- -)			- (- (- (-			0.0.0	-12				<u> </u>										10000

PO\ NHF

act ID: 201315 Page 43 of 142

POWELL COUN	TΥ_				 																												Cont	ract ID: 201315
NHPP 0061 080		SHEET NO.	714		1260		1240		1220	c		1180		160	1140		1120	5			260	1240	520		500	1180	116.0	, X	2	1120	_			Page 44 of 142
	-	_	_	CSB	14 8				1									300		6 6/			ļ								300		6+50	
		AD FORE DO						1	/									280					/								280		STA.106+50	
				EMB. BENCH	00			/										260		0.0			1								260		TO S	
		COUN		ROCK EXC.	00			/		000000000000000000000000000000000000000								240		ØØ		į	/								240			
	1000			COM. EXC.	280.8															510.9		ĺ											STA.106+40	
	100			EMB.	3.2		(1 1											220		P.4											220		ST	
							1											200	222-2 222-2	2 - 1 - 3											200			
				STONE STONE RIPRAP	00	3331 H												180		0.0											180	ONT AL		
	1 1 1 1 1 1 1 1 1 1 1 1 1 1 1 1 1 1 1			LINING CL3	0.0													160		0.0											160	7180H	N N N N N N N N N N N N N N N N N N N	
				LINING CL2 CL2	0.9		$\frac{1}{l}$													25.4													2	
				stone L	240.5	/	/											071		425.7											0 <u>7</u>	- 7 P		
	a de la calendaria			ST ST	24													120		<i>\$</i>		/									120			
											1000							100													100			
							Ź															7												
	1000						X				ŝ							80					N.								80			
					ZS	SIZI		WH WH		TABLA GEOLEXTER FLORE LAT	CUND SO							60			क्ष 'डाटा			1 IN	Solls						09			
					££,	0		POINT	22 47	13.72 OPE LIM	AENT/CRO							40			06 (12)	.0 2	PONUE PONUE	ST OPE -	REC CLA BANKMEN GROUND						4 0			
					55.				12.1	LEV 12 LONG SI OTEXTAL	EMBANK							20			06 2121	Če v	5	TONO	TILE FA						20			
					IS	n ISI4			4.34	1.5:1 1.5:1	XISTING							3335 4	Т+9⊖		76,81SI	ý.		1 50 1	ACCHEN EN CRAK							+40		
	10000					2000				, e	DNA								ê Î			ŝ	6	ELEV-12	GIASTANE GEOREXTILE FLARIC OLAISS 1 							80		
		1-1-2-0			2S 25	9121 9121			22 4	X	1 1 1							-20			£1 81Z1 £1 81Z1	ès ès	8								-20			
	100 C 100 C 100 C 100 C 100 C 100 C 100 C 100 C 100 C 100 C 100 C 100 C 100 C 100 C 100 C 100 C 100 C 100 C 100				63 			POINT	12 22		P. ROAD							-40			£1,8151	,21 .0	CAADE POUNT 42 22								-40			
						4,6,3		38	1									09				4.5' 3'	1.		9	\					-90			
										V.		Ň						-80					1	X	9	1					0			
											۱ \ \	1												Ň			V				8- 0			
	10000												/					-100							Ň,		N,				001			
	1.000											Ň		<u>,</u>				-120								X					-150			
	10000												Ì					-140										¢.			-140			
	1000														/			-160		0.010							Ň	1			160			
															, , , , , ,													<u>/</u>			80 -1			
	- Personal Para														1	>		-180											Ž		Ŧ			
														/	ĺ			-200										1			-200			
	100000				865.80	4.60 0.00	17.06	0.00	95.5C									-220				1432. 79	0,00 0,00 17,50 17,50	53,63			1	/			-220			
	100 100 100 100 100 100 100 100 100 100							сę						ĺ				-240													-240			
					ле.	n, CL 2 n, CL 3 Rinkan	ent avator	covorio v. đenc						1								9 9	Lin, L. 2 Lin, CL 3 n, RipRop rkment rkment Excondion Excondion	in. Banc			ļ							
	1 1 1 1 1 1 1 1 1 1 1 1 1 1 1 1 1 1 1				#23 STOI	Chan. Li Chan. Li	Emborrkn	Rock Excovotion Rock Emb. Bench	3				j j j					-260				*23 Sto	Chan. Li Cyclan Emogrym Com. Cyc	ROCK FA							~260			
													,					-280						Ĩ			i {				-280			
	and the second second second second second second second second second second second second second second second				6				0				/		-)(00			G	e e e e e e e e e e e e e e e e e e e					1				00			
					1260		1240		1220	CCC CCC		081		C C	Q7 I		120	۶.			1260	1240	1220	Ì	1200	80	1160	(x.	Ŧ	0211				
					 								N	00.840)L00X/8+	551814M	SMAUM	NAHIava	8000	10.124	EILE NAI		r 1, 2020	equesde	es :Ditted: Se	ITAO		BMAN TE	BBHS-3	70	68.6.11.0	8v noiteté	Micros	
	L												N											1	emebe.nertte :5	และก]	

UNT 80							c		g	0		ç		d	a		d			ġ	g		2	0		6			c			C
	SHEET NO. X13	B	0000	5			1260		1240	0661	1	1200		1180	1160		1140	2	1	1260	1240	c c c	7	1200		180		1160	300		02+	
	ITEM NO. 10-5015.00	CSB		6.5													Cec	0	8.4			1	/						280		STA.106+70	
		ROCK EMB. BENCH	0000	0.0						1								2 0	0.0			ţ							S60		TO ST	
	COUNTY OF	ROCK EXC.	0000	0.0					j.	/									0.0		7											
		COM. Exc.	0000	68.7					ĺ								c, c) F V	14.3		ľ				1000				240	12222	STA.106+60	
			0.000		- (- (-) -) -				ĺ								c	2 4 4			ļ.	0.0							220		STA	
		EMB.		0.0	-001-1-1-				1								2	2	0.0		1								200		-010-04-04	
		CYCLOP. STONE RIPRAP		0.0															0.0										021		tTAL t	000
		CHAN. LINING CL3		0.0					1								9-9-0-0-0 1-1-1-1-1	2	0.0												HORIZONTAL	000
		CHAN. CHAN. CL2		0.0													Ş	2	0.0		Ì								160			000
				5 6				Í									ç	2	~		7								0		ALE: P	0000
		s tone		53.													ç	2 V	22.										021		ů.	
																		5			1								0			100000000000000000000000000000000000000
								ļ										2			1 1								<u> </u>			
									X,								c	2			Ì,								80			
										i i	$\sum_{i=1}^{n}$						0	2				1	$\overline{\lambda}$						00			
																	ç	2					0						40			
												1						2 V											0			000
											1	1					ç	0.0.000											R			0000
							09.21	21			2	1,					¢	106+70		90'912	<u>6</u>		1	N.	-	Spits			•	106+60		÷
							07.61	in 21 91		-2% -4%	X	/ /					ę	5 V		≠6 8i2	к 2					BETWEEN, CRAMMERT KR. EMBANKMENT 1435TING: EMBANKMENT / CROUMD: SDILS)			-20			1000
							017 61	21	ere ere ere ere ere ere ere ere ere ere	22-		ROAD	/ /				ç	2		76 812	2			avda.	E EAS	UCCAR EN			40			0000
								3. 0	GRADE			TEMP	t t					2			3: 10				GEOTEX	EN CRAM			09-			000
											1 	ŝ.						5					Ŕ		TRISING	ND_EX497			0			
											CLASS KMENT			N.			e	9							X	ξ'			.8			
											CONSTACC GEOTEXTILE FABRIC CLASS BETWEEN CRANCLAR EMBANNMENT		X				ç	3							Ì	\mathbf{X}	/		001-			
											OTEXTILE GRANULA	C WD M W		Ŋ	λ.			3								Ň	\vec{f}	V	-150			
											TALL CE	ov file iv			X			è.									ì	Ň	- 40			
											CIN	2						Ş											- 2 - 2 - 2 - 2 - 2 - 2 - 2 - 2 - 2 - 2			
																Ň		2														
																/		2											/ 180			
															/	/	0	202										1	-200			1000
				227.05	0.00	0.00	0.00								j j		C C C	2		432.98	0,00 0,00 194,17	26.10						/	-220			
															/			2									;	ĵ	-240			
				96	1 CL 2	Cyclor, RipRap Embankment Lom, Excovation	D. Benc							1			11 11			tone Lin. CL 2 Lin. CL 2	u <mark>eigean</mark> Ament Xconation Xcovation	n. Renc					1					
				=23 STOL	Chan. [// Chan. [//	Embankn Embankn Dm. Exc	Mock Em							1			¢	2		*23 S10 9100. Li	Cyclor Embarkm Com Exc Rock Exc	SSB FA					/		-260			
					I									1			c	5 0 7									1		-280			10000
							, d		0	6		с	/		6		ç	2		0		-		C		2	ļ		00			
							1260		1240	1220		1200		081	160		071			1260	1240	CCC.	\$	1200		180		160	140			00000
														08466181G							1, 2020	edmeiqe	s ideu i	014 314				133HS-3		t t.8v nojh		

ct ID: 201315

age 45 of 142

5	X14							000		1240	0044	Ucci		000	5	g	1	160		1140	C C C C C C C C C C C C C C C C C C C	0000		1260	OVCI		2	200	- K	2 D	160		140	(+ (+) -) -) (-) -) -)		
SHEET NO.	Î							<u> </u>		4		<u></u>		1	2	4		7		Υ.	300				<u> </u>	2	2	<u>~</u>			2			300		
ITEM NO.	10-5015.00	CSB		0.0								1000		ļ							Q		30				1							280		
πer	10-50	ROCK EMB.		0.0									1								280		20				ļ							82		
COUNTY OF	ELL		00000	1.000	1.000	0000						1000	/	000							260						/			0000			10000	260		
COUN	POWELL	ROCK EXC.		0.0								1									0		00			ļ.,/							44464	4-4-1-1-		
		ಸು	00000	0		0000						1000		000							240		12.0			1				1.0000			00000	240		
1. I. I. I.		COM.		0.0							/										220		19			1								220		
		EMB.		0.0						,	ŕ	1000									Ċ,		00		,	/										
0.01				13333								1000									200				1								1000	200		
		CYCLOP. STONE RIPRAP		00																	180		$\theta \theta$											0		LTALL.
		CHAN. LLINING CL 3		0.0																			0.0											180		1 TIND LIDON TAL
										1											160													160		DH I
		CHAN. LINING CL2		0.0						$\sum_{i=1}^{n}$													0.0		/									****		114.43
			4000			10000			1												140		¢		Î									0		C X3 C . 1. L
		#23 STONE		0.0																	120		13											120		-
																					****													1111		ŀ
					0000	1200		1.000													100													1001		ŀ
					0000	1200		1.0000	1111	ł	1000	• • • • • • • • • • • •						******		- <u>-</u> - <u>-</u> - <u>-</u> - <u>-</u> - <u>-</u> - <u>-</u> - <u>-</u> - <u>-</u> - <u>-</u> - <u>-</u> - <u>-</u> - <u>-</u> - <u>-</u> - <u>-</u> - <u>-</u> - <u>-</u> - <u>-</u> - <u>-</u> - <u>-</u> - <u>-</u> - <u>-</u> - <u>-</u> - <u>-</u> - <u>-</u> - <u>-</u> - <u>-</u> - <u>-</u> - <u>-</u> - <u>-</u> - <u>-</u> - <u>-</u> - <u>-</u> - <u>-</u> - <u>-</u> - <u>-</u> - <u>-</u> - <u>-</u> - <u>-</u> - <u>-</u> - <u>-</u> - <u>-</u> - <u>-</u> - <u>-</u> - <u>-</u> - <u>-</u> - <u>-</u> - <u>-</u> - <u>-</u> - <u>-</u> - <u>-</u> - <u>-</u> - <u>-</u> - <u>-</u> - <u>-</u> - <u>-</u> - <u>-</u> - <u>-</u> - <u>-</u> - <u>-</u> - <u>-</u> - <u>-</u> - <u>-</u> - <u>-</u> - <u>-</u> - <u>-</u> - <u>-</u> - <u>-</u> - <u>-</u> - <u>-</u> - <u>-</u> - <u>-</u> - <u>-</u> - <u>-</u> - <u>-</u> - <u>-</u> - <u>-</u> - <u>-</u> - <u>-</u> - <u>-</u> - <u>-</u> - <u>-</u> - <u>-</u> - <u>-</u> - <u>-</u> - <u>-</u> - <u>-</u> - <u>-</u> - <u>-</u> - <u>-</u> - <u>-</u> - <u>-</u> - <u>-</u> - <u>-</u> - <u>-</u> - <u>-</u> - <u>-</u> - <u>-</u> - <u>-</u> - <u>-</u> - <u>-</u> - <u>-</u> - <u>-</u> - <u>-</u> - <u>-</u> - <u>-</u> - <u>-</u> - <u>-</u> - <u>-</u> - <u>-</u> - <u>-</u> - <u>-</u> - <u>-</u> - <u>-</u> - <u>-</u> - <u>-</u> - <u>-</u> - <u>-</u> - <u>-</u> - <u>-</u> - <u>-</u> - <u>-</u> - <u>-</u> - <u>-</u> - <u>-</u> - <u>-</u> - <u>-</u> - <u>-</u> - <u>-</u> - <u>-</u> - <u>-</u> - <u>-</u> - <u>-</u> - <u>-</u> - <u>-</u> - <u>-</u> - <u>-</u> - <u>-</u> - <u>-</u> - <u>-</u> - <u>-</u> - <u>-</u> - <u>-</u> - <u>-</u> - <u>-</u> - <u>-</u> - <u>-</u> - <u>-</u> - <u>-</u> - <u>-</u> - <u>-</u> - <u>-</u> - <u>-</u> - <u>-</u> - <u>-</u> - <u>-</u> - <u>-</u> - <u>-</u> - <u>-</u> - <u>-</u> - <u>-</u> - <u>-</u> - <u>-</u> - <u>-</u> - <u>-</u> - <u>-</u> - <u>-</u> - <u>-</u> - <u>-</u> - <u>-</u> - <u>-</u> - <u>-</u> - <u>-</u> - <u>-</u> - <u>-</u> - <u>-</u> - <u>-</u> - <u>-</u> - <u>-</u> - <u>-</u> - <u>-</u> - <u>-</u> - <u>-</u> - <u>-</u> - <u>-</u> - <u>-</u> - <u>-</u> - <u>-</u> - <u>-</u> - <u>-</u> - <u>-</u> - <u>-</u> - <u>-</u> - <u>-</u> - <u>-</u> - <u>-</u> - <u>-</u> - <u>-</u> - <u>-</u> - <u>-</u> - <u>-</u> - <u>-</u> - <u>-</u> - <u>-</u> - <u>-</u> - <u>-</u> - <u>-</u> - <u>-</u> - <u>-</u> - <u>-</u> - <u>-</u> - <u>-</u> - <u>-</u> - <u>-</u> - <u>-</u> - <u>-</u> - <u>-</u> - <u>-</u> - <u>-</u> - <u>-</u> - <u>-</u> - <u>-</u> - <u>-</u> - <u>-</u> - <u>-</u> - <u>-</u> - <u>-</u> - <u>-</u> - <u>-</u> - <u>-</u> - <u>-</u> - <u>-</u> - <u>-</u> - <u>-</u> - <u>-</u> - <u>-</u> - <u>-</u> - <u>-</u> - <u>-</u> - <u>-</u> - <u>-</u> - <u>-</u> - <u>-</u> - <u>-</u> - <u>-</u> - <u>-</u> - <u>-</u> - <u>-</u> - <u>-</u> - <u>-</u> - <u>-</u> - <u>-</u> - <u>-</u> - <u>-</u> - <u>-</u> - <u>-</u> - <u>-</u> - <u>-</u> - <u>-</u> - <u>-</u> - <u>-</u> - <u>-</u> - <u>-</u> - <u>-</u> - <u>-</u> - <u>-</u> - <u>-</u> - <u>-</u> - <u>-</u> - <u>-</u> - <u>-</u> - <u>-</u> - <u>-</u> - <u>-</u> - <u>-</u> - <u>-</u> - <u>-</u> - <u>-</u> - <u>-</u> - <u>-</u> - <u>-</u> - <u>-</u> - <u>-</u> - <u>-</u> - <u>-</u> - <u>-</u> - <u>-</u> - <u>-</u> - <u>-</u> - <u>-</u> - <u>-</u> - <u>-</u> - <u>-</u> - <u>-</u> - <u>-</u> - <u>-</u> - <u>-</u> - <u>-</u> - <u>-</u> - <u>-</u> - <u>-</u> - <u>-</u> - <u>-</u> - <u>-</u> - <u>-</u> - <u>-</u> - <u>-</u> - <u>-</u> - <u>-</u> - <u>-</u> - <u>-</u> - <u>-</u> - <u>-</u> - <u>-</u> - <u>-</u> - <u>-</u> - <u>-</u> - <u>-</u> - <u>-</u> - <u>-</u> - <u>-</u> - <u>-</u> - <u>-</u> - <u>-</u> - <u>-</u> - <u>-</u> - <u>-</u> - <u>-</u> - <u>-</u> - <u>-</u> - <u>-</u> - <u>-</u> - <u>-</u> - <u>-</u> - <u>-</u> - <u>-</u> - <u>-</u> - <u>-</u> - <u>-</u> - <u>-</u> - <u>-</u> - <u>-</u>	080		0.0100		i i	· · · · · · · · · · · · · · · · · · ·		11000	11 221	(* - 1 - 1 - 1 - 2 - 2 (* * - 1 - 1 - 1 - 1 - 2 - 2				2222		ŀ
						1000			1100												õ				Ĭ,									80		-
						1000				Ì	1	t	2.	-				0.0.0.0			09		0.0110	0000 1100		<u>`</u>	71							09		İ
													\bigwedge																							ŀ
																					40													40		ŀ
						1000															20													20		ĺ
						1000							۲.	\				0.0.0				0												0000	-2-2-2-2-	
													}								0	06+90					1	<i>,</i>						-0	106+80	
												ý	1	ļ							o o o o o	<u></u>					s e	/						02-		İ
												MATCH: EXISTIN		Ì							-30			58.9151				Ì								
												GATCH									-40			£8.,9151	ŝ.		ACCENTER OF	j j						-40		ŀ
												2	ŀ.	1											è è	GRADE	TEMP.	1	1							ŀ
													/								-60						ā		ļ					-60		
														ļ							-80					L ASS J		~						08-		
						1000		1.000			1000			1	1						0000					1 C	VICEOU							0000		
						1000			1110		1000										-100					ALE FA	ILAK E KMENT	11000	- A					001-		E
									1100									1		-1-1-5-5-6	-120					OTEXT	EMBA			,	Ì,		- C - C - C - C - C - C - C - C - C - C	8		ľ
						1000		1.000	1110		1000								\ I		0000					0 11 10	EXISTING EMEANULARI EMEANMENT	11000	11.000	(1111)	$\left \right\rangle$		11111	÷		
											3333								1 1		<u>4</u> 0					S.	AND E				<u>i i i i i</u>	X.		<u>4</u>		
						1000													1		-160),		-160		
									11100										j														Ì	1111		
1.1						1000													/		-180											1		-180		
		11111																1			00										?	ŕ		00		
																		Į.			2										Į/			Ň		ľ
				0.00	0.00	0:00	0.00	0.00 0.00									1	1			-220			72.47 0.00 0.00	0.00	0.00				,	ľ			-220		į.
																1	ľ													1				1111	1111	
					85	đĐ	3110n 2110n	lencn							1						-240			4 m		ortion				1				-240		i
				one	4 m. C	n. RipRap Kment	Excou	- <i>am</i>							/						09			tons the CL 2 the CL 2	Ament	Excor Excor)				09		ſ
				#23 Si	Chan. Chan	Cyclol Embori	Com.	POCK . CSB							Ľ						Ŷ			*23 S Chan.	Embon	Rock Rock CSB			/					2		ĺ
						1000								7	Ì						-280								Ŷ					-280		İ
						10000			11100					1															/							Í
								U D C D		240		0000		0000		ç		C U		40	-300			260	0VC		Ş	1200		P R	90		40	~300		-
	11111	hestii	1333		10000	1222	P. D.		1123							fi T					XXIII	(133	111					1.1				1111	1	XXXX I		É

POWEL NHPP

ct ID: 201315

age 46 of 142

POWELL COUNT	Y_					 		 																			Cor	ntract ID: 201315
NHPP 0061 080	SHEET NO.	X15						Ī									0201	1240	1000	COC		1180	a C		140			Page 47 of 142
	-		CSB		304.3															,	/				300		00+2	
	ITEM NO.	10-5015.00	1	2222	177X T															/					280		STA.107+00	
	1 OF		ROCK EMB. BENCH		301.9															1					260		T0 S1	
	COUNT	POWELL	ROCK EXC.		694.4														,	/					2000001	202220	00	
			COM. EXC.		20404.4														1						240		STA.107+00	
					> 204													/	/						220		STA	
			EMB.		122.2													ſ							200			
			CYCLOP. STONE RIPRAP		987.8																				1910 1910		1w	
			CHAN. LINING		4949.2																				180		HORIZONTAL VERTICAL	
			-																						160		Ϊ>	
			CHAN. LINING	11111	1074.3													, zi							071		CALC.	
			#23 STONE		1205.1																				2.2.1		SCAI	
					¢ľ																				120			
					<i>CT</i> 10741																				100			
					PROJECT																				08			
							1.0000	1 1000										\	, ,	-								
																				/					09			
																									40			
																									50			
																				<u>,</u>						00+201		
																				ĺ								
																									-20			
																									07-			
																				\`					09-			
								1.1.1.1																	440 440 e	0.0000		
																						X			-80			
																						N.			-100			
																						Ň,	×,		-120			
																							Ż	Ŋ	6	1 1 1 1 1 1 1 1 1 1 1 1 1 1 1 1 1 1 1 1		
	- C - C - - C - C - - C - C -) /	I- C			
																									160			
																							,	<i>,1</i>	-180			
																							,		-200			
]						
																					/	,1			~220			
																				í.					-240			
																				/					-260			
)					280			
																				/								
																	C V C	D A	C 20		n ny	80	C		-300			
								11					::::		1 221				t i T									
									1	ioa.exo	348/X0010	£1810/S	MAGA.I	АНТЭ/УЯС	C:/b/MM	BMAN BJIR		ar 1, 2020	idmətqəğ sr	nebe.neñe 33 10 PLOTTED:	.¥0	:31	WAN TE	9HS-3	SE8.e.	t t.8v nojt	ist2o13jM	

Page | 1

STANDARD DRAWINGS APPLICABLE TO PROJECT

RBE-200-07	CRASH CUSHION TYPE IX
RBI-001-12	TYPICAL GUARDRAIL INSTALLATIONS
RBI-002-07	TYPICAL GUARDRAIL INSTALLATIONS
RBI-003-009	TYPICAL INSTALLATION FOR GUARDRAIL END TREATMENT TYPE 2A
RBI-005-08	GUARDRAIL INSTALLATINO AT BRIDGE COLUMNS
RBI-007-09	CRASH CUSHION TYPE IX INSLLATION AT MEDIAN PIERS (DEPRESSED MEDIAN)
RBR-001-13	STEEL BEAM GUARDRAIL ("W" – BEAM)
RBR-005-11	GUARDRAIL RAIL COMPONENTS
RBR-010-06	GUARDRAIL TERMINAL SECTIONS
RBR-015-06	GUARDRAIL POSTS
RBR-016-05	GUARDRAIL POSTS
RBR-018	GUARDRAIL SYSTEM TRANSITION
RBR-025-06	GUARDRAIL END TREATMENT TYPE 2A
RBR-055-01	DELINEATORS FOR GUARDRAIL
RDB-100-05	SLOPED BOX OUTLET TYPE 1
RDD-001-06	PAVED DITCH TYPE 1
RDD-040-05	CHANNEL LINING CLASS II AND III
RDI-001-09	CULVERT, ENTRANCE & STORM SEWER PIPE TYPES AND COVER HEIGHTS
RDI-002-04	CULVERT, ENTRANCE & STORM SEWER PIPE TYPES AND COVER HEIGHTS
RDI-011-02	CULVERT, ENTRANCE & STORM SEWER PIPE TYPES AND COVER HEIGHTS
RDI-020-08	PIPE BEDDING FOR CULVERTS, ENTRANCE AND STORM SEWER PIPE

RDI-021	PIPE BEDDING FOR CULVERTS, ENTRANCE AND STORM SEWER REINFORCED CONC. PIPE
RDI-025-04	PIPE BEDDING TRENCH CONDITION
RDI-026	PIPE BEDDING TRENCHING CONDITION REINFORCED CONC. PIPE
RDI-040-01	EROSION CONTROL BLANKET SLOPE INSTALLATION
RDP-001-05	PERFORATED PIPE TYPES AND COVER HEIGHTS
RDP-005-05	PERFORATED PIPE FOR SUBGRADE DRAINAGE ON TW-LANE (CLASS 2) AND MULTI-LANE ROAD
RDP-006-04	PERFORATED PIPE UNDERDRAINS (LONGITUDINAL AND TRANSVERSE)
RDP-007-04	PERFORATED PIPE DETAILS (SOLID ROCK)
RDP-010-09	PERFORATED PIPE HEADWALLS
RDX-060-04	INTERMEDIATE AND END ANCHORS FOR CIRCULAR PIPE
RDX-210-03	TEMPORARY SILT FENCE
RDX-220-05	SILT TRAP TYPE A
RDX-225	SILT TRAP TYPE B
RDX-101-04	SILT TRAP TYPE C
RFW-005-08	WOVEN WIRE FENCH TYPE I
RGX-010-04	TYPICAL EMBANKMENT FOUNDATION BENCHES
TPM-105-03	PAVEMENT MARKER ARRANGEMENT MULTI-LANE ROADWAYS
TPR-115	SHOULDER & EDGELINE RUMBLE STRIP PLACEMENT DETAILS
TPR-130	RUMBLE STRIP DETAILS MULTI-LANE ROADWAYS AND RAMPS
TTC-115-04	LANE CLOSURE MULTILANE HIGHWAY CASE I
TTC-120-02	LANE CLOSURE MULTILANE HIGHWAY CASE II
TTD-125-01	PAVEMENT CONDITION WARNING SIGNS

Page | 3

TTD-120-01

WORK ZONE SPEED LIMIT AND DOUBLE FINE SIGNS

SEPIA LIST

NONE

GENERAL NOTE:

165 <u>BEFORE YOU DIG</u>

THE CONTRACTOR IS INSTRUCTED TO CALL 1-800-752-6007 TO REACH KY 811, THE ONE-CALL SYSTEM FOR INFORMATION ON THE LOCATION OF EXISTING UNDERGROUND UTILITIES. THE CALL IS TO BE PLACED A MINIMUM OF TWO (2) AND NO MORE THAN TEN (10) BUSINESS DAYS PRIOR TO EXCAVATION. THE CONTRACTOR SHOULD BE AWARE THAT OWNERS OF UNDERGROUND FACILITIES ARE NOT REQUIRED TO BE MEMBERS OF THE KY 811 ONE-CALL BEFORE-U-DIG (BUD) SERVICE. THE CONTRACTOR MUST COORDINATE EXCAVATION WITH THE UTILITY OWNERS, INCLUDING THOSE WHOM DO NOT SUBSCRIBE TO KY 811. IT MAY BE NECESSARY FOR THE CONTRACTOR TO CONTACT THE COUNTY COURT CLERK TO DETERMINE WHAT UTILITY COMPANIES HAVE FACILITIES IN THE AREA.

444 ASPHALT PAVEMENT RIDE QUALITY

PAVEMENT RIDEABILITY REQUIREMENTS, IN ACCORDANCE WITH SECTION 410 OF THE STANDARD SPECIFICATIONS, SHALL APPLY ON THIS PROJECT. CATEGORY <u>A</u> SHALL APPLY.

650 STANDARD DRAWINGS

STANDARD DRAWINGS ARE NOT ATTACHED TO THESE PLANS. A STANDARD DRAWING BOOK AND THE HEADWALL SUPPLEMENTAL BOOK MAY BE OBTAINED FROM THE POLICY SUPPORT BRANCH OF THE DEPARTMENT OF ADMINISTRATIVE SERVICES IN FRANKFORT, KY. AT (502) 564-3670

NOTICE-CAUTION-CLASSIFICATION

WITHOUT REGARD TO THE MATERIAL ENCOUNTERED, ALL ROADWAY AND DRAINAGE EXCAVATION SHALL BE UNCLASSIFIED. IT SHALL BE DISTINCTLY UNDERSTOOD THAT ANY REFERENCE TO ROCK, EARTH, OR ANY OTHER MATERIAL ON THE PLANS OR CROSS SECTIONS WHETHER IN NUMBERS, WORDS, LETTERS, OR LINES, IS SOLELY FOR THE DEPARTMENT'S INFORMATION AND IS NOT TO BE TAKEN AS AN INDICATION OF CLASSIFIED EXCAVATION OR THE QUANTITY OF EITHER ROCK, EARTH, OR ANY OTHER MATERIAL INVOLVED. THE BIDDER MUST DRAW HIS/HER OWN

447 Compaction of Asphalt Mixtures

Will accept the Compaction of Asphalt Mixtures furnished for driving lanes and ramps at one inch (25 MM) or greater on this project by Option A according to Subsections 402 and 403 of the current Standard Specifications. Use joint cores as described in Subsection 402.03.02 for surface mixtures only. Will accept the compaction of all other Asphalt Mixtures by Option B.

CONCLUSION AS TO THE CONDITIONS TO BE ENCOUNTERED. THE DEPARTMENT DOES NOT GIVE ANY GUARANTEE AS TO THE ACCURACY OF THE DATA AND NO CLAIM WILL BE CONSIDERED FOR ADDITIONAL COMPENSATION IF THE MATERIAL ENCOUNTERED ARE NOT IN ACCORD WITH THE CLASSIFICATION SHOWN.

SPECIAL NOTE FOR TYPICAL SECTION DIMENSIONS

THE DIMENSIONS SHOWNON THE TYPICAL SECTIONS FOR PAVEMENT AND SHOULDER WIDTHS AND THICKNESS' ARE NOMINAL OR TYPICAL DIMENSIONS. THE ACTUAL DIMENSIONS TO BE CONSTRUCTED MAY BE VARIED TO FIT EXISTING CONDITIONS AS DIRECTED OR APPROVED BY THE ENGINEER. IT IS NOT INTENDED THAT EXISTING PAVEMENT OR SHOULDERS BE WIDENDED UNLESS SPECIFIED ELSEWHERE IN THE PROPOSAL.

SPECIAL NOTE 11 PORTABLE CHANGEABLE MESSAGE SIGNS

SPECIAL NOTE FOR INLAID PAVEMENT MARKERS (EXPERIMENTAL)

SPECIAL NOTE FOR PAVEMENT SUBSURFACE DRAINAGE OUTLET

SPECIAL NOTE FOR EXCESS MATERIAL SITE

SPECIAL NOTE FOR COMPLETION DATE AND LIQUIDATED DAMAGES

SPECIAL NOTE FOR BARCODE LABEL ON PERMANENT SIGNS

SPECIAL NOTE FOR COMPACTION OF ASPHALT MIXTURES.

SPECIAL NOTE FOR EROSION CONTROL

EROSION CONTROL NOTES

- 1. ALL SILT CONTROL DEVICES SHALL BE SIZED TO RETAIN A VOLUME OF 3,600 CUBIC FEET PER DISTURBED CONTRIBUTING ACRE.
- 2. THE CONTRACTOR SHALL CONDUCT HIS OPERATION TO MINIMIZE THE AMOUNT OF DISTURBED GROUND DURING EACH PHASE OF CONSTRUCTION. THE CONTRACTOR SHALL COMPUTE THE VOLUME NECESSARY TO CONTROL SEDIMENT DURING EACH PHASE OF CONSTRUCTION. AS WORK PROCEEDS, SILT TRAPS/FENCES MAY BE ADDED OR REMOVED IN ORDER TO ACHIEVE THE BEST MANAGEMENT PLAN.
- 3. THE REQUIRED VOLUME AT EACH SILT TRAP SHALL BE COMPUTED AS UP GRADIENT CONTRIBUTING AREAS ARE DISTURBED OR ARE STABILIZED TO THE SATISFACTION OF THE ENGINEER. THE REQUIRED VOLUME CALCULATION FOR EACH SILT TRAP SHALL BE DETERMINED BY THE CONTRACTOR AND VERIFIED BY THE ENGINEER. THE REQUIRED VOLUME AT EACH SILT TRAP MAY BE REDUCED BY THE FOLLOWING AMOUNTS:

- UP GRADIENT AREAS NOT DISTURBED (ACRES).
- UP GRADIENT AREAS THAT HAVE BEEN RECLAIMED AND PROTECTED BY EROSION CONTROL BLANKET OR OTHER GROUND PROTECTION MATERIAL SUCH AS TEMPORARY MULCH (ACRES).

- UP GRADIENT AREAS THAT HAVE BEEN PROTECTED BY SILT FENCE (ACRES). AREAS PROTECTED BY SILT FENCE SHALL BE COMPUTED AT A MAXIMUM RATE OF 100 SQUARE FOOT PER LINEAR FOOT OF SILT FENCE. - UP GRADIENT AREAS THAT HAVE BEEN PROTECTED BY SILT TRAPS (ACRES).

- THE USE OF TEMPORARY MULCH IS ENCOURAGED.

- 4. SILT TRAP TYPE B SHALL ALWAYS BE PLACED AT THE COLLECTION POINT PRIOR TO DISCHARGING INTO A BLUE LINE STREAM OR ONTO AN ADJACENT PROPERTY OWNER. WHERE OVERLAND FLOWS EXIST, A SILT FENCE OR OTHER FILTER DEVICES MAY BE USED. EROSION CONTROL MEASURES SHALL BE IN PLACE AND FUNCTIONING PRIOR TO ANY EXCAVATION OR DISTURBANCE WITHIN A DRAINAGE AREA.
- 5. THE CONTRACTOR SHALL BE REQUIRED TO CLEAN OUT (REMOVE SEDIMENT FROM) SILT TRAPS AND SILT FENCES WHENEVER BECOME ONE - HALF FULL AND PROPERLY DISPOSE OF MATERIAL AT SITES APPROVED BY THE RESIDENT ENGINEER.

SPECIAL NOTE FOR EROSION CONTROL

I. **DESCRIPTION**

Perform all erosion and water pollution control work in accordance with the Department's Standard and Interim Supplemental Specifications, Special Provisions and Special Notes, and Standard and Sepia Drawings, current editions, and as directed by the Engineer. Section references are to the Standard Specifications. This work shall consist of:

(1) Developing and preparing a Best Management Practices Plan (BMP) tailored to suit the specific construction phasing for each site within the project; (2) Preparing the project site for construction, including locating, furnishing, installing, and maintaining temporary and/or permanent erosion and water pollution control measures as required by the BMP prior to beginning any earth disturbing activity on the project site; (3) Clearing and grubbing and removal of all obstructions as required for construction; (4) Removing all erosion control devices when no longer needed; (5) Restoring all disturbed areas as nearly as possible to their original condition; (6) Preparing seedbeds and permanently seeding all disturbed areas; (7) Providing a Kentucky Erosion Prevention and Sediment Control Program (KEPSC) qualified inspector; and (8) Performing any other work to prevent erosion and/or water pollution as specified by this contract, required by the BMP, or as directed by the Engineer.

II. MATERIALS

Furnish materials in accordance with these notes, the Standard Specifications and Interim Supplemental Specifications, and applicable Special Provisions and Special Notes, and Standard and Sepia Drawings, current editions. Provide for all materials to be sampled and tested in accordance with the Department's Sampling Manual. Unless directed otherwise by the Engineer, make the materials available for sampling a sufficient time in advance of the use of the materials to allow for the necessary time for testing.

III. CONSTRUCTION

Be advised, these Erosion Control Plan Notes do not constitute a BMP plan for the project. Jointly with the Engineer, prepare a site specific BMP plan for each drainage area within the project in accordance with Section 213. Provide a unique BMP at each project site using good engineering practices taking into account existing site conditions, the type of work to be performed, and the construction phasing, methods and techniques to be utilized to complete the work. Be responsible for all erosion prevention, sediment control, and water pollution prevention measures required by the BMP for each site. Represent and warrant compliance with the Clean Water Act (33 USC Section 1251 et seq.), the 404 Permit, the 401 Water Quality Certification, and applicable state and

Erosion Control Page 2 of 4

local government agency laws, regulations, rules, specifications, and permits. Contrary to Section 105.05, in case of discrepancy between theses notes, the Standard Specifications, Interim Supplemental Specifications, Special and Special Notes, Standard and Sepia Drawings, and such state and local government agency requirements, adhere to the most restrictive requirement.

Conduct operations in such a manner as to minimize the amount of disturbed ground during each phase of the construction and limit the haul roads to the minimum required to perform the work. Preserve existing vegetation not required to be removed by the work or the contract. Seed and/or mulch disturbed areas at the earliest opportunity. Use silt fence, silt traps, temporary ditches, brush barriers, erosion control blankets, sodding, channel lining, and other erosion control measures in a timely manner as required by the BMP and as directed or approved by the Engineer. Prevent sediment laden water from leaving the project, entering an existing drainage structure, or entering a steam.

Provide for erosion control measures to be in place and functioning prior to any earth disturbance within a drainage area. Compute the volume and size of silt control devices necessary to control sediment during each phase of construction. Remove sediment from silt traps before they become a maximum of ½ full. Maintain silt fence by removing accumulated trappings and/or replacing the geotextile fabric when it becomes clogged, damaged, or deteriorated, or when directed by the Engineer. Properly dispose of all materials trapped by erosion control devices at approved sites off the right of way obtained by the Contractor at no additional cost to the Department (See Special Note for Waste and Borrow).

As work progresses, add or remove erosion control measures as required by the BMP applicable to the Contractor's project phasing and construction methods and techniques. Update the volume calculations and modify the BMP as necessary throughout the duration of the project. Ensure that an updated BMP is kept on site and available for public inspection throughout the life of the project.

After all construction is complete, restore all disturbed areas in accordance with Section 212. Completely remove all temporary erosion control devices not required as part of the permanent erosion control from the construction site. Prior to removal, obtain the Engineer's concurrence of items to be removed. Grade the remaining exposed earth (both on and off the Right of-Way) as nearly as possible to its original condition, or as directed by the Engineer. Prepare the seed bed areas and sow all exposed earthen areas with the applicable seed mixture(s) according to Section 212.03.03.

Erosion Control Page 3 of 4

IV. MEASUREMENT

Erosion Control Blanket. If required by the BMP, the Department will measure Erosion Control Blanket according to Section 212.04.07.

Sodding. If required by the BMP, the Department will measure Sodding according to Section 212.04.08.

Channel Lining. If required by the BMP, the Department will measure Channel Lining according to Sections 703.04.04-703.04.07.

Erosion Control. Contrary to Sections 212.04, 213.04, and 703.04 other than Erosion Control Blankets, Sodding, and Channel Lining, the Department will measure Erosion Control as one lump sum. The Department will not measure developing, updating, and maintaining a BMP plan for each site; providing a KEPSC qualified inspector; locating, furnishing, installing, inspecting, maintaining, and removing erosion and water pollution control items; Roadway Excavation, Borrow Excavation, Embankment In Place, Topsoil Furnished and Placed, and Spreading Stockpiled Topsoil; Topdressing Fertilizer, Temporary and Permanent Seeding and Protection, Special Seeding Crown Vetch, and Temporary Mulch; Sedimentation Basin and Clean Sedimentation Basin, Silt Trap Type "A" and Clean Silt Trap Type "A"; Silt Trap Type "B" and Clean Silt Trap Type "B"; Silt Trap Type "C"; and Clean Silt Trap Type "C"; Temporary Silt Fence and Clean Temporary Silt Fence; Plants, Vines, Shrubs, and Trees; Gabion and Dumped Stone Deflectors and Riffle Structures; Boulders; Temporary Ditches and clean Temporary Ditches; Geotextile Fabric, and all other erosion and water pollution control items required by the BMP or the Engineer, but shall be incidental to Erosion Control.

V. Basis of Payment

Erosion Control Blanket. If not listed as a bid item, but required by the BMP, the Department will pay for Erosion Control Blankets as Extra Work according to Sections 104.03 and 109.04.

Sodding. If not listed as a bid item, but required by the BMP, the Department will pay for Sodding as Extra Work according to Sections 104.03 and 109.04.

Channel Lining. If not listed as a bid item, but required by the BMP, the Department will pay for Channel Lining as Extra Work according to Sections 104.03 and 109.04.

Erosion Control Page 4 of 4

> Erosion Control. Contrary to Sections 212.05 and 213.05, other than Erosion Control Blanket, Sodding, and Channel Lining, payment at the Contract lump sum price for Erosion Control, shall be full compensation for all materials, equipment, labor and incidentals necessary to complete the erosion and water pollution control work as specified in these notes, Sections 212 and 213, the Supplemental Specifications, applicable Special Provisions and Special Notes, and Standard and Sepia Drawings, including but not limited to developing, updating, and maintaining a BMP plan for each site; providing a KEPSC qualified inspector; locating, furnishing, installing, inspecting, maintaining, and removing erosion and water pollution control items; Roadway Excavation, Borrow Excavation, Embankment In Place, Topsoil Furnished and Placed, and Spreading Stockpiled Topsoil; Topdressing Fertilizer, Temporary and Permanent Seeding and Protection, Special Seeding Crown Vetch, and Temporary Mulch; Sedimentation Basin and Clean Sedimentation Basin, Silt Trap Type "A" and Clean Silt Trap Type "A"; Silt Trap Type "B" and Clean Silt Trap Type "B"; Silt Trap Type "C" and Clean Silt Trap Type "C"; Temporary Silt Fence and Clean Temporary Silt Fence; Plants, Vines, Shrubs, and Trees; Gabion and Dumped Stone Deflectors and Riffle Structures; Boulders; Temporary Ditches and clean Temporary Ditches; Geotextile Fabric and all other erosion and water pollution control items required by the BMP or the Engineer.

06/08/2012

SPECIAL NOTE FOR EXCESS MATERIAL SITES

POWELL/WOLFE BERT T. COMBS MOUNTAIN PARKWAY ITEM 10-5015.00

The KYTC has acquired an excess material site at the Buzzer Knob Maintenance Lot, See Plan Sheet for Buzzer Knob Waste Site. Excess material shall not be placed outside the disturbed limits shown on the plan.

Excess Material Site:

Buzzer Knob Kentucky Transportation Cabinet Maintenance Lot. Leased Agreement with United States of America, Daniel Boone National Forest Service.

The contractor shall abide by Section 205 in the Standard Specifications for Road and Bridge Construction Manual for excess material disposal.

If the contractor chooses to use other excess material site(s) (rather than or in addition to) the KYTC's identified excess material site, or modify the identified excess material site, it will be the responsibility of the contractor to acquire the necessary permits and certifications. When applying for new or modified permits obtain approval from the KYTC and obtain the new permit in the Contractor's name from the USACE. If the site requires tree removal work, the contractor must coordinate with the KYTC – Environmental Analysis prior to any tree clearing at the excess material sites. The contractor shall also comply with any local ordinances. No additional contract time or payment will be allowed for this process.

Fee associated with tree clearing is the responsibility of the contractor.

Questions concerning any potential impacts to "Waters of the United States" should be brought to the attention of the appropriate District Office for the Corps of Engineers for determination, prior to disturbance. Any fees, including any in-lieu fee payments, associated with obtaining new or modified permit approvals for the disposal of excess material from the USACE or other appropriate regulatory agencies are the responsibility of the contractor.

Special Note For Geomembrane Installation for Geomembrane Lined Rip-Rap Ditch

PART 1 -GENERAL

1.01 Description

- A. This work shall consist of furnishing and installing a HDPE geomembrane lined ditch in accordance with this document and the project plans. Geomembrane will have a textured surface. Install the Geomembrane according to the plans or as directed by the Engineer for the purpose of better conveying surface water through the existing drainage ditch as shown in the plans. The ditch shall be constructed in a manner that maintains a positive gradient.
- B. The textured Geomembrane shall be constructed of high density polyethylene (HDPE). Storage and handling of the geomembrane shall be in accordance with the manufacturer's recommendations and this special note. Torn or punctured geomembranes shall not be used. The geomembrane used shall be one continuous sheet with no seams.

1.02 References

- 1. ASTM references throughout this document refer to the latest version of the American Society of Testing Materials referenced test.
- 2. Portions of Specification adapted from *International Association of Geosynthetic Installers HDPE Geomembrane Installation Specifications*.

1.03 Submittals

A. Submit the following to the Engineer or Owner, for review and approval, within a two week period prior to installation so as to expedite shipment or installation of the Geomembrane:

- 1. Documentation of manufacturer's qualifications as specified in subsection 1.04A of this Section.
- 2. Manufacturer's Quality Control program manual or descriptive documentation.
- 3. A material properties sheet, including test methods used.
- 4. Sample of the material.

5. Example Material Warranty and Liner Installation Warranty complying with subsections 1.07 and 1.08 of this Section.

6. Resin Supplier's name, resin production plant identification, resin brand name and number, production date of the resin, resin Manufacturer's quality control certificates, and certification that the properties of the resin meet the requirements for the project.

C. Installation Plan

 Submit copies of Installation Pans for engineer's approval within two weeks of the start of installation so as not to delay the start of geomembrane installation. Installation plans shall identify seams and details. Seams should generally follow the direction of the slope. Butt seams or roll-end seams should not occur on a slope unless approved by the Owner's Representative. Butt seams on a slope, if allowed, should be staggered.
 Placement of geomembrane will not be allowed to proceed until Owner's Representative has received and approved the Installation Plan.

1.04 Quality Control

A. Manufacturer's Qualifications: The manufacturer of geomembrane of the type specified or similar product shall have at least five years experience in the manufacture of such geomembrane. In addition, the geomembrane manufacturer shall have manufactured at least 5,000,000 FT² of the specified type of geomembrane or similar product during the last five years.

1.05 Delivery, Storage and Handling

A. Each roll of geomembrane delivered to the site shall be labeled by the manufacturer. The label shall be firmly affixed and shall clearly state the manufacturer's name, product identification, material thickness, roll number, roll dimensions and roll weight.

B. Geomembrane shall be protected from mud, dirt, dust, puncture, cutting, sunlight or any other damaging or deleterious conditions.

C. Rolls shall be stored away from high traffic areas. Continuously and uniformly support rolls on a smooth, level prepared surface.

D. Rolls shall not be stacked more than three high.

1.06 Project Conditions

A. Geomembrane should not be installed in the presence of standing water, while precipitation is occurring, during excessive winds, or when material temperatures are outside the limits specified in Section 3.03.

1.07 Material Warranty

Furnish the suppliers material warranty.

1.08 Geomembrane Installation Warranty

A. The Geomembrane Installer, can be General Contractor, (shall guarantee the geomembrane installation against defects in the installation and workmanship for 1 year commencing with the date of final acceptance.

PART 2 -PRODUCTS

2.01 Source Quality Control

A. Manufacturing Quality Control

1. The manufacturer's geomembrane quality control certifications, including results of quality control testing of the products, as specified in subsection 2.01.A.2 of this Section, must be supplied to the Owner's Representative to verify that the materials supplied for the project are in compliance with all product and or project specifications in this Section. The certification shall be signed by a responsible party employed by the manufacturer, such as the QA/QC Manager, Production Manager, or Technical Services Manager. Certifications shall include lot and roll numbers and corresponding shipping information.

2. The Manufacturer will provide Certification that the geomembrane and welding rod supplied for the project have the same base resin and material properties.

- 2.02 Geomembrane
 - A. The textured geomembrane shall consist of new, first quality products designed and manufactured specifically for the purpose of this work which shall have been satisfactorily demonstrated by prior testing to be suitable and durable for such purposes. The geomembrane rolls shall be seamless, high density polyethylene containing no plasticizers, fillers or extenders and shall be free of holes, blisters or contaminants, and leak free. The geomembrane shall be supplied as a continuous sheet with no factory seams in rolls. The geomembrane will meet the property requirements as shown in the following table.

Property	Test method	Min Value or Requirement
Thickness	ASTM D5994	60 mils
Density	D 1505/D 792	0.940 g/cc
Yield Strength	D 6693	110 lb/in

Break Strength	D 6693	85 lb/in
Yield Elongation	D 6693	12%
Break Elongation	D 6693	100%
Puncture Resistance	D 4833	70 lb
Tear Resistance	D 1004	35 lb
UV Resistance	D 7238	UV Resistant
	D 3895	
Oxidative Induction Time	D 3895	100 min.

PART 3-

EXECUTION

3.01 Subgrade Preparation

A. The subgrade shall be prepared in accordance with the project specifications. The geomembrane subgrade shall be uniform and free of all sharp or angular objects that may damage the geomembrane prior to installation of the geomembrane.

B. The Geomembrane Installer and Owner's Representative shall inspect the surface to be covered with the geomembrane on each day's operations prior to placement of geomembrane to verify suitability.

C. The Geomembrane Installer and Owner's Representative shall provide daily written acceptance for the surface to be covered by the geomembrane in that day's operations. The surface shall be maintained in a manner, during geomembrane installation, to ensure subgrade suitability.

D. All subgrade damaged by construction equipment and deemed unsuitable for geomembrane deployment shall be repaired prior to placement of the geomembrane. All repairs shall be approved by the Owner's Representative and the Geomembrane Installer. This damage, repair, and the responsibilities of the contractor and Geomembrane Installer shall be defined in the preconstruction meeting.

3.02 Geomembrane Placement

A. No geomembrane shall be deployed until the applicable certifications and quality control certificates listed in Subsection 1.03 are submitted to and approved by the Owner's Representative. Should geomembrane material be deployed prior to approval by the Owner's Representative it will be at the sole risk of the Geomembrane Installer and/or Contractor. If the material does not meet project specifications it shall be removed from the

work area at no cost to the owner.

B. The geomembrane shall be installed to the limits shown on the project drawings.

C. No geomembrane material shall be unrolled and deployed if the material temperatures are lower than 32 degrees F unless otherwise approved by the Owner's Representative. The specified minimum temperature for material deployment may be adjusted by the Owner's Representative, based on recommendations by the manufacturer. Typically, only the quantity of geomembrane that will be anchored in one day should be deployed.

D. No vehicular traffic shall travel on the geomembrane other than an approved low ground pressure All Terrain Vehicle or equivalent.

E. Sand bags or equivalent ballast shall be used as necessary to temporarily hold the geomembrane material in position under the foreseeable and reasonably - expected wind conditions. Sand bag material shall be sufficiently close- knit to prevent soil fines from working through the bags and discharging on the geomembrane.

F. Geomembrane placement shall not be done if moisture prevents proper subgrade preparation.

G. No patching or other repairs of damaged area will be accepted .If any portion of the membrane is damaged during installation then the entire membrane will be replaced..

H. The geomembrane shall not be allowed to "bridge over" voids or low areas in the subgrade. In these areas, the subgrade will be repaired to allow the geomembrane to rest in intimate contact with the subgrade.

I. Wrinkles caused thermal expansion should be minimized and removed to the extent possible.

3.03 Liner Acceptance

A. Geomembrane liner will be accepted by the Owner's Representative when:

1. The entire installation is finished or an agreed upon subsection of the installation is finished;

2. All Installer's QC documentation is completed and submitted to the owner

3.04 Anchor Trench

- A. Construct as specified on the project drawings.
- 3.05 Disposal of Scrap Materials

A. On completion of installation, the Geomembrane Installer shall dispose of all trash and scrap material in a location approved by the Owner, remove equipment used in connection with the work herein, and shall leave the premises in a neat acceptable manner. No scrap material shall be allowed to remain on the geomembrane surface.

PART 4 - MEASUREMENT AND PAYMENT

Payment 4.01

All actions and materials required for construction of the Geomembrane Lined Rip-Rap ditch are incidental to the pay item.

Yards

CODE	PAY ITEM	PAY UNIT
21843EN	Geomembrane Lined Rip-Rap Ditch	Square Yard

Inlaid Pavement Markers Page 1 of 4

SPECIAL NOTE FOR INLAID PAVEMENT MARKERS

I. DESCRIPTION

Except as provided herein, perform all work in accordance with the Department's Standard and Supplemental Specifications and applicable Standard and Sepia Drawings, current editions. Article references are to the Standard Specifications. This work shall consist of:

(1) Maintain and Control Traffic; and (2) furnish and install Inlaid Pavement Markers (IPMs) in recessed grooves; and (3) any other work as specified by these notes and the Contract.

II. MATERIALS

The Department will sample all materials in accordance with the Department's Sampling Manual. Make the materials available for sampling a sufficient time in advance of the use of the materials to allow for the necessary time for testing unless otherwise specified in these Notes.

A. Maintain and Control Traffic. See Traffic Control Plan.

B. Markers. Provide reflective lenses with depth control breakaway positioning tabs. Before furnishing the markers, provide to the Engineer the manufacturer's current recommendations for adhesives and installation procedures. Use one brand and design throughout the project. Use markers meeting the specifications in the table below.

SPECIFICATIONS FOR HOUSING AND REFLECTOR		
Material:	Polycarbonate Plastic	
Weight:	Housing 2.00 oz.	
	Reflector 2.00oz.	
Housing Size:	5.00" x 3.00" x 0.70" high	
Specific Intensity of Reflectivity at 0.2° Observation Angle		
White:	3.0 at 0°entrance angle	
	1.2 at 20°entrance angle	
Yellow:	60% of white values	
Red:	25% of white values	

Inlaid Pavement Markers Page 2 of 4

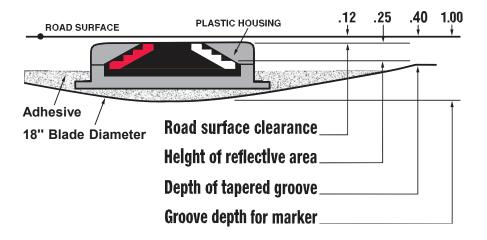
C. Adhesives. Use adhesives that conform to the manufacturer's recommendations.

III. CONSTRUCTION

A. Maintain and Control Traffic. See Traffic Control Plan.

B. Installation. Install IPMs in recessed grooves cut into the final course of pavement according to the manufacturer's recommendations. Do not cut the grooves until the pavement has cured sufficiently to prevent damaging the pavement. Cut installation grooves using diamond blades on saws that accurately control groove dimensions. Remove all dirt, grease, oil, loose or unsound layers, and any other material from the marker area which would reduce the bond of the adhesive. Maintain pavement surfaces in a clean condition until placing markers.

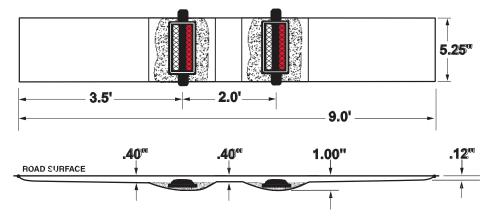
Prepare the pavement surfaces, and install the markers in the recessed groove according to the drawing below. Use an approved snowplowable epoxy adhesive. Ensure that the adhesive bed area is equal to the bottom area of the marker, and apply adhesive in sufficient quantity to force excess out around the entire perimeter of the marker. Use materials, equipment, and construction procedures that ensure proper adhesion of the markers to the pavement surface according to the manufacturer's recommendations. Remove all excess adhesive from in front of the reflective faces. If any adhesive or foreign matter cannot be removed from the reflective faces, or if any marker fails to properly adhere to the pavement surface, remove and replace the marker at no additional cost to the Department.



December 5, 2018

Inlaid Pavement Markers Page 3 of 4

C. Location and Spacing. Install the markers in the pattern for high reflectivity with two (2) IPMs per groove. Locate and space markers as shown in the current standard drawings or sepias (note: use Inlaid Pavement Markers wherever Type V Pavement Markers are called for). Do not install markers on bridge decks. Do not install a marker on top of a pavement joint or crack. Offset the recessed groove a minimum of $\underline{3}$ inches from any longitudinal pavement joint or crack and at least one inch from the painted stripe, ensuring that the finished line of markers is straight with minimal lateral deviation. Give preference to maintaining the $\underline{3}$ -inch offset between recessed groove and joint as opposed to keeping the line of markers straight.



Place inlaid markers as much in line with existing pavement striping as possible. Place markers installed along an edge line or channelizing line so that the near edge of the plastic housing is no more than one inch from the near edge of the line. Place markers installed along a lane line between and in line with the dashes. Do not place markers over the lines except where the lines deviate visibly from their correct alignment, and then only after obtaining the Engineer's prior approval of the location.

If conflicts between recessed groove placement in relation to pavement joint and striping cannot be resolved, obtain the Engineer's approval to eliminate the marker or revise the alignment.

D. Disposal of Waste. Dispose of all removed pavement, debris, and other waste at sites off the right of way obtained by the Contractor at no additional cost to the Department. See Special Note for waste and Borrow.

E. Restoration. Be responsible for all damage to public and/or private property resulting from the work. Restore all damaged features in like kind materials and design at no additional cost to the Department.

Inlaid Pavement Markers Page 4 of 4

F. On-Site Inspection. Make a thorough inspection of the site prior to submitting a bid and be thoroughly familiar with existing conditions so that the work can be expeditiously performed after a contract is awarded. The Department will consider submission of a bid as evidence of this inspection having been made and will not honor any claims for money or grant Contract time extensions resulting from site conditions.

G. Caution. Do not take information shown on the drawings and in this proposal and the types and quantities of work listed as an accurate or complete evaluation of the material and conditions to be encountered during construction, but consider the types and quantities of work listed as approximate only. The bidder must draw his own conclusion as to the conditions encountered. The Department does not give any guarantee as to the accuracy of the data and no claim will be considered for additional compensation or extension of Contract time if the conditions encountered are not in accordance with the information shown.

IV. MEASUREMENT

A. Maintain and Control Traffic. See Traffic Control Plan.

B. "INLAID PAYMENT MARKER" shall be measured as each. One (1) installation of "INLAID PAVEMENT MARKER" will consist of grooving the pavement, removing cuttings and debris, preheating pavement to remove moisture, adhesives, and installation of two (2) markers with all lenses in accordance with this note.

Note: Each pay item of Inlaid Pavement Marker will require two markers.

V. PAYMENT

A. Maintain and Control Traffic. See Traffic Control Plan.

B. Inlaid Pavement Markers. The Department will make payment for the completed and accepted quantity of completely installed "INLAID PAVEMENT MARKERS" at the Contract unit price, each. Accept payment as full compensation for all labor, equipment, materials, and incidentals to accomplish this work to the satisfaction of the Engineer. A system of one (1) groove and two (2) markers shall be paid as one "INLAID PAVEMENT MARKER". The bid item "INLAID PAVEMENT MARKER" shall be used regardless of the color and type of lenses required.

December 5, 2018

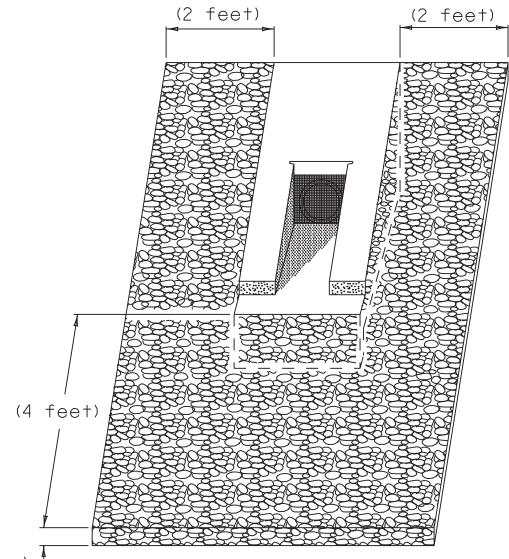
SPECIAL NOTE FOR PAVEMENT SUBSURFACE DRAINAGE OUTLET

Use approximately one ton of Crushed Aggregate Size No. 2 at all Perforated Pipe Headwall Outlets as illustrated in the detail below. Place Crushed Aggregate Size No. 2 to a minimum depth of 4" as detailed below.

Use Dense Graded Aggregate (DGA) removed during placement of the Crushed Aggreagate Size No. 2 to dress existing shoulders where DGA is exposed. Waste other materials removed during placement of the Crushed Aggregate Size No. 2 as directed by the Engineer. The Department will make no direct payment for disposal of wasted material.

The Department will consider payment for Crushed Aggregate Size No. 2 as full compensation for all materials, labor, and other incidentals necessary to place Crushed Aggregate Size No. 2 for vegetation control and/or erosion control at pavement edge drain outlets.

See current Standard Drawing RDP-010 for dimensions and other details.



(4 inches)

SPECIAL NOTE

For Tree Removal

Powell and Wolf Counties Repair of the Burt T. Combs Mountain Parkway Sinkhole southeast of Tunnel Ridge Road. Item No. 10-5015

NO CLEARING OF TREES 5 INCHES OR GREATER (DIAMETER BREAST HEIGHT) FROM **JUNE 1 THROUGH JULY 31.**

If there are any questions regarding this note, please contact Danny Peake, Director, Division of Environmental Analysis, 200 Mero Street, Frankfort, KY 40601, Phone: (502) 564-7250.

SPECIAL PROVISION FOR WASTE AND BORROW SITES

Obtain U.S. Army Corps of Engineer's approval before utilizing a waste or borrow site that involves "Waters of the United States". The Corps of Engineers defines "Waters of the United States" as perennial or intermittent streams, ponds or wetlands. The Corps of Engineers also considers ephemeral streams, typically dry except during rainfall but having a defined drainage channel, to be jurisdictional waters. Direct questions concerning any potential impacts to "Waters of the United States" to the attention of the appropriate District Office for the Corps of Engineers for a determination prior to disturbance. Be responsible for any fees associated with obtaining approval for waste and borrow sites from the U.S. Army Corps of Engineer or other appropriate regulatory agencies.

1-296 Waste & Borrow Sites 01/02/2012

Page | 1

TRAFFIC CONTROL PLAN

1. TRAFFIC SHALL BE MAINTAINED IN ACCORDANCE WITH THE CURRENT EDITIONS OF THE MANUAL ON UNIFORM TRAFFIC CONTROL DEVICES, THE STANDARD SPECIFICATIONS FOR ROAD AND BRIDGE CONSTRUCTION AND THE STANDARD DRAWINGS.

2. THE ENGINEER AND THE CONTRACTOR, OR THEIR AUTHORIZED REPRESENTATIVES, SHALL REVIEW THE SIGNING BEFORE TRAFFIC IS ALLOWED TO USE ANY LANE CLOSURES, CROSSOVERS OR DETOURS. ALL SIGNING SHALL BE APPROVED BY THE ENGINEER BEFORE WORK CAN BE STARTED BY THE CONTRACTOR.

3. THE CONTRACTOR SHALL SCHEDULE A REVIEW OF FINAL STRIPING PLANS PRIOR TO PLACEMENT WITH PROJECT TRAFFIC ENGINEER.

4. EXCEPT AS PROVIDED HEREIN, MAINTAIN AND CONTROL TRAFFIC IN ACCORDANCE WITH THE STANDARD SPECIFICATIONS AND THE STANDARD DRAWINGS, CURRENT EDITIONS. EXCEPT FOR ROADWAY AND TRAFFIC CONTROL BID ITEMS LISTED, ALL ITEMS OF WORK NECESSARY TO MAINTAIN AND CONTROL TRAFFIC WILL BE PAID AT THE LUMP SUM BID PRICE TO "**MAINTAIN AND CONTROL TRAFFIC**", LUMP SUM.

CONTRARY TO SECTION 106.01, FURNISH NEW, OR USED IN LIKE NEW CONDITION, TRAFFIC CONTROL DEVICES AT THE BEGINNING OF THE WORK AND MAINTAIN IN LIKE NEW CONDITION UNTIL COMPLETION OF THE WORK. TRAFFIC CONTROL DEVICES WILL CONFORM TO CURRENT MUTCD.

5. ANY TEMPORARY TRAFFIC CONTROL ITEMS, DEVICES, MATERIALS AND INCIDENTALS SHALL REMAIN THE PROPERTY OF THE CONTRACTOR WHEN NO LONGER NEEDED.

6. SEE "SPECIAL NOTE FOR FIXED COMPLETION DATE" FOR DETAILS ON ALLOWABLE CLOSURE TIME.

7. THE CONTRACTOR SHALL COMPLETELY COVER ANY SIGNS, EITHER EXISTING, PERMANENT OR TEMPORARY, WHICH DO NOT PROPERLY APPLY TO THE CURRENT TRAFFIC PHASING, AND SHALL MAINTAIN THE COVERING UNTIL THE SIGNS ARE APPLICABLE OR ARE REMOVED.

Page | 2

8. IN GENERAL, ALL TRAFFIC CONTROL DEVICES SHALL BE PLACED STARTING AND PROCEEDING IN THE DIRECTION OF THE FLOW OF TRAFFIC AND REMOVED STARTING AND PROCEEDING IN THE DIRECTION OPPOSITE THE FLOW OF TRAFFIC.

9. ALL KENTUCKY DEPARTMENT OF HIGHWAYS SIGNS (NON-ESSENTIAL AND NON-DIRECTIONAL) SHALL BE REMOVED BY THE CONTRACTOR AT THE DIRECTION OF THE ENGINEER. THE CONTRACTOR IS ADVISED TO SCHEDULE SIGN REMOVAL WITH THE ENGINEER. SIGNS AND POSTS SHALL BE SEPARATED, BONDED ON PALLETS AND DELIVERED TO THE BREATHITT TRAFFIC BARN.

10. IF TRAFFIC SHOULD BE STOPPED DUE TO CONSTRUCTION OPERATIONS AND AN EMERGENCY VEHICLE ON AN OFFICIAL EMERGENCY RUN ARRIVES AT THE SCENE, THE CONTRACTOR SHALL MAKE THE PROVISIONS FOR THE PASSAGE OF THAT VEHICLE AS QUICKLY AS POSSIBLE.

11. THE CONTRACTOR'S VEHICLES SHALL ALWAYS MOVE WITH AND NOT AGAINST THE FLOW OF TRAFFIC. VEHICLES SHALL ENTER AND LEAVE WORK AREAS IN A MANNER WHICH NOT BE HAZARDOUS TO OR INTERFERE WITH NORMAL TRAFFIC. VEHICLES SHALL NOT PARK OR STOP EXCEPT WITHIN WORK AREAS DESIGNATED BY THE ENGINEER.

12. REMOVE ALL PAVEMENTS MARKING BY WATER BLASTING PROCESS TO THE SATISFACTION OF THE ENGINEER.

13. PAVEMENT DROP-OFF

A PAVEMENT EDGE THAT TRAFFIC IS NOT EXPECTED TO CROSS, EXCEPT ACCIDENTALLY, SHOULD BE TREATED AS FOLLOWS:

- LESS THAN TWO INCHES NO PROTECTION REQUIRED. WARNING SIGNS SHOULD BE PLACED IN ADVANCE AND THROUGHOUT THE DROP-OFF AREA.
- TWO TO FOUR INCHES PLASTIC DRUMS, VERTICAL PANELS OR BARRICADES
 EVERY 100 FEET ON TANGENT SECTIONS FOR SPEEDS OF 50 MPH OR GREATER.
 CONES MAY BE USED IN PLACE OF PLASTIC DRUMS, PANELS AND BARRICADES
 DURING DAYLIGHT HOURS. FOR TANGENT SECTIONS WITH SPEEDS LESS THAN 50
 MPH AND FOR CURVES, DEVICES SHOULD BE PLACED EVERY 50 FEET. SPACING
 OF DEVICES ON TAPERED SECTIONS SHOULD BE IN ACCORDANCE WITH THE
 MANUAL ON UNIFORM TRAFFIC CONTROL DEVICES, CURRENT EDITION.

- GREATER THAN FOUR INCHES - POSITIVE SEPARATION OR WEDGE WITH 3:1 OR FLATTER SLOPE NEEDED. IF THERE IS FIVE FEET OR MORE DISTANCE BETWEEN THE EDGE OF THE PAVEMENT AND THE DROP-OFF, THEN DRUMS, PANEL, OR POSITIVE SEPARATION IS STRONGLY ENCOURAGED. IF CONCRETE BARRIERS ARE USED, SPECIAL REFLECTIVE DEVICES OR STEADY BURN LIGHTS SHOULD BE USED FOR OVERNIGHT INSTALLATIONS. BARRICADES MAY BE USED IF THE DROP-OFF IS GREATER THAN 12 INCHES.

FOR TEMPORARY CONDITIONS, DROP-OFFS GREATER THAN FOUR INCHES MAY BE PROTECTED WITH PLASTIC DRUMS, VERTICAL PANELS OR BARRICADES FOR SHORT DISTANCES DURING DAYLIGHT HOURS WHILE WORK IS BEING DONE IN THE DROP-OFF AREA.

PAYMENT WILL BE ALLOWED FOR DGA, CSB AND OTHER SUITABLE MATERIALS USED FOR WEDGING.

14. PAYMENT FOR SPEED LIMIT SIGNS (INCLUDING MOUNTING HARDWARE AND POSTS) FOR ADVISEMENT OF REDUCED SPEEDS THROUGH THE WORK ZONE SHALL BE ERECTED WHILE THE CONTRACTOR IS WORKING AND BE INCLUDED IN THE LUMP SUM BID TO "MAINTAIN AND CONTROL TRAFFIC."

15. CONTRACTOR IS TO REPLACE ANY NON-FUNCTIONING TRAFFIC CONTROL EQUIPMENT (ARROW BOARDS, MESSAGE BOARDS, BARRELS, CONES, ETC.) PROMPTLY WHEN NOTIFIED OF ANY ISSUE AND AT NO COST TO THE CABINET. THIS MAY REQUIRE STORAGE OF EQUIPMENT ON OR NEAR THE PROJECT LOCATION.

16. IF THE CONTRACTOR DESIRES TO DEVIATE FROM THE TRAFFIC CONTROL SCHEME AND CONSTRUCTION SCHEDULE AS OUTLINED IN THE PROJECT MAINTAIN OF TRAFFIC PLAN, HE/SHE SHALL PREPARE AN ALTERNATE PLAN AND PRESENT IT IN WRITING TO THE ENGINEER. THIS ALTERNATE PLAN CAN BE USED ONLY AFTER REVIEWED AND APPROVED BY THE PROJECT TEAM.

Special Note for Fixed Completion Date and Liquidated Damages MOUNTAIN PARKWAY POWELL/WOLFE Item No. 10-5015.00

These projects have an Ultimate Fixed Completion Date of November 15, 2020. Liquidated damages will be assessed for each day work remains uncompleted beyond the Specified Completion Date. The Department will assess liquidated damages per section 108.90 of the latest Standard Specification for Road and Bridge Construction for failure to complete work on time.

The section of Mountain Parkway within this project limits may be closed for consecutive calendar days of for roadwav excavation a maximum 14 and constructing rock embankment. See MOT notes & Detour Plans at this location. Both of Eastbound lanes of Mountain Parkway shall be opened to through traffic by the end of 14 consecutive calendar days closure. Failure to have the Eastbound lanes reopened to traffic after 14 consecutive calendar days closure will result in the contractor being assessed liquidated damages in amount of \$7,000 per lane (Eastbound) per day. Both of Westbound lanes of Mountain Parkway shall be opened to through traffic by October 31, 2020. Failure to have the Westbound lanes reopened to traffic by October 31, 2020 will result in contractor being assessed liquidated damage in amount of \$7,000 per lane (Westbound) per day.

All liquidated damages will be applied cumulatively.

All other applicable portions of Section 108 apply.



KENTUCKY TRANSPORTATION CABINET Department of Highways DIVISION OF RIGHT OF WAY & UTILITIES

TC 62-226 Rev. 01/2016 Page 1 of 1

RIGHT OF WAY CERTIFICATION

Original		Re-Ce	ertification	RIGHT OF WAY CERTIFICATION			DN
ITEM	#			COUNTY	PROJE	CT # (STATE)	PROJECT # (FEDERAL)
10-5015.00				Powell	FD52	099 9000 135-136	NHPP 0061 (080)
PROJECT DESCRIPTION Mountain Parkway; KY 9000 eme				kway; KY 9000 em	ergency repairs to cor	rect subsidence and e	mbankment stabilization
between near Tunnel Ridge Road overpass MP: 35.8 - 35.9							
X No Additi	ional Ri	ight of	Way Requir	ed			
			and the second se		y. The right of way w	as acquired in accorda	nce to FHWA regulations
under the Uniform Relocation Assistance and Real Property Acquisitions Policy Act of 1970, as amended. No additional right of way or							
and the second s	relocation assistance were required for this project.						
			the second second second second second second second second second second second second second second second s	Way Required an			
						een acquired including	
							may be some improvements physical possession and the
							n paid or deposited with the
a second s							ilable to displaced persons
					ons of the current FHW		
Condition	n # 2 (A	dditio	nal Right of	Way Required w	ith Exception)		
							ne proper execution of the
							n has not been obtained, but
							physical possession and right
and the second sec						or deposited with the o AWARD of construct	e court for most parcels. Just
THE REAL PROPERTY AND ADDRESS OF THE	Contraction of the		CONTRACTOR OF A DESCRIPTION OF A DESCRIP	Way Required w	A REAL PROPERTY AND A REAL	D AWARD OF COnstruct	
						plete and/or some pa	rcels still have occupants. All
						dance with 49 CFR 24	
11 mar 1 mar 1 mar 1 mar 1 mar 1 mar 1 mar 1 mar 1 mar 1 mar 1 mar 1 mar 1 mar 1 mar 1 mar 1 mar 1 mar 1 mar 1 m							necessary right of way will not
							aid or deposited with the
							35.309(c)(3) and 49 CFR
						ents after bid letting ar	nd prior to
Total Number of Par				CEPTION (S) Parcel #		ATED DATE OF POSSESSIO	
Total Number of Parcels on Project EXCEPTION (S) Parcel # ANTICIPATED DATE OF POSSESSION WITH EXPLANATION Number of Parcels That Have Been Acquired					WITH EXPLANATION		
Signed Deed			1				
Condemnation							
Signed ROE	/Line Art		Chart if a series				
Notes/ Comments	s (Use Ad	ditiona	Sheet if neces	sary)			
	LPA R	W Pro	ect Manage	r		Right of Way Sup	pervisor
Printed Name			0		Printed Name	Edgar Raleig	2 m.
Signature					Signature	2 Roll	2020.08.26 15:20:22 -04'00'
Date					Date	8/26/2020	
Right of Way Director				FHWA			
Printed Name					Drinter I N		ure Required
Signature			Digitally s	igned by DM	Printed Name		HWA-KYTC
		VIL	OV Date: 202	0.08.26 19:28:41	Signature		rdship Agreement
Date			-04'00'		Date		

UTILITIES AND RAIL CERTIFICATION NOTE

Powell County Item No.: 10-5015 FD52 099 9000 135-136 NHPP 0061 (080)

Mile point: 35.80 to 35.90

Mountain Parkway; KY 9000 emergency repairs to correct subsidence and embankment stabilization between near Tunnel Ridge Road overpass.

PROJECT NOTES ON UTILITIES

The contractor shall make every effort to protect underground facilities from damage as prescribed in the Underground Facility Damage Protection Act of 1994, Kentucky Revised Statute KRS 367.4901 to 367.4917. It is the contractor's responsibility to determine and take steps necessary to be in compliance with federal and state damage prevention directives. The contractor is instructed to contact KY 811 for the location of existing underground utilities. Contact shall be made a minimum of two (2) and no more than ten (10) business days prior to excavation. The contractor shall submit Excavation Locate Requests to the Kentucky Contact Center (KY 811) via web ticket entry. The submission of this request does not relieve the contractor from the responsibility of contacting non-member facility owners, whom are to be contacted through their individual Protection Notification Center. It may be necessary for the contractor to contact the County Court Clerk to determine what utility companies have facilities in the area. Non-compliance with these directives can result in the enforcement of penalties.

For all projects under 2000 Linear feet which require a normal excavation locate request pursuant to KRS 367.4901-4917, the awarded contractor shall field mark the proposed excavation or construction boundaries of the project (also called white lining) using the procedure set forth in KRS 367.4909(9)(k).

Utility coordination efforts determined that no significant utility relocation work is required to complete the project. Any work pertaining to these utility facilities is defined in the bid package and is to be carried out as instructed by the Kentucky Transportation Cabinet. The contractor will be responsible for any coordination or adjustments that are discussed or quantified in the proposal.

NOTE: DO NOT DISTURB THE FOLLOWING FACILITIES LOCATED WITHIN THE PROJECT DISTURB LIMITS

Powell Valley Water District – Water

City of Campton – Water

The Contractor is fully responsible for protection of all utilities listed above

UTILITIES AND RAIL CERTIFICATION NOTE

Powell County Item No.: 10-5015 FD52 099 9000 135-136 NHPP 0061 (080) Mile point: 35.80 to 35.90 Mountain Parkway; KY 9000 emergency repairs to correct subsidence and embankment stabilization between near Tunnel Ridge Road overpass.

THE FOLLOWING FACILITY OWNERS ARE RELOCATING/ADJUSTING THEIR FACILITIES WITHIN THE PROJECT LIMITS AND WILL BE COMPLETE PRIOR TO CONSTRUCTION

Not Applicable

THE FOLLOWING FACILITY OWNERS HAVE FACILITIES TO BE RELOCATED/ADJUSTED BY THE OWNER OR THEIR SUBCONTRACTOR AND IS TO BE COORDINATED WITH THE ROAD CONTRACT

Not Applicable

THE FOLLOWING FACILITY OWNERS HAVE FACILITIES TO BE RELOCATED/ADJUSTED BY THE ROAD CONTRACTOR AS INCLUDED IN THIS CONTRACT

Not Applicable

RAIL COMPANIES HAVE FACILITIES IN CONJUNCTION WITH THIS PROJECT AS NOTED

⊠ No Rail Involvement □ Rail Involved □ Rail Adjacent

UTILITIES AND RAIL CERTIFICATION NOTE

Powell County Item No.: 10-5015 FD52 099 9000 135-136 NHPP 0061 (080)

Mile point: 35.80 to 35.90

Mountain Parkway; KY 9000 emergency repairs to correct subsidence and embankment stabilization between near Tunnel Ridge Road overpass.

AREA FACILITY OWNER CONTACT LIST

Facility Owner		Contact Name	Phone	Email
City of Campton	698 Main St., Campton, KY 41301	Katherine May	6066687308	N/A
Powell's Valley Water District	31 Adams Ridge Rd., Clay City, KY 40312	Kendell Knox	6065695304	Kendell.knox@pvwd.org



Kentucky Transportation Cabinet

Highway District 10

And

____(2), Construction

Kentucky Pollutant Discharge Elimination System Permit KYR10 Best Management Practices (BMP) plan

Groundwater protection plan

For Highway Construction Activities

For

[Emergency Repair to correct subsidence and embankment stabilization near Tunnel Ridge Road Overpass]

Project: PCN ## - ####

KPDES BMP Plan Page 1 of 14

Project information

Note -(1) = Design (2) = Construction (3) = Contractor

- 1. Owner Kentucky Transportation Cabinet, District _10_
- 2. Resident Engineer: (2)
- 3. Contractor name: (2) Address: (2)

Phone number: (2) Contact: (2) Contractors agent responsible for compliance with the KPDES

permit requirements (3):

- 4. Project Control Number (2)
- 5. Route (Address) Mountain Parkway near Tunnel Ridge Overpass
- Latitude/Longitude (project mid-point) Long: -83° 39' 13.74", Lat: 37° 47' 51.27" (1)
- 7. County (project mid-point) Powell County.
- 8. Project start date (date work will begin): (2)
- 9. Projected completion date: (2)

A. Site description:

- 1. Nature of Construction Activity (from letting project description) Roadway Excavation, rock refill/embankment.
- 2. Order of major soil disturbing activities (2) and (3)
- 3. Projected volume of material to be moved 21480.7 CU YD.

- 4. Estimate of total project area (acres) 0.7 acre
- 5. Estimate of area to be disturbed (acres) 0.7 acre
- 6. Post construction runoff coefficient will be included in the project drainage folder. Persons needing information pertaining to the runoff coefficient will contact the resident engineer to request this information.
- 7. Data describing existing soil condition (2)
- Data describing existing discharge water quality (if any) (1) & (2) Muddy due to failing roadway embankment slope.
- 9. Receiving water name Tributary to Right Fork of Chimney Top Creek.
- 10. TMDLs and Pollutants of Concern in Receiving Waters: (1 DEA)
- 11. Site map Project layout sheet plus the erosion control sheets in the project plans that depict Disturbed Drainage Areas (DDAs) and related information. These sheets depict the existing project conditions with areas delineated by DDA (drainage area bounded by watershed breaks and right of way limits), the storm water discharge locations (either as a point discharge or as overland flow) and the areas that drain to each discharge point. These plans define the limits of areas to be disturbed and the location of control measures. Controls will be either site specific as designated by the designer or will be annotated by the contractor and resident engineer before disturbance commences. The project layout sheet shows the surface waters and wetlands.
- 12. Potential sources of pollutants:

The primary source of pollutants is solids that are mobilized during storm events. Other sources of pollutants include oil/fuel/grease from servicing and operating construction equipment, concrete washout water, sanitary wastes and trash/debris. (3)

B. Sediment and Erosion Control Measures:

1. Plans for highway construction projects will include erosion control sheets that depict Disturbed Drainage Areas (DDAs) and related information. These plan sheets will show the existing project conditions with areas delineated by DDA within the right of way limits, the discharge points and the areas that drain to each discharge point. Project managers and

designers will analyze the DDAs and identify Best Management Practices (BMPs) that are site specific. The balance of the BMPs for the project will be listed in the bid documents for selection and use by the contractor on the project with approval by the resident engineer.

Projects that do not have DDAs annotated on the erosion control sheets will employ the same concepts for development and managing BMP plans.

- 2. Following award of the contract, the contractor and resident engineer will annotate the erosion control sheets showing location and type of BMPs for each of the DDAs that will be disturbed at the outset of the project. This annotation will be accompanied by an order of work that reflects the order or sequence of major soil moving activities. The remaining DDAs are to be designated as "Do Not Disturb" until the contractor and resident engineer prepare the plan for BMPs to be employed. The initial BMP's shall be for the first phase (generally Clearing and Grubbing) and shall be modified as needed as the project changes phases. The BMP Plan will be modified to reflect disturbance in additional DDA's as the work progresses. <u>All DDA's will have adequate BMP's in place before being disturbed</u>.
- 3. As DDAs are prepared for construction, the following will be addressed for the project as a whole or for each DDA as appropriate:
 - Construction Access This is the first land-disturbing activity. As soon as construction begins, bare areas will be stabilized with gravel and temporary mulch and/or vegetation.
 - At the beginning of the project, all DDAs for the project will be inspected for areas that are a source of storm water pollutants. Areas that are a source of pollutants will receive appropriate cover or BMPs to arrest the introduction of pollutants into storm water. Areas that have not been opened by the contractor will be inspected periodically (once per month) to determine if there is a need to employ BMPs to keep pollutants from entering storm water.
 - Clearing and Grubbing The following BMP's will be considered and used where appropriate.
 - Leaving areas undisturbed when possible.
 - Silt basins to provide silt volume for large areas.
 - Silt Traps Type A for small areas.
 - Silt Traps Type C in front of existing and drop inlets which are to be saved

- Diversion ditches to catch sheet runoff and carry it to basins or traps or to divert it around areas to be disturbed.
- Brush and/or other barriers to slow and/or divert runoff.
- Silt fences to catch sheet runoff on short slopes. For longer slopes, multiple rows of silt fence may be considered.
- Temporary Mulch for areas which are not feasible for the fore mentioned types of protections.
- Non-standard or innovative methods.
- Cut & Fill and placement of drainage structures The BMP Plan will be modified to show additional BMP's such as:
 - Silt Traps Type B in ditches and/or drainways as they are completed
 - Silt Traps Type C in front of pipes after they are placed
 - Channel Lining
 - Erosion Control Blanket
 - Temporary mulch and/or seeding for areas where construction activities will be ceased for 21 days or more.
 - Non-standard or innovative methods
- Profile and X-Section in place The BMP Plan will be modified to show elimination of BMP's which had to be removed and the addition of new BMP's as the roadway was shaped. Probably changes include:
 - Silt Trap Type A, Brush and/or other barriers, Temporary Mulch, and any other BMP which had to be removed for final grading to take place.
 - Additional Silt Traps Type B and Type C to be placed as final drainage patterns are put in place.
 - Additional Channel Lining and/or Erosion Control Blanket.
 - Temporary Mulch for areas where Permanent Seeding and Protection cannot be done within 21 days.
 - Special BMP's such as Karst Policy
- Finish Work (Paving, Seeding, Protect, etc.) A final BMP Plan will result from modifications during this phase of construction. Probably changes include:
 - Removal of Silt Traps Type B from ditches and drainways if they are protected with other BMP's which are sufficient to control erosion, i.e. Erosion Control Blanket or Permanent Seeding and Protection on moderate grades.
 - Permanent Seeding and Protection
 - Placing Sod
 - Planting trees and/or shrubs where they are included in the project
- BMP's including Storm Water Management Devices such as velocity dissipation devices and Karst policy BMP's to be installed during construction to control the pollutants in storm water

discharges that will occur after construction has been completed are : (1)

C. Other Control Measures

1. No solid materials, including building materials, shall be discharged to waters of the commonwealth, except as authorized by a Section 404 permit.

All waste materials that may leach pollutants (paint and paint containers, caulk tubes, oil/grease containers, liquids of any kind, soluble materials, etc.) will be collected and stored in appropriate covered waste containers. Waste containers shall be removed from the project site on a sufficiently frequent basis as to not allow wastes to become a source of pollution. All personnel will be instructed regarding the correct procedure for waste disposal. Wastes will be disposed in accordance with appropriate regulations. Notices stating these practices will be posted in the office.

2. Hazardous Waste

All hazardous waste materials will be managed and disposed of in the manner specified by local or state regulation. The contractor shall notify the Resident Engineer if there any hazardous wastes being generated at the project site and how these wastes are being managed. Site personnel will be instructed with regard to proper storage and handling of hazardous wastes when required. The Transportation Cabinet will file for generator, registration when appropriate, with the Division of Waste Management and advise the contractor regarding waste management requirements.

3. Spill Prevention

The following material management practices will be used to reduce the risk of spills or other exposure of materials and substances to the weather and/or runoff.

Good Housekeeping:

The following good housekeeping practices will be followed onsite during the construction project.

- An effort will be made to store only enough product required to do the job
- All materials stored onsite will be stored in a neat, orderly manner in their appropriate containers and, if possible, under a roof or other enclosure

- Products will be kept in their original containers with the original manufacturer's label
- Substances will not be mixed with one another unless recommended by the manufacturer
- Whenever possible, all of the product will be used up before disposing of the container
- Manufacturers' recommendations for proper use and disposal will be followed
- The site contractor will inspect daily to ensure proper use and disposal of materials onsite

Hazardous Products:

These practices will be used to reduce the risks associated with any and all hazardous materials.

- Products will be kept in original containers unless they are not resealable
- Original labels and material safety data sheets (MSDS) will be reviewed and retained
- Contractor will follow procedures recommended by the manufacturer when handling hazardous materials
- If surplus product must be disposed of, manufacturers' or state/local recommended methods for proper disposal will be followed

The following product-specific practices will be followed onsite:

> Petroleum Products:

Vehicles and equipment that are fueled and maintained on site will be monitored for leaks, and receive regular preventative maintenance to reduce the chance of leakage. Petroleum products onsite will be stored in tightly sealed containers, which are clearly labeled and will be protected from exposure to weather.

The contractor shall prepare an Oil Pollution Spill Prevention Control and Countermeasure plan when the project that involves the storage of petroleum products in 55 gallon or larger containers with a total combined storage capacity of 1,320 gallons. This is a requirement of 40 CFR 112.

This project (will / will not) (3) have over 1,320 gallons of petroleum products with a total capacity, sum of all containers 55 gallon capacity and larger.

> Fertilizers:

Fertilizers will be applied at rates prescribed by the contract, standard specifications or as directed by the resident engineer. Once applied, fertilizer will

be covered with mulch or blankets or worked into the soil to limit exposure to storm water. Storage will be in a covered shed. The contents of any partially used bags of fertilizer will be transferred to a sealable plastic bin to avoid spills.

> Paints:

All containers will be tightly sealed and stored indoors or under roof when not being used. Excess paint or paint wash water will not be discharged to the drainage or storm sewer system but will be properly disposed of according to manufacturers' instructions or state and local regulations.

> Concrete Truck Washout:

Concrete truck mixers and chutes will not be washed on pavement, near storm drain inlets, or within 75 feet of any ditch, stream, wetland, lake, or sinkhole. Where possible, excess concrete and wash water will be discharged to areas prepared for pouring new concrete, flat areas to be paved that are away from ditches or drainage system features, or other locations that will not drain off site. Where this approach is not possible, a shallow earthen wash basin will be excavated away from ditches to receive the wash water

> Spill Control Practices

In addition to the good housekeeping and material management practices discussed in the previous sections of this plan, the following practices will be followed for spill prevention and cleanup:

- Manufacturers' recommended methods for spill cleanup will be clearly posted. All personnel will be made aware of procedures and the location of the information and cleanup supplies.
- Materials and equipment necessary for spill cleanup will be kept in the material storage area. Equipment and materials will include as appropriate, brooms, dust pans, mops, rags, gloves, oil absorbents, sand, sawdust, and plastic and metal trash containers.
- All spills will be cleaned up immediately after discovery.
- The spill area will be kept well ventilated and personnel will wear appropriate protective clothing to prevent injury from contract with a hazardous substance.
- Spills of toxic or hazardous material will be reported to the appropriate state/local agency as required by KRS 224 and applicable federal law.
- The spill prevention plan will be adjusted as needed to prevent spills from reoccurring and improve spill response and cleanup.
- Spills of products will be cleaned up promptly. Wastes from spill clean up will be disposed in accordance with appropriate regulations.

D. Other State and Local Plans

This BMP plan shall include any requirements specified in sediment and erosion control plans, storm water management plans or permits that have been approved by other state or local officials. Upon submittal of the NOI, other requirements for surface water protection are incorporated by reference into and are enforceable under this permit (even if they are not specifically included in this BMP plan). This provision does not apply to master or comprehensive plans, non-enforceable guidelines or technical guidance documents that are not identified in a specific plan or permit issued for the construction site by state or local officials. (1)

E. Maintenance

- 1. The BMP plan shall include a clear description of the maintenance procedures necessary to keep the control measures in good and effective operating condition.
- Maintenance of BMPs during construction shall be a result of weekly and post rain event inspections with action being taken by the contractor to correct deficiencies.
- Post Construction maintenance will be a function of normal highway maintenance operations. Following final project acceptance by the cabinet, district highway crews will be responsible for identification and correction of deficiencies regarding ground cover and cleaning of storm water BMPs. The project manager shall identify any BMPs that will be for the purpose of post construction storm water management with specific guidance for any non-routine maintenance. (1)

F. Inspections

Inspection and maintenance practices that will be used to maintain erosion and sediment controls:

- All erosion prevention and sediment control measures will be inspected at least once each week and following any rain of one-half inch or more.
- Inspections will be conducted by individuals that have successfully completed the KEPSC-RI course as required by Section 213.02.02 of the Standard Specifications for Road and Bridge Construction, current edition.

- Inspection reports will be written, signed, dated, and kept on file.
- > Areas at final grade will be seeded and mulched within 14 days.
- Areas that are not at final grade where construction has ceased for a period of 21 days or longer and soil stock piles shall receive temporary mulch no later than 14 days from the last construction activity in that area.
- All measures will be maintained in good working order; if a repair is necessary, it will be initiated within 24 hours of being reported.
- Built-up sediment will be removed from behind the silt fence before it has reached halfway up the height of the fence.
- Silt fences will be inspected for bypassing, overtopping, undercutting, depth of sediment, tears, and to ensure attachment to secure posts.
- Sediment basins will be inspected for depth of sediment, and built-up sediment will be removed when it reaches 70 percent of the design capacity and at the end of the job.
- Diversion dikes and berms will be inspected and any breaches promptly repaired. Areas that are eroding or scouring will be repaired and re-seeded / mulched as needed.
- Temporary and permanent seeding and mulching will be inspected for bare spots, washouts, and healthy growth. Bare or eroded areas will be repaired as needed.
- All material storage and equipment servicing areas that involve the management of bulk liquids, fuels, and bulk solids will be inspected weekly for conditions that represent a release or possible release of pollutants to the environment.

G. Non – Storm Water discharges

It is expected that non-storm water discharges may occur from the site during the construction period. Examples of non-storm water discharges include:

- > Water from water line flushings.
- > Water form cleaning concrete trucks and equipment.
- Pavement wash waters (where no spills or leaks of toxic or hazardous materials have occurred).
- Uncontaminated groundwater and rain water (from dewatering during excavation).

All non-storm water discharges will be directed to the sediment basin or to a filter fence enclosure in a flat vegetated infiltration area or be filtered via another approved commercial product.

H. Groundwater Protection Plan (3)

This plan serves as the groundwater protection plan as required by 401 KAR 5:037.

Contractors statement: (3)

The following activities, as enumerated by 401 KAR 5:037 Section 2 that require the preparation and implementation of a groundwater protection plan, will or may be may be conducted as part of this construction project:

2. (e) land treatment or land disposal of a pollutant;

_____ 2. (f) Storing, ..., or related handling of hazardous waste, solid waste or special waste, ..., in tanks, drums, or other containers, or in piles, (This does not include wastes managed in a container placed for collection and removal of municipal solid waste for disposal off site);

_____ 2. (g) Handling of materials in bulk quantities (equal or greater than 55 gallons or 100 pounds net dry weight transported held in an individual container) that, if released to the environment, would be a pollutant;

_____ 2. (j) Storing or related handling of road oils, dust suppressants,, at a central location;

_____ 2. (k) Application or related handling of road oils, dust suppressants or deicing materials, (does not include use of chloride-based deicing materials applied to roads or parking lots);

_____ 2. (m) Installation, construction, operation, or abandonment of wells, bore holes, or core holes, (this does not include bore holes for the purpose of explosive demolition);

Or, check the following only if there are no qualifying activities

_____ There are no activities for this project as listed in 401 KAR 5:037 Section 2 that require the preparation and implementation of a groundwater protection plan.

The contractor is responsible for the preparation of a plan that addresses the

401 KAR 5:037 Section 3. (3) Elements of site specific groundwater protection plan:

(a) General information about this project is covered in the Project information;

- (b) Activities that require a groundwater protection plan have been identified above;
- (c) Practices that will protect groundwater from pollution are addressed in section C. Other control measures.
- (d) Implementation schedule all practices required to prevent pollution of groundwater are to be in place prior to conducting the activity;
- (e) Training is required as a part of the ground water protection plan. All employees of the contractor, sub-contractor and resident engineer personnel will be trained to understand the nature and requirements of this plan as they pertain to their job function(s). Training will be accomplished within one week of employment and annually thereafter. A record of training will be maintained by the contractor with a copy provide to the resident engineer.
- (f) Areas of the project and groundwater plan activities will be inspected as part of the weekly sediment and erosion control inspections
- (g) Certification (see signature page.)

Contractor and Resident Engineer Plan certification

The contractor that is responsible for implementing this BMP plan is identified in the Project Information section of this plan.

The following certification applies to all parties that are signatory to this BMP plan:

I certify under penalty of law that this document and all attachments were prepared under my direction or supervision in accordance with a system designed to assure that qualified personnel properly gathered and evaluated the information submitted. Based on my inquiry of the person or persons who manage the system, or those persons directly responsible for gathering the information submitted is, to the best of my knowledge and belief, true, accurate, and complete. I am aware that there are significant penalties for submitting false information, including the possibility of fine and imprisonment for knowing violations. Further, this plan complies with the requirements of 401 KAR 5:037. By this certification, the undersigned state that the individuals signing the plan have reviewed the terms of the plan and will implement its provisions as they pertain to ground water protection.

Resident Engineer and Contractor Certification:

(2) Resident Engineer signature

Signed ______title____ Typed or printed name²

signature

(3) Signed ______title_____, ____ Typed or printed name¹ signature

1. Contractors Note: to be signed by a person who is the owner, a responsible corporate officer, a general partner or the proprietor or a person designated to have the authority to sign reports by such a person in accordance with 401 KAR 5:060 Section 9. This delegation shall be in writing to: Manager, KPDES Branch, Division of Water, 14 Reilly Road, Frankfort Kentucky 40601. Reference the Project Control Number (PCN) and KPDES number when one has been issued.

2. KyTC note: to be signed by the Chief District Engineer or a person designated to have the authority to sign reports by such a person (usually the resident engineer) in accordance with 401 KAR 5:060 Section 9. This delegation shall be in writing to: Manager, KPDES Branch, Division of Water, 14 Reilly Road, Frankfort Kentucky 40601 Reference the Project Control Number (PCN) and KPDES number when one has been issued.

Sub-Contractor Certification

The following sub-contractor shall be made aware of the BMP plan and responsible for implementation of BMPs identified in this plan as follows:

Subcontractor

Name: Address: Address:

Phone:

The part of BMP plan this subcontractor is responsible to implement is:

I certify under penalty of law that I understand the terms and conditions of the general Kentucky Pollutant Discharge Elimination System permit that authorizes the storm water discharges, the BMP plan that has been developed to manage the quality of water to be discharged as a result of storm events associated with the construction site activity and management of non-storm water pollutant sources identified as part of this certification.

Signed _____title_____, _____ Typed or printed name¹ signature

1. Sub Contractor Note: to be signed by a person who is the owner, a responsible corporate officer, a general partner or the proprietor or a person designated to have the authority to sign reports by such a person in accordance with 401 KAR 5:060 Section 9. This delegation shall be in writing to: Manager, KPDES Branch, Division of Water, 14 Reilly Road, Frankfort Kentucky 40601. Reference the Project Control Number (PCN) and KPDES number when one has been issued.

GUARDRAIL DELIVERY VERIFICATION SHEET

Contract Id:		Contractor:		
Section Engineer:		_ District & County:		
DESCRIPTION	<u>UNIT</u>	QTY LEAVING PROJECT	QTY RECEIVED@BB YARD	
GUARDRAIL (Includes End treatments & crash cushions)	LF			
STEEL POSTS	EACH			
STEEL BLOCKS	EACH			
WOOD OFFSET BLOCKS	EACH			
BACK UP PLATES	EACH			
CRASH CUSHION	EACH			
NUTS, BOLTS, WASHERS	BAG/BCKT			
DAMAGED RAIL TO MAINT. FACILI	TY LF			
DAMAGED POSTS TO MAINT. FACI	LITY EACH			
* <u>Required Signatures before</u>	e Leaving Proje	ect Site		
Printed Section Engineer's Re	epresentative_		& Date	
Signature Section Engineer's Representative& Date				
Printed Contractor's Representative& Date				
Signature Contractor's Representative& Date				
*Required Signatures after A	Arrival at Baile	ey Bridge Yard (All material o	on truck must be counted & the	
guantity received column co	mpleted befor	<u>re signatures)</u>		
Printed Bailey Bridge Yard Representative& Date				
Signature Bailey Bridge Yard	_& Date			
Printed Contractor's Representative& Date				
Signature Contractor's Repre	esentative		_& Date	

**Payment for the bid item remove guardrail will be based upon the quantities shown in the Bailey Bridge Yard received column. Payment will not be made for guardrail removal until the guardrail verification sheets are electronically submitted to the Section Engineer by the Bailey Bridge Yard Representative.

Completed Form Submitted to Section Engineer Date: _____

Ву: _____

PART II

SPECIFICATIONS AND STANDARD DRAWINGS

SPECIFICATIONS REFERENCE

Any reference in the plans or proposal to previous editions of the *Standard Specifications* for Road and Bridge Construction and Standard Drawings are superseded by Standard Specifications for Road and Bridge Construction, Edition of 2019 and Standard Drawings, Edition of 2020.

SUPPLEMENTAL SPECIFICATIONS

The contractor shall use the Supplemental Specifications that are effective at the time of letting. The Supplemental Specifications can be found at the following link:

http://transportation.ky.gov/Construction/Pages/Kentucky-Standard-Specifications.aspx

SPECIAL NOTE FOR PORTABLE CHANGEABLE MESSAGE SIGNS

This Special Note will apply when indicated on the plans or in the proposal.

1.0 DESCRIPTION. Furnish, install, operate, and maintain variable message signs at the locations shown on the plans or designated by the Engineer. Remove and retain possession of variable message signs when they are no longer needed on the project.

2.0 MATERIALS.

2.1 General. Use LED Variable Message Signs Class I, II, or III, as appropriate, from the Department's List of Approved Materials.

Unclassified signs may be submitted for approval by the Engineer. The Engineer may require a daytime and nighttime demonstration. The Engineer will make a final decision within 30 days after all required information is received.

2.2 Sign and Controls. All signs must:

- 1) Provide 3-line messages with each line being 8 characters long and at least 18 inches tall. Each character comprises 35 pixels.
- Provide at least 40 preprogrammed messages available for use at any time. Provide for quick and easy change of the displayed message; editing of the message; and additions of new messages.
- 3) Provide a controller consisting of:
 - a) Keyboard or keypad.
 - b) Readout that mimics the actual sign display. (When LCD or LCD type readout is used, include backlighting and heating or otherwise arrange for viewing in cold temperatures.)
 - c) Non-volatile memory or suitable memory with battery backup for storing pre-programmed messages.
 - d) Logic circuitry to control the sequence of messages and flash rate.
- 4) Provide a serial interface that is capable of supporting complete remote control ability through land line and cellular telephone operation. Include communication software capable of immediately updating the message, providing complete sign status, and allowing message library queries and updates.
- 5) Allow a single person easily to raise the sign to a satisfactory height above the pavement during use, and lower the sign during travel.
- 6) Be Highway Orange on all exterior surfaces of the trailer, supports, and controller cabinet.
- 7) Provide operation in ambient temperatures from -30 to + 120 degrees Fahrenheit during snow, rain and other inclement weather.
- 8) Provide the driver board as part of a module. All modules are interchangeable, and have plug and socket arrangements for disconnection and reconnection. Printed circuit boards associated with driver boards have a conformable coating to protect against moisture.
- 9) Provide a sign case sealed against rain, snow, dust, insects, etc. The lens is UV stabilized clear plastic (polycarbonate, acrylic, or other approved material) angled to prevent glare.
- 10) Provide a flat black UV protected coating on the sign hardware, character PCB, and appropriate lens areas.
- 11) Provide a photocell control to provide automatic dimming.

- 12) Allow an on-off flashing sequence at an adjustable rate.
- 13) Provide a sight to aim the message.
- 14) Provide a LED display color of approximately 590 nm amber.
- 15) Provide a controller that is password protected.
- 16) Provide a security device that prevents unauthorized individuals from accessing the controller.
- 17) Provide the following 3-line messages preprogrammed and available for use when the sign unit begins operation:

/KEEP/RIGHT/⇒⇒⇒/ /KEEP/LEFT/⇐⇐⇐/ /LOOSE/GRAVEL/AHEAD/ /RD WORK/NEXT/**MILES/ /TWO WAY/TRAFFIC/AHEAD/ /PAINT/CREW/AHEAD/ /REDUCE/SPEED/**MPH/ /BRIDGE/WORK/***0 FT/ /MAX/SPEED/**MPH/ /SURVEY/PARTY/AHEAD/ /MIN/SPEED/**MPH/ /ICY/BRIDGE/AHEAD/ /ONE LANE/BRIDGE/AHEAD/ /ROUGH/ROAD/AHEAD/ /MERGING/TRAFFIC/AHEAD/ /NEXT/***/MILES/ /HEAVY/TRAFFIC/AHEAD/ /SPEED/LIMIT/**MPH/ /BUMP/AHEAD/ /TWO/WAY/TRAFFIC/

*Insert numerals as directed by the Engineer. Add other messages during the project when required by the Engineer.

- 2.3 Power.
- Design solar panels to yield 10 percent or greater additional charge than sign consumption. Provide direct wiring for operation of the sign or arrow board from an external power source to provide energy backup for 21 days without sunlight and an on-board system charger with the ability to recharge completely discharged batteries in 24 hours.

3.0 CONSTRUCTION. Furnish and operate the variable message signs as designated on the plans or by the Engineer. Ensure the bottom of the message panel is a minimum of 7 feet above the roadway in urban areas and 5 feet above in rural areas when operating. Use Class I, II, or III signs on roads with a speed limit less than 55 mph. Use Class I or II signs on roads with speed limits 55 mph or greater.

Maintain the sign in proper working order, including repair of any damage done by others, until completion of the project. When the sign becomes inoperative, immediately repair or replace the sign. Repetitive problems with the same unit will be cause for rejection and replacement.

Use only project related messages and messages directed by the Engineer, unnecessary messages lessen the impact of the sign. Ensure the message is displayed in either one or 2 phases with each phase having no more than 3 lines of text. When no message is needed, but it is necessary to know if the sign is operable, flash only a pixel.

When the sign is not needed, move it outside the clear zone or where the Engineer directs. Variable Message Signs are the property of the Contractor and shall be removed from the project when no longer needed. The Department will not assume ownership of these signs.

4.0 MEASUREMENT. The final quantity of Variable Message Sign will be

1I

the actual number of individual signs acceptably furnished and operated during the project. The Department will not measure signs replaced due to damage or rejection.

5.0 PAYMENT. The Department will pay for the Variable Message Signs at the unit price each. The Department will not pay for signs replaced due to damage or rejection. Payment is full compensation for furnishing all materials, labor, equipment, and service necessary to, operate, move, repair, and maintain or replace the variable message signs. The Department will make payment for the completed and accepted quantities under the following:

CodePay Item02671Portable Changeable Message Sign

Effective June 15, 2012

Pay Unit

Each

SPECIAL NOTE FOR BARCODE LABEL ON PERMANENT SIGNS

1.0 DESCRIPTION. Install barcode label on sheeting signs. Section references herein are to the Department's Standard Specifications for Road and Bridge Construction, current edition.

2.0 MATERIALS. The Department will provide the Contractor with a 2 inch x 1 inch foil barcode label for each permanent sheeting sign. A unique number will be assigned to each barcode label.

The Contractor shall contact the Operations and Pavement Management Branch in the Division of Maintenance at (502) 564-4556 to obtain the barcode labels.

3.0 CONSTRUCTION. Apply foil barcode label in the lower right quadrant of the sign back. Signs where the bottom edge is not parallel to the ground, the lowest corner of the sign shall serve as the location to place the barcode label. The barcode label shall be placed no less than one-inch and no more than three inches from any edge of the sign. The barcode must be placed so that the sign post does not cover the barcode label.

Barcodes shall be applied in an indoor setting with a minimum air temperature of 50°F or higher. Prior to application of the barcode label, the back of the sign must be clean and free of dust, oil, etc. If the sign is not clean, an alcohol swab shall be used to clean the area. The area must be allowed to dry prior to placement of the barcode label.

Data for each sign shall include the barcode number, MUTCD reference number, sheeting manufacturer, sheeting type, manufacture date, color of primary reflective surface, installation date, latitude and longitude using the North American Datum of 1983 (NAD83) or the State Plane Coordinates using an x and y ordinate of the installed location.

Data should be provided electronically on the TC 71-229 Sign Details Information and TC 71-230 Sign Assembly Information forms. The Contractor may choose to present the data in a different format provided that the information submitted to the Department is equivalent to the information required on the Department TC forms. The forms must be submitted in electronic format regardless of which type of form is used. The Department will not accept PDF or handwritten forms. These completed forms must be submitted to the Department prior to final inspection of the signs. The Department will not issue formal acceptance for the project until the TC 71-229 and TC-230 electronic forms are completed for all signs and sign assemblies on the project.

4.0 MEASUREMENT. The Department will measure all work required for the installation of the barcode label and all work associated with completion and submission of the sign inventory data (TC 71-229 and TC 71-230).

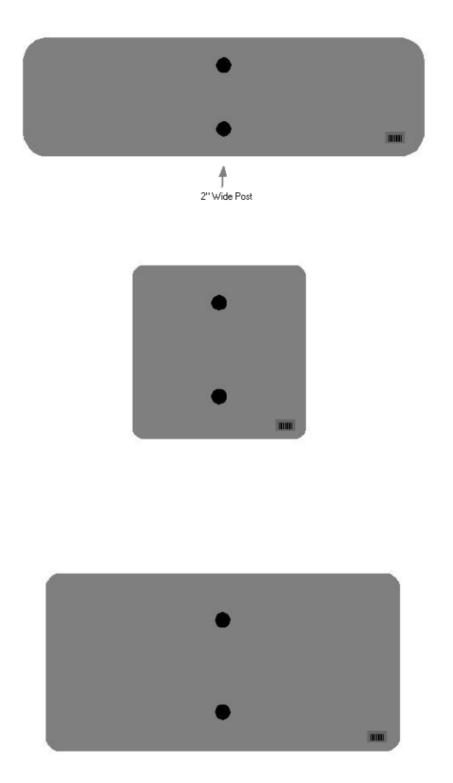
The installation of the permanent sign will be measured in accordance to Section 715.

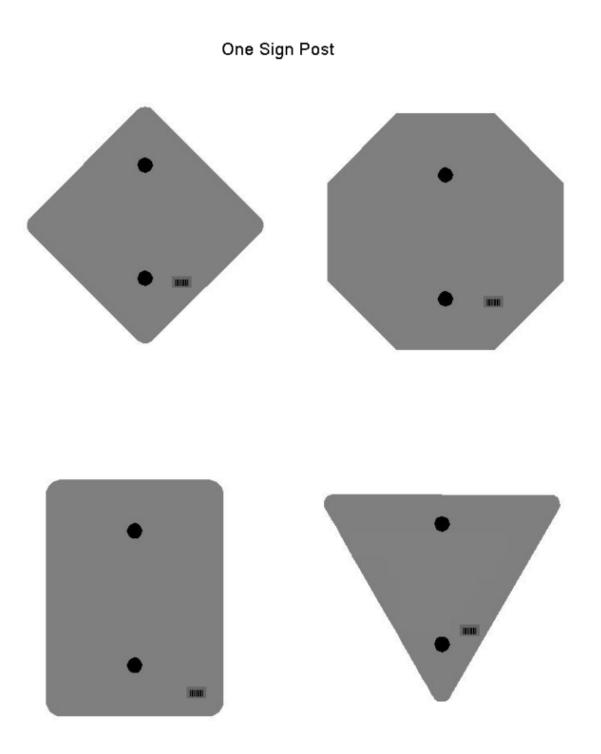
5.0 PAYMENT. The Department will make payment for the completed and accepted quantities under the following:

Code	Pay Item	Pay Unit
24631EC	Barcode Sign Inventory	Each

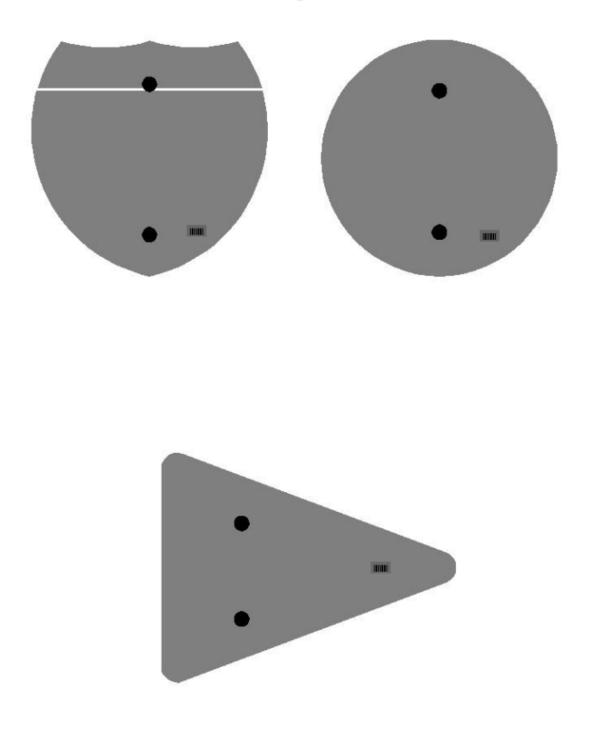
The Department will not make payment for this item until all barcodes are installed and sign inventory is complete on every permanent sign installed on the project. The Department will make payment for installation of the permanent sign in accordance to Section 715. The Department will consider payment as full compensation for all work required under this special note.

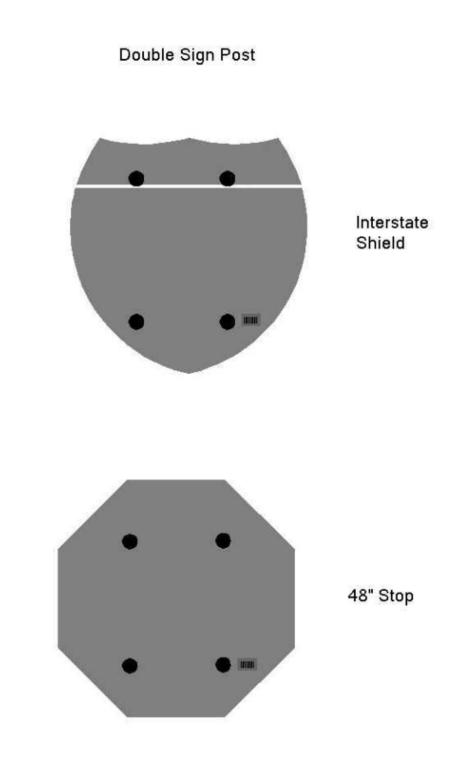
One Sign Post



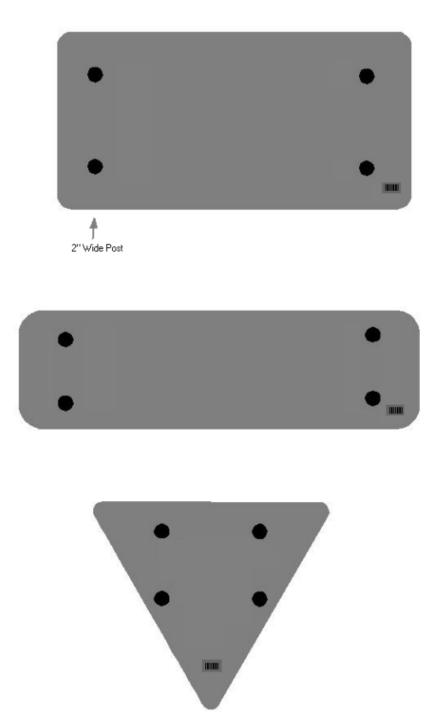


One Sign Post





2 Post Signs



SPECIAL NOTE FOR LONGITUDINAL PAVEMENT JOINT ADHESIVE

1. DESCRIPTION. This specification covers the requirements and practices for applying an asphalt adhesive material to the longitudinal joint of the surface course of an asphalt pavement. Apply the adhesive to the face of longitudinal joint between driving lanes for the first lane paved. Then, place and compact the adjacent lane against the treated face to produce a strong, durable, waterproof longitudinal joint.

2. MATERIALS, EQUIPMENT, AND PERSONNEL.

2.1 Joint Adhesive. Provide material conforming to Subsection 2.1.1.

2.1.1 Provide an adhesive conforming to the following requirements:

Property	Specification	Test Procedure
Viscosity, 400 ° F (Pa·s)	4.0 - 10.0	ASTM D 4402
Cone Penetration, 77 ° F	60 - 100	ASTM D 5329
Flow, 140 ° F (mm)	5.0 max.	ASTM D 5329
Resilience, 77 ° F (%)	30 min.	ASTM D 5329
Ductility, 77 ° F (cm)	30.0 min.	ASTM D 113
Ductility, 39 ° F (cm)	30.0 min.	ASTM D 113
Tensile Adhesion, 77 ° F (%)	500 min.	ASTM D 5329, Type II
Softening Point, ° F	171 min.	AASHTO T 53
Asphalt Compatibility	Pass	ASTM D 5329

Ensure the temperature of the pavement joint adhesive is between 380 and 410 $^{\circ}$ F when the material is extruded in a 0.125-inch-thick band over the entire face of the longitudinal joint.

2.2. Equipment.

2.2.1 Melter Kettle. Provide an oil-jacketed, double-boiler, melter kettle equipped with any needed agitation and recirculating systems.

2.2.2 Applicator System. Provide a pressure-feed-wand applicator system with an applicator shoe attached.

2.3 Personnel. Ensure a technical representative from the manufacturer of the pavement joint adhesive is present during the initial construction activities and available upon the request of the Engineer.

3. CONSTRUCTION.

3.1 Surface Preparation. Prior to the application of the pavement joint adhesive, ensure the face of the longitudinal joint is thoroughly dry and free from dust or any other debris that would inhibit adhesion. Clean the joint face by the use of compressed air.

Ensure this preparation process occurs shortly before application to prevent the return of debris on the joint face.

3.2 Pavement Joint Adhesive Application. Ensure the ambient temperature is a minimum of 40 $^{\circ}$ F during the application of the pavement joint adhesive. Prior to applying the adhesive, demonstrate competence in applying the adhesive according to this note to the satisfaction of the Engineer. Heat the adhesive in the melter kettle to the specified temperature range. Pump the adhesive from the melter kettle through the wand onto the vertical face of the cold joint. Apply the adhesive in a continuous band over the entire face of the longitudinal joint. Do not use excessive material in either thickness or location. Ensure the edge of the extruded adhesive material is flush with the surface of the pavement. Then, place and compact the adjacent lane against the joint face. Remove any excessive material extruded from the joint after compaction (a small line of material may remain).

3.3 Pavement Joint Adhesive Certification. Furnish the joint adhesive's certification to the Engineer stating the material conforms to all requirements herein prior to use.

3.4 Sampling and Testing. The Department will require a random sample of pavement joint adhesive from each manufacturer's lot of material. Extrude two 5 lb. samples of the heated material and forward the sample to the Division of Materials for testing. Reynolds oven bags, turkey size, placed inside small cardboard boxes or cement cylinder molds have been found suitable. Ensure the product temperature is 400°F or below at the time of sampling.

- 4. MEASUREMENT. The Department will measure the quantity of Pavement Joint Adhesive in linear feet. The Department will not measure for payment any extra materials, labor, methods, equipment, or construction techniques used to satisfy the requirements of this note. The Department will not measure for payment any trial applications of Pavement Joint Adhesive, the cleaning of the joint face, or furnishing and placing the adhesive. The Department will consider all such items incidental to the Pavement Joint Adhesive.
- 5. PAYMENT. The Department will pay for the Pavement Joint Adhesive at the Contract unit bid price and apply an adjustment for each manufacturer's lot of material based on the degree of compliance as defined in the following schedule. When a sample fails on two or more tests, the Department may add the deductions, but the total deduction will not exceed 100 percent.

11N

Pavement Joint	Adhesive l	Price Ad	justment	Schedul	e	
Test	Specification	100% Pay	90% Pay	80% Pay	50% Pay	0% Pay
Joint A	Adhesive Referen	ced in Subse	ection 2.1.1			
Viscosity, 400 ° F (Pa•s)			3.0-3.4	2.5-2.9	2.0-2.4	≤1.9
ASTM D 3236	4.0-10.0	3.5-10.5	10.6-11.0	11.1-11.5	11.6-12.0	≥ 12.1
Cone Penetration, 77 ° F			54-56	51-53	48-50	≤47
ASTM D 5329	60-100	57-103	104-106	107-109	110-112	≥113
Flow, 140 ° F (mm) ASTM D 5329	≤ 5.0	≤ 5.5	5.6-6.0	6.1-6.5	6.6-7.0	≥ 7.1
Resilience, 77 ° F (%) ASTM D 5329	≥ 30	≥ 28	26-27	24-25	22-23	≤21
Tensile Adhesion, 77 ° F (%) ASTM D 5329	≥ 500	≥490	480-489	470-479	460-469	≤ 459
Softening Point, °F AASHTO T 53	≥ 171	≥169	166-168	163-165	160-162	≤159
Ductility, 77 ° F (cm) ASTM D 113	≥ 30.0	≥ 29.0	28.0-28.9	27.0-27.9	26.0-26.9	≤ 25.9
Ductility, 39 ° F (cm) ASTM D 113	≥ 30.0	≥ 29.0	28.0-28.9	27.0-27.9	26.0-26.9	≤ 25.9

<u>Code</u> 20071EC Pay Item Joint Adhesive

<u>Pay Unit</u> Linear Foot

May 7, 2014

PART III

EMPLOYMENT, WAGE AND RECORD REQUIREMENTS

REQUIRED CONTRACT PROVISIONS FEDERAL-AID CONSTRUCTION CONTRACTS

- I. General
- II. Nondiscrimination
- III. Nonsegregated Facilities
- IV. Davis-Bacon and Related Act Provisions
- V. Contract Work Hours and Safety Standards Act Provisions
- VI. Subletting or Assigning the Contract
- VII. Safety: Accident Prevention
- VIII. False Statements Concerning Highway Projects
- IMPlementation of Clean Air Act and Federal Water Pollution Control Act
 Compliance with Governmentwide Suspension and
- X. Compliance with Governmentwide Suspension and Debarment Requirements
- XI. Certification Regarding Use of Contract Funds for Lobbying

ATTACHMENTS

A. Employment and Materials Preference for Appalachian Development Highway System or Appalachian Local Access Road Contracts (included in Appalachian contracts only)

I. GENERAL

1. Form FHWA-1273 must be physically incorporated in each construction contract funded under Title 23 (excluding emergency contracts solely intended for debris removal). The contractor (or subcontractor) must insert this form in each subcontract and further require its inclusion in all lower tier subcontracts (excluding purchase orders, rental agreements and other agreements for supplies or services).

The applicable requirements of Form FHWA-1273 are incorporated by reference for work done under any purchase order, rental agreement or agreement for other services. The prime contractor shall be responsible for compliance by any subcontractor, lower-tier subcontractor or service provider.

Form FHWA-1273 must be included in all Federal-aid designbuild contracts, in all subcontracts and in lower tier subcontracts (excluding subcontracts for design services, purchase orders, rental agreements and other agreements for supplies or services). The design-builder shall be responsible for compliance by any subcontractor, lower-tier subcontractor or service provider.

Contracting agencies may reference Form FHWA-1273 in bid proposal or request for proposal documents, however, the Form FHWA-1273 must be physically incorporated (not referenced) in all contracts, subcontracts and lower-tier subcontracts (excluding purchase orders, rental agreements and other agreements for supplies or services related to a construction contract).

2. Subject to the applicability criteria noted in the following sections, these contract provisions shall apply to all work performed on the contract by the contractor's own organization and with the assistance of workers under the contractor's immediate superintendence and to all work performed on the contract by piecework, station work, or by subcontract.

3. A breach of any of the stipulations contained in these Required Contract Provisions may be sufficient grounds for withholding of progress payments, withholding of final payment, termination of the contract, suspension / debarment or any other action determined to be appropriate by the contracting agency and FHWA.

4. Selection of Labor: During the performance of this contract, the contractor shall not use convict labor for any purpose within the limits of a construction project on a Federal-aid highway unless it is labor performed by convicts who are on parole, supervised release, or probation. The term Federal-aid highway does not include roadways functionally classified as local roads or rural minor collectors.

II. NONDISCRIMINATION

The provisions of this section related to 23 CFR Part 230 are applicable to all Federal-aid construction contracts and to all related construction subcontracts of \$10,000 or more. The provisions of 23 CFR Part 230 are not applicable to material supply, engineering, or architectural service contracts.

In addition, the contractor and all subcontractors must comply with the following policies: Executive Order 11246, 41 CFR 60, 29 CFR 1625-1627, Title 23 USC Section 140, the Rehabilitation Act of 1973, as amended (29 USC 794), Title VI of the Civil Rights Act of 1964, as amended, and related regulations including 49 CFR Parts 21, 26 and 27; and 23 CFR Parts 200, 230, and 633.

The contractor and all subcontractors must comply with: the requirements of the Equal Opportunity Clause in 41 CFR 60-1.4(b) and, for all construction contracts exceeding \$10,000, the Standard Federal Equal Employment Opportunity Construction Contract Specifications in 41 CFR 60-4.3.

Note: The U.S. Department of Labor has exclusive authority to determine compliance with Executive Order 11246 and the policies of the Secretary of Labor including 41 CFR 60, and 29 CFR 1625-1627. The contracting agency and the FHWA have the authority and the responsibility to ensure compliance with Title 23 USC Section 140, the Rehabilitation Act of 1973, as amended (29 USC 794), and Title VI of the Civil Rights Act of 1964, as amended, and related regulations including 49 CFR Parts 21, 26 and 27; and 23 CFR Parts 200, 230, and 633.

The following provision is adopted from 23 CFR 230, Appendix A, with appropriate revisions to conform to the U.S. Department of Labor (US DOL) and FHWA requirements.

1. Equal Employment Opportunity: Equal employment opportunity (EEO) requirements not to discriminate and to take affirmative action to assure equal opportunity as set forth under laws, executive orders, rules, regulations (28 CFR 35, 29 CFR 1630, 29 CFR 1625-1627, 41 CFR 60 and 49 CFR 27) and orders of the Secretary of Labor as modified by the provisions prescribed herein, and imposed pursuant to 23 U.S.C. 140 shall constitute the EEO and specific affirmative action standards for the contractor's project activities under

this contract. The provisions of the Americans with Disabilities Act of 1990 (42 U.S.C. 12101 et seq.) set forth under 28 CFR 35 and 29 CFR 1630 are incorporated by reference in this contract. In the execution of this contract, the contractor agrees to comply with the following minimum specific requirement activities of EEO:

a. The contractor will work with the contracting agency and the Federal Government to ensure that it has made every good faith effort to provide equal opportunity with respect to all of its terms and conditions of employment and in their review of activities under the contract.

b. The contractor will accept as its operating policy the following statement:

"It is the policy of this Company to assure that applicants are employed, and that employees are treated during employment, without regard to their race, religion, sex, color, national origin, age or disability. Such action shall include: employment, upgrading, demotion, or transfer; recruitment or recruitment advertising; layoff or termination; rates of pay or other forms of compensation; and selection for training, including apprenticeship, pre-apprenticeship, and/or on-thejob training."

2. EEO Officer: The contractor will designate and make known to the contracting officers an EEO Officer who will have the responsibility for and must be capable of effectively administering and promoting an active EEO program and who must be assigned adequate authority and responsibility to do so.

3. Dissemination of Policy: All members of the contractor's staff who are authorized to hire, supervise, promote, and discharge employees, or who recommend such action, or who are substantially involved in such action, will be made fully cognizant of, and will implement, the contractor's EEO policy and contractual responsibilities to provide EEO in each grade and classification of employment. To ensure that the above agreement will be met, the following actions will be taken as a minimum:

a. Periodic meetings of supervisory and personnel office employees will be conducted before the start of work and then not less often than once every six months, at which time the contractor's EEO policy and its implementation will be reviewed and explained. The meetings will be conducted by the EEO Officer.

b. All new supervisory or personnel office employees will be given a thorough indoctrination by the EEO Officer, covering all major aspects of the contractor's EEO obligations within thirty days following their reporting for duty with the contractor.

c. All personnel who are engaged in direct recruitment for the project will be instructed by the EEO Officer in the contractor's procedures for locating and hiring minorities and women.

d. Notices and posters setting forth the contractor's EEO policy will be placed in areas readily accessible to employees, applicants for employment and potential employees.

e. The contractor's EEO policy and the procedures to implement such policy will be brought to the attention of employees by means of meetings, employee handbooks, or other appropriate means.

4. Recruitment: When advertising for employees, the contractor will include in all advertisements for employees the notation: "An Equal Opportunity Employer." All such advertisements will be placed in publications having a large circulation among minorities and women in the area from which the project work force would normally be derived.

a. The contractor will, unless precluded by a valid bargaining agreement, conduct systematic and direct recruitment through public and private employee referral sources likely to yield qualified minorities and women. To meet this requirement, the contractor will identify sources of potential minority group employees, and establish with such identified sources procedures whereby minority and women applicants may be referred to the contractor for employment consideration.

b. In the event the contractor has a valid bargaining agreement providing for exclusive hiring hall referrals, the contractor is expected to observe the provisions of that agreement to the extent that the system meets the contractor's compliance with EEO contract provisions. Where implementation of such an agreement has the effect of discriminating against minorities or women, or obligates the contractor to do the same, such implementation violates Federal nondiscrimination provisions.

c. The contractor will encourage its present employees to refer minorities and women as applicants for employment. Information and procedures with regard to referring such applicants will be discussed with employees.

5. Personnel Actions: Wages, working conditions, and employee benefits shall be established and administered, and personnel actions of every type, including hiring, upgrading, promotion, transfer, demotion, layoff, and termination, shall be taken without regard to race, color, religion, sex, national origin, age or disability. The following procedures shall be followed:

a. The contractor will conduct periodic inspections of project sites to insure that working conditions and employee facilities do not indicate discriminatory treatment of project site personnel.

b. The contractor will periodically evaluate the spread of wages paid within each classification to determine any evidence of discriminatory wage practices.

c. The contractor will periodically review selected personnel actions in depth to determine whether there is evidence of discrimination. Where evidence is found, the contractor will promptly take corrective action. If the review indicates that the discrimination may extend beyond the actions reviewed, such corrective action shall include all affected persons.

d. The contractor will promptly investigate all complaints of alleged discrimination made to the contractor in connection with its obligations under this contract, will attempt to resolve such complaints, and will take appropriate corrective action within a reasonable time. If the investigation indicates that the discrimination may affect persons other than the complainant, such corrective action shall include such other persons. Upon completion of each investigation, the contractor will inform every complainant of all of their avenues of appeal.

6. Training and Promotion:

a. The contractor will assist in locating, qualifying, and increasing the skills of minorities and women who are

applicants for employment or current employees. Such efforts should be aimed at developing full journey level status employees in the type of trade or job classification involved.

b. Consistent with the contractor's work force requirements and as permissible under Federal and State regulations, the contractor shall make full use of training programs, i.e., apprenticeship, and on-the-job training programs for the geographical area of contract performance. In the event a special provision for training is provided under this contract, this subparagraph will be superseded as indicated in the special provision. The contracting agency may reserve training positions for persons who receive welfare assistance in accordance with 23 U.S.C. 140(a).

c. The contractor will advise employees and applicants for employment of available training programs and entrance requirements for each.

d. The contractor will periodically review the training and promotion potential of employees who are minorities and women and will encourage eligible employees to apply for such training and promotion.

7. Unions: If the contractor relies in whole or in part upon unions as a source of employees, the contractor will use good faith efforts to obtain the cooperation of such unions to increase opportunities for minorities and women. Actions by the contractor, either directly or through a contractor's association acting as agent, will include the procedures set forth below:

a. The contractor will use good faith efforts to develop, in cooperation with the unions, joint training programs aimed toward qualifying more minorities and women for membership in the unions and increasing the skills of minorities and women so that they may qualify for higher paying employment.

b. The contractor will use good faith efforts to incorporate an EEO clause into each union agreement to the end that such union will be contractually bound to refer applicants without regard to their race, color, religion, sex, national origin, age or disability.

c. The contractor is to obtain information as to the referral practices and policies of the labor union except that to the extent such information is within the exclusive possession of the labor union and such labor union refuses to furnish such information to the contractor, the contractor shall so certify to the contracting agency and shall set forth what efforts have been made to obtain such information.

d. In the event the union is unable to provide the contractor with a reasonable flow of referrals within the time limit set forth in the collective bargaining agreement, the contractor will, through independent recruitment efforts, fill the employment vacancies without regard to race, color, religion, sex, national origin, age or disability; making full efforts to obtain qualified and/or qualifiable minorities and women. The failure of a union to provide sufficient referrals (even though it is obligated to provide exclusive referrals under the terms of a collective bargaining agreement) does not relieve the contractor from the requirements of this paragraph. In the event the union referral practice prevents the contractor from meeting the obligations pursuant to Executive Order 11246, as amended, and these special provisions, such contractor shall immediately notify the contracting agency.

8. Reasonable Accommodation for Applicants / Employees with Disabilities: The contractor must be familiar with the requirements for and comply with the Americans with Disabilities Act and all rules and regulations established there under. Employers must provide reasonable accommodation in all employment activities unless to do so would cause an undue hardship.

9. Selection of Subcontractors, Procurement of Materials and Leasing of Equipment: The contractor shall not discriminate on the grounds of race, color, religion, sex, national origin, age or disability in the selection and retention of subcontractors, including procurement of materials and leases of equipment. The contractor shall take all necessary and reasonable steps to ensure nondiscrimination in the administration of this contract.

a. The contractor shall notify all potential subcontractors and suppliers and lessors of their EEO obligations under this contract.

b. The contractor will use good faith efforts to ensure subcontractor compliance with their EEO obligations.

10. Assurance Required by 49 CFR 26.13(b):

a. The requirements of 49 CFR Part 26 and the State DOT's U.S. DOT-approved DBE program are incorporated by reference.

b. The contractor or subcontractor shall not discriminate on the basis of race, color, national origin, or sex in the performance of this contract. The contractor shall carry out applicable requirements of 49 CFR Part 26 in the award and administration of DOT-assisted contracts. Failure by the contractor to carry out these requirements is a material breach of this contract, which may result in the termination of this contract or such other remedy as the contracting agency deems appropriate.

11. Records and Reports: The contractor shall keep such records as necessary to document compliance with the EEO requirements. Such records shall be retained for a period of three years following the date of the final payment to the contractor for all contract work and shall be available at reasonable times and places for inspection by authorized representatives of the contracting agency and the FHWA.

a. The records kept by the contractor shall document the following:

(1) The number and work hours of minority and nonminority group members and women employed in each work classification on the project;

(2) The progress and efforts being made in cooperation with unions, when applicable, to increase employment opportunities for minorities and women; and

(3) The progress and efforts being made in locating, hiring, training, qualifying, and upgrading minorities and women;

b. The contractors and subcontractors will submit an annual report to the contracting agency each July for the duration of the project, indicating the number of minority, women, and non-minority group employees currently engaged in each work classification required by the contract work. This information is to be reported on <u>Form FHWA-1391</u>. The staffing data should represent the project work force on board in all or any part of the last payroll period preceding the end of July. If on-the-job training is being required by special provision, the contractor

will be required to collect and report training data. The employment data should reflect the work force on board during all or any part of the last payroll period preceding the end of July.

III. NONSEGREGATED FACILITIES

This provision is applicable to all Federal-aid construction contracts and to all related construction subcontracts of \$10,000 or more.

The contractor must ensure that facilities provided for employees are provided in such a manner that segregation on the basis of race, color, religion, sex, or national origin cannot result. The contractor may neither require such segregated use by written or oral policies nor tolerate such use by employee custom. The contractor's obligation extends further to ensure that its employees are not assigned to perform their services at any location, under the contractor's control, where the facilities are segregated. The term "facilities" includes waiting rooms, work areas, restaurants and other eating areas, time clocks, restrooms, washrooms, locker rooms, and other storage or dressing areas, parking lots, drinking fountains, recreation or entertainment areas, transportation, and housing provided for employees. The contractor shall provide separate or single-user restrooms and necessary dressing or sleeping areas to assure privacy between sexes.

IV. DAVIS-BACON AND RELATED ACT PROVISIONS

This section is applicable to all Federal-aid construction projects exceeding \$2,000 and to all related subcontracts and lower-tier subcontracts (regardless of subcontract size). The requirements apply to all projects located within the right-ofway of a roadway that is functionally classified as Federal-aid highway. This excludes roadways functionally classified as local roads or rural minor collectors, which are exempt. Contracting agencies may elect to apply these requirements to other projects.

The following provisions are from the U.S. Department of Labor regulations in 29 CFR 5.5 "Contract provisions and related matters" with minor revisions to conform to the FHWA-1273 format and FHWA program requirements.

1. Minimum wages

a. All laborers and mechanics employed or working upon the site of the work, will be paid unconditionally and not less often than once a week, and without subsequent deduction or rebate on any account (except such payroll deductions as are permitted by regulations issued by the Secretary of Labor under the Copeland Act (29 CFR part 3)), the full amount of wages and bona fide fringe benefits (or cash equivalents thereof) due at time of payment computed at rates not less than those contained in the wage determination of the Secretary of Labor which is attached hereto and made a part hereof, regardless of any contractual relationship which may be alleged to exist between the contractor and such laborers and mechanics.

Contributions made or costs reasonably anticipated for bona fide fringe benefits under section 1(b)(2) of the Davis-Bacon Act on behalf of laborers or mechanics are considered wages paid to such laborers or mechanics, subject to the provisions of paragraph 1.d. of this section; also, regular contributions made or costs incurred for more than a weekly period (but not less often than quarterly) under plans, funds, or programs which cover the particular weekly period, are deemed to be constructively made or incurred during such weekly period. Such laborers and mechanics shall be paid the appropriate wage rate and fringe benefits on the wage determination for the classification of work actually performed, without regard to skill, except as provided in 29 CFR 5.5(a)(4). Laborers or mechanics performing work in more than one classification may be compensated at the rate specified for each classification for the time actually worked therein: Provided, That the employer's payroll records accurately set forth the time spent in each classification in which work is performed. The wage determination (including any additional classification and wage rates conformed under paragraph 1.b. of this section) and the Davis-Bacon poster (WH-1321) shall be posted at all times by the contractor and its subcontractors at the site of the work in a prominent and accessible place where it can be easily seen by the workers.

b.(1) The contracting officer shall require that any class of laborers or mechanics, including helpers, which is not listed in the wage determination and which is to be employed under the contract shall be classified in conformance with the wage determination. The contracting officer shall approve an additional classification and wage rate and fringe benefits therefore only when the following criteria have been met:

(i) The work to be performed by the classification requested is not performed by a classification in the wage determination; and

(ii) The classification is utilized in the area by the construction industry; and

(iii) The proposed wage rate, including any bona fide fringe benefits, bears a reasonable relationship to the wage rates contained in the wage determination.

(2) If the contractor and the laborers and mechanics to be employed in the classification (if known), or their representatives, and the contracting officer agree on the classification and wage rate (including the amount designated for fringe benefits where appropriate), a report of the action taken shall be sent by the contracting officer to the Administrator of the Wage and Hour Division, Employment Standards Administration, U.S. Department of Labor, Washington, DC 20210. The Administrator, or an authorized representative, will approve, modify, or disapprove every additional classification action within 30 days of receipt and so advise the contracting officer or will notify the contracting officer within the 30-day period that additional time is necessary.

(3) In the event the contractor, the laborers or mechanics to be employed in the classification or their representatives, and the contracting officer do not agree on the proposed classification and wage rate (including the amount designated for fringe benefits, where appropriate), the contracting officer shall refer the questions, including the views of all interested parties and the recommendation of the contracting officer, to the Wage and Hour Administrator for determination. The Wage and Hour Administrator, or an authorized representative, will issue a determination within 30 days of receipt and so advise the contracting officer or

will notify the contracting officer within the 30-day period that additional time is necessary.

(4) The wage rate (including fringe benefits where appropriate) determined pursuant to paragraphs 1.b.(2) or 1.b.(3) of this section, shall be paid to all workers performing work in the classification under this contract from the first day on which work is performed in the classification.

c. Whenever the minimum wage rate prescribed in the contract for a class of laborers or mechanics includes a fringe benefit which is not expressed as an hourly rate, the contractor shall either pay the benefit as stated in the wage determination or shall pay another bona fide fringe benefit or an hourly cash equivalent thereof.

d. If the contractor does not make payments to a trustee or other third person, the contractor may consider as part of the wages of any laborer or mechanic the amount of any costs reasonably anticipated in providing bona fide fringe benefits under a plan or program, Provided, That the Secretary of Labor has found, upon the written request of the contractor, that the applicable standards of the Davis-Bacon Act have been met. The Secretary of Labor may require the contractor to set aside in a separate account assets for the meeting of obligations under the plan or program.

2. Withholding

The contracting agency shall upon its own action or upon written request of an authorized representative of the Department of Labor, withhold or cause to be withheld from the contractor under this contract, or any other Federal contract with the same prime contractor, or any other federallyassisted contract subject to Davis-Bacon prevailing wage requirements, which is held by the same prime contractor, so much of the accrued payments or advances as may be considered necessary to pay laborers and mechanics, including apprentices, trainees, and helpers, employed by the contractor or any subcontractor the full amount of wages required by the contract. In the event of failure to pay any laborer or mechanic, including any apprentice, trainee, or helper, employed or working on the site of the work, all or part of the wages required by the contract, the contracting agency may, after written notice to the contractor, take such action as may be necessary to cause the suspension of any further payment, advance, or guarantee of funds until such violations have ceased.

3. Payrolls and basic records

a. Payrolls and basic records relating thereto shall be maintained by the contractor during the course of the work and preserved for a period of three years thereafter for all laborers and mechanics working at the site of the work. Such records shall contain the name, address, and social security number of each such worker, his or her correct classification, hourly rates of wages paid (including rates of contributions or costs anticipated for bona fide fringe benefits or cash equivalents thereof of the types described in section 1(b)(2)(B) of the Davis-Bacon Act), daily and weekly number of hours worked, deductions made and actual wages paid. Whenever the Secretary of Labor has found under 29 CFR 5.5(a)(1)(iv) that the wages of any laborer or mechanic include the amount of any costs reasonably anticipated in providing benefits under a plan or program described in section 1(b)(2)(B) of the Davis-

Bacon Act, the contractor shall maintain records which show that the commitment to provide such benefits is enforceable, that the plan or program is financially responsible, and that the plan or program has been communicated in writing to the laborers or mechanics affected, and records which show the costs anticipated or the actual cost incurred in providing such benefits. Contractors employing apprentices or trainees under approved programs shall maintain written evidence of the registration of apprenticeship programs and certification of trainee programs, the registration of the apprentices and trainees, and the ratios and wage rates prescribed in the applicable programs.

b.(1) The contractor shall submit weekly for each week in which any contract work is performed a copy of all payrolls to the contracting agency. The payrolls submitted shall set out accurately and completely all of the information required to be maintained under 29 CFR 5.5(a)(3)(i), except that full social security numbers and home addresses shall not be included on weekly transmittals. Instead the payrolls shall only need to include an individually identifying number for each employee (e.g., the last four digits of the employee's social security number). The required weekly payroll information may be submitted in any form desired. Optional Form WH-347 is available for this purpose from the Wage and Hour Division Web site at http://www.dol.gov/esa/whd/forms/wh347instr.htm or its successor site. The prime contractor is responsible for the submission of copies of payrolls by all subcontractors. Contractors and subcontractors shall maintain the full social security number and current address of each covered worker, and shall provide them upon request to the contracting agency for transmission to the State DOT, the FHWA or the Wage and Hour Division of the Department of Labor for purposes of an investigation or audit of compliance with prevailing wage requirements. It is not a violation of this section for a prime contractor to require a subcontractor to provide addresses and social security numbers to the prime contractor for its own records, without weekly submission to the contracting agency...

(2) Each payroll submitted shall be accompanied by a "Statement of Compliance," signed by the contractor or subcontractor or his or her agent who pays or supervises the payment of the persons employed under the contract and shall certify the following:

(i) That the payroll for the payroll period contains the information required to be provided under §5.5 (a)(3)(ii) of Regulations, 29 CFR part 5, the appropriate information is being maintained under §5.5 (a)(3)(i) of Regulations, 29 CFR part 5, and that such information is correct and complete;

(ii) That each laborer or mechanic (including each helper, apprentice, and trainee) employed on the contract during the payroll period has been paid the full weekly wages earned, without rebate, either directly or indirectly, and that no deductions have been made either directly or indirectly from the full wages earned, other than permissible deductions as set forth in Regulations, 29 CFR part 3;

(iii) That each laborer or mechanic has been paid not less than the applicable wage rates and fringe benefits or cash equivalents for the classification of work performed, as specified in the applicable wage determination incorporated into the contract. (3) The weekly submission of a properly executed certification set forth on the reverse side of Optional Form WH–347 shall satisfy the requirement for submission of the "Statement of Compliance" required by paragraph 3.b.(2) of this section.

(4) The falsification of any of the above certifications may subject the contractor or subcontractor to civil or criminal prosecution under section 1001 of title 18 and section 231 of title 31 of the United States Code.

c. The contractor or subcontractor shall make the records required under paragraph 3.a. of this section available for inspection, copying, or transcription by authorized representatives of the contracting agency, the State DOT, the FHWA, or the Department of Labor, and shall permit such representatives to interview employees during working hours on the job. If the contractor or subcontractor fails to submit the required records or to make them available, the FHWA may, after written notice to the contractor, the contracting agency or the State DOT, take such action as may be necessary to cause the suspension of any further payment, advance, or guarantee of funds. Furthermore, failure to submit the required records upon request or to make such records available may be grounds for debarment action pursuant to 29 CFR 5.12.

4. Apprentices and trainees

a. Apprentices (programs of the USDOL).

Apprentices will be permitted to work at less than the predetermined rate for the work they performed when they are employed pursuant to and individually registered in a bona fide apprenticeship program registered with the U.S. Department of Labor, Employment and Training Administration, Office of Apprenticeship Training, Employer and Labor Services, or with a State Apprenticeship Agency recognized by the Office, or if a person is employed in his or her first 90 days of probationary employment as an apprentice in such an apprenticeship program, who is not individually registered in the program, but who has been certified by the Office of Apprenticeship Training, Employer and Labor Services or a State Apprenticeship Agency (where appropriate) to be eligible for probationary employment as an apprentice.

The allowable ratio of apprentices to journeymen on the job site in any craft classification shall not be greater than the ratio permitted to the contractor as to the entire work force under the registered program. Any worker listed on a payroll at an apprentice wage rate, who is not registered or otherwise employed as stated above, shall be paid not less than the applicable wage rate on the wage determination for the classification of work actually performed. In addition, any apprentice performing work on the job site in excess of the ratio permitted under the registered program shall be paid not less than the applicable wage rate on the wage determination for the work actually performed. Where a contractor is performing construction on a project in a locality other than that in which its program is registered, the ratios and wage rates (expressed in percentages of the journeyman's hourly rate) specified in the contractor's or subcontractor's registered program shall be observed.

Every apprentice must be paid at not less than the rate specified in the registered program for the apprentice's level of progress, expressed as a percentage of the journeymen hourly rate specified in the applicable wage determination. Apprentices shall be paid fringe benefits in accordance with the provisions of the apprenticeship program. If the apprenticeship program does not specify fringe benefits, apprentices must be paid the full amount of fringe benefits listed on the wage determination for the applicable classification. If the Administrator determines that a different practice prevails for the applicable apprentice classification, fringes shall be paid in accordance with that determination.

In the event the Office of Apprenticeship Training, Employer and Labor Services, or a State Apprenticeship Agency recognized by the Office, withdraws approval of an apprenticeship program, the contractor will no longer be permitted to utilize apprentices at less than the applicable predetermined rate for the work performed until an acceptable program is approved.

b. Trainees (programs of the USDOL).

Except as provided in 29 CFR 5.16, trainees will not be permitted to work at less than the predetermined rate for the work performed unless they are employed pursuant to and individually registered in a program which has received prior approval, evidenced by formal certification by the U.S. Department of Labor, Employment and Training Administration.

The ratio of trainees to journeymen on the job site shall not be greater than permitted under the plan approved by the Employment and Training Administration.

Every trainee must be paid at not less than the rate specified in the approved program for the trainee's level of progress, expressed as a percentage of the journeyman hourly rate specified in the applicable wage determination. Trainees shall be paid fringe benefits in accordance with the provisions of the trainee program. If the trainee program does not mention fringe benefits, trainees shall be paid the full amount of fringe benefits listed on the wage determination unless the Administrator of the Wage and Hour Division determines that there is an apprenticeship program associated with the corresponding journeyman wage rate on the wage determination which provides for less than full fringe benefits for apprentices. Any employee listed on the payroll at a trainee rate who is not registered and participating in a training plan approved by the Employment and Training Administration shall be paid not less than the applicable wage rate on the wage determination for the classification of work actually performed. In addition, any trainee performing work on the job site in excess of the ratio permitted under the registered program shall be paid not less than the applicable wage rate on the wage determination for the work actually performed.

In the event the Employment and Training Administration withdraws approval of a training program, the contractor will no longer be permitted to utilize trainees at less than the applicable predetermined rate for the work performed until an acceptable program is approved.

c. Equal employment opportunity. The utilization of apprentices, trainees and journeymen under this part shall be in conformity with the equal employment opportunity requirements of Executive Order 11246, as amended, and 29 CFR part 30. d. Apprentices and Trainees (programs of the U.S. DOT).

Apprentices and trainees working under apprenticeship and skill training programs which have been certified by the Secretary of Transportation as promoting EEO in connection with Federal-aid highway construction programs are not subject to the requirements of paragraph 4 of this Section IV. The straight time hourly wage rates for apprentices and trainees under such programs will be established by the particular programs. The ratio of apprentices and trainees to journeymen shall not be greater than permitted by the terms of the particular program.

5. Compliance with Copeland Act requirements. The contractor shall comply with the requirements of 29 CFR part 3, which are incorporated by reference in this contract.

6. Subcontracts. The contractor or subcontractor shall insert Form FHWA-1273 in any subcontracts and also require the subcontractors to include Form FHWA-1273 in any lower tier subcontracts. The prime contractor shall be responsible for the compliance by any subcontractor or lower tier subcontractor with all the contract clauses in 29 CFR 5.5.

7. Contract termination: debarment. A breach of the contract clauses in 29 CFR 5.5 may be grounds for termination of the contract, and for debarment as a contractor and a subcontractor as provided in 29 CFR 5.12.

8. Compliance with Davis-Bacon and Related Act requirements. All rulings and interpretations of the Davis-Bacon and Related Acts contained in 29 CFR parts 1, 3, and 5 are herein incorporated by reference in this contract.

9. Disputes concerning labor standards. Disputes arising out of the labor standards provisions of this contract shall not be subject to the general disputes clause of this contract. Such disputes shall be resolved in accordance with the procedures of the Department of Labor set forth in 29 CFR parts 5, 6, and 7. Disputes within the meaning of this clause include disputes between the contractor (or any of its subcontractors) and the contracting agency, the U.S. Department of Labor, or the employees or their representatives.

10. Certification of eligibility.

a. By entering into this contract, the contractor certifies that neither it (nor he or she) nor any person or firm who has an interest in the contractor's firm is a person or firm ineligible to be awarded Government contracts by virtue of section 3(a) of the Davis-Bacon Act or 29 CFR 5.12(a)(1).

b. No part of this contract shall be subcontracted to any person or firm ineligible for award of a Government contract by virtue of section 3(a) of the Davis-Bacon Act or 29 CFR 5.12(a)(1).

c. The penalty for making false statements is prescribed in the U.S. Criminal Code, 18 U.S.C. 1001.

V. CONTRACT WORK HOURS AND SAFETY STANDARDS ACT

The following clauses apply to any Federal-aid construction contract in an amount in excess of \$100,000 and subject to the overtime provisions of the Contract Work Hours and Safety Standards Act. These clauses shall be inserted in addition to the clauses required by 29 CFR 5.5(a) or 29 CFR 4.6. As used in this paragraph, the terms laborers and mechanics include watchmen and guards.

1. Overtime requirements. No contractor or subcontractor contracting for any part of the contract work which may require or involve the employment of laborers or mechanics shall require or permit any such laborer or mechanic in any workweek in which he or she is employed on such work to work in excess of forty hours in such workweek unless such laborer or mechanic receives compensation at a rate not less than one and one-half times the basic rate of pay for all hours worked in excess of forty hours in such workweek.

2. Violation; liability for unpaid wages; liquidated

damages. In the event of any violation of the clause set forth in paragraph (1.) of this section, the contractor and any subcontractor responsible therefor shall be liable for the unpaid wages. In addition, such contractor and subcontractor shall be liable to the United States (in the case of work done under contract for the District of Columbia or a territory, to such District or to such territory), for liquidated damages. Such liquidated damages shall be computed with respect to each individual laborer or mechanic, including watchmen and guards, employed in violation of the clause set forth in paragraph (1.) of this section, in the sum of \$10 for each calendar day on which such individual was required or permitted to work in excess of the standard workweek of forty hours without payment of the overtime wages required by the clause set forth in paragraph (1.) of this section.

3. Withholding for unpaid wages and liquidated damages. The FHWA or the contacting agency shall upon its own action or upon written request of an authorized representative of the Department of Labor withhold or cause to be withheld, from any moneys payable on account of work performed by the contractor or subcontractor under any such contract or any other Federal contract with the same prime contractor, or any other federally-assisted contract subject to the Contract Work Hours and Safety Standards Act, which is held by the same prime contractor, such sums as may be determined to be necessary to satisfy any liabilities of such contractor or subcontractor for unpaid wages and liquidated damages as provided in the clause set forth in paragraph (2.) of this section.

4. Subcontracts. The contractor or subcontractor shall insert in any subcontracts the clauses set forth in paragraph (1.) through (4.) of this section and also a clause requiring the subcontractors to include these clauses in any lower tier subcontracts. The prime contractor shall be responsible for compliance by any subcontractor or lower tier subcontractor with the clauses set forth in paragraphs (1.) through (4.) of this section.

VI. SUBLETTING OR ASSIGNING THE CONTRACT

This provision is applicable to all Federal-aid construction contracts on the National Highway System.

1. The contractor shall perform with its own organization contract work amounting to not less than 30 percent (or a greater percentage if specified elsewhere in the contract) of the total original contract price, excluding any specialty items designated by the contracting agency. Specialty items may be performed by subcontract and the amount of any such specialty items performed may be deducted from the total original contract price before computing the amount of work required to be performed by the contractor's own organization (23 CFR 635.116).

a. The term "perform work with its own organization" refers to workers employed or leased by the prime contractor, and equipment owned or rented by the prime contractor, with or without operators. Such term does not include employees or equipment of a subcontractor or lower tier subcontractor, agents of the prime contractor, or any other assignees. The term may include payments for the costs of hiring leased employees from an employee leasing firm meeting all relevant Federal and State regulatory requirements. Leased employees may only be included in this term if the prime contractor meets all of the following conditions:

(1) the prime contractor maintains control over the supervision of the day-to-day activities of the leased employees;

(2) the prime contractor remains responsible for the quality of the work of the leased employees;

(3) the prime contractor retains all power to accept or exclude individual employees from work on the project; and

(4) the prime contractor remains ultimately responsible for the payment of predetermined minimum wages, the submission of payrolls, statements of compliance and all other Federal regulatory requirements.

b. "Specialty Items" shall be construed to be limited to work that requires highly specialized knowledge, abilities, or equipment not ordinarily available in the type of contracting organizations qualified and expected to bid or propose on the contract as a whole and in general are to be limited to minor components of the overall contract.

2. The contract amount upon which the requirements set forth in paragraph (1) of Section VI is computed includes the cost of material and manufactured products which are to be purchased or produced by the contractor under the contract provisions.

3. The contractor shall furnish (a) a competent superintendent or supervisor who is employed by the firm, has full authority to direct performance of the work in accordance with the contract requirements, and is in charge of all construction operations (regardless of who performs the work) and (b) such other of its own organizational resources (supervision, management, and engineering services) as the contracting officer determines is necessary to assure the performance of the contract.

4. No portion of the contract shall be sublet, assigned or otherwise disposed of except with the written consent of the contracting officer, or authorized representative, and such consent when given shall not be construed to relieve the contractor of any responsibility for the fulfillment of the contract. Written consent will be given only after the contracting agency has assured that each subcontract is evidenced in writing and that it contains all pertinent provisions and requirements of the prime contract.

5. The 30% self-performance requirement of paragraph (1) is not applicable to design-build contracts; however, contracting agencies may establish their own self-performance requirements.

VII. SAFETY: ACCIDENT PREVENTION

T h is p r o v i s i o n i s applicable to all Federal-aid construction contracts and to all related subcontracts.

1. In the performance of this contract the contractor shall comply with all applicable Federal, State, and local laws governing safety, health, and sanitation (23 CFR 635). The contractor shall provide all safeguards, safety devices and protective equipment and take any other needed actions as it determines, or as the contracting officer may determine, to be reasonably necessary to protect the life and health of employees on the job and the safety of the public and to protect property in connection with the performance of the work covered by the contract.

2. It is a condition of this contract, and shall be made a condition of each subcontract, which the contractor enters into pursuant to this contract, that the contractor and any subcontractor shall not permit any employee, in performance of the contract, to work in surroundings or under conditions which are unsanitary, hazardous or dangerous to his/her health or safety, as determined under construction safety and health standards (29 CFR 1926) promulgated by the Secretary of Labor, in accordance with Section 107 of the Contract Work Hours and Safety Standards Act (40 U.S.C. 3704).

3. Pursuant to 29 CFR 1926.3, it is a condition of this contract that the Secretary of Labor or authorized representative thereof, shall have right of entry to any site of contract performance to inspect or investigate the matter of compliance with the construction safety and health standards and to carry out the duties of the Secretary under Section 107 of the Contract Work Hours and Safety Standards Act (40 U.S.C.3704).

VIII. FALSE STATEMENTS CONCERNING HIGHWAY PROJECTS

T h is provision is applicable to all Federal-aid construction contracts and to all related subcontracts.

In order to assure high quality and durable construction in conformity with approved plans and specifications and a high degree of reliability on statements and representations made by engineers, contractors, suppliers, and workers on Federalaid highway projects, it is essential that all persons concerned with the project perform their functions as carefully, thoroughly, and honestly as possible. Willful falsification, distortion, or misrepresentation with respect to any facts related to the project is a violation of Federal law. To prevent any misunderstanding regarding the seriousness of these and similar acts, Form FHWA-1022 shall be posted on each Federal-aid highway project (23 CFR 635) in one or more places where it is readily available to all persons concerned with the project:

18 U.S.C. 1020 reads as follows:

"Whoever, being an officer, agent, or employee of the United States, or of any State or Territory, or whoever, whether a person, association, firm, or corporation, knowingly makes any false statement, false representation, or false report as to the character, quality, quantity, or cost of the material used or to be used, or the quantity or quality of the work performed or to be performed, or the cost thereof in connection with the submission of plans, maps, specifications, contracts, or costs of construction on any highway or related project submitted for approval to the Secretary of Transportation; or

Whoever knowingly makes any false statement, false representation, false report or false claim with respect to the character, quality, quantity, or cost of any work performed or to be performed, or materials furnished or to be furnished, in connection with the construction of any highway or related project approved by the Secretary of Transportation; or

Whoever knowingly makes any false statement or false representation as to material fact in any statement, certificate, or report submitted pursuant to provisions of the Federal-aid Roads Act approved July 1, 1916, (39 Stat. 355), as amended and supplemented;

Shall be fined under this title or imprisoned not more than 5 years or both."

IX. IMPLEMENTATION OF CLEAN AIR ACT AND FEDERAL WATER POLLUTION CONTROL ACT

This provision is applicable to all Federal-aid construction contracts and to all related subcontracts.

By submission of this bid/proposal or the execution of this contract, or subcontract, as appropriate, the bidder, proposer, Federal-aid construction contractor, or subcontractor, as appropriate, will be deemed to have stipulated as follows:

1. That any person who is or will be utilized in the performance of this contract is not prohibited from receiving an award due to a violation of Section 508 of the Clean Water Act or Section 306 of the Clean Air Act.

2. That the contractor agrees to include or cause to be included the requirements of paragraph (1) of this Section X in every subcontract, and further agrees to take such action as the contracting agency may direct as a means of enforcing such requirements.

X. CERTIFICATION REGARDING DEBARMENT, SUSPENSION, INELIGIBILITY AND VOLUNTARY EXCLUSION

This provision is applicable to all Federal-aid construction contracts, design-build contracts, subcontracts, lower-tier subcontracts, purchase orders, lease agreements, consultant contracts or any other covered transaction requiring FHWA approval or that is estimated to cost \$25,000 or more – as defined in 2 CFR Parts 180 and 1200.

1. Instructions for Certification – First Tier Participants:

a. By signing and submitting this proposal, the prospective first tier participant is providing the certification set out below.

b. The inability of a person to provide the certification set out below will not necessarily result in denial of participation in this

covered transaction. The prospective first tier participant shall submit an explanation of why it cannot provide the certification set out below. The certification or explanation will be considered in connection with the department or agency's determination whether to enter into this transaction. However, failure of the prospective first tier participant to furnish a certification or an explanation shall disqualify such a person from participation in this transaction.

c. The certification in this clause is a material representation of fact upon which reliance was placed when the contracting agency determined to enter into this transaction. If it is later determined that the prospective participant knowingly rendered an erroneous certification, in addition to other remedies available to the Federal Government, the contracting agency may terminate this transaction for cause of default.

d. The prospective first tier participant shall provide immediate written notice to the contracting agency to whom this proposal is submitted if any time the prospective first tier participant learns that its certification was erroneous when submitted or has become erroneous by reason of changed circumstances.

e. The terms "covered transaction," "debarred," "suspended," "ineligible," "participant," "person," "principal," and "voluntarily excluded," as used in this clause, are defined in 2 CFR Parts 180 and 1200. "First Tier Covered Transactions" refers to any covered transaction between a grantee or subgrantee of Federal funds and a participant (such as the prime or general contract). "Lower Tier Covered Transactions" refers to any covered transaction under a First Tier Covered Transaction (such as subcontracts). "First Tier Participant" refers to the participant who has entered into a covered transaction with a grantee or subgrantee of Federal funds (such as the prime or general contractor). "Lower Tier Participant" refers any participant who has entered into a covered transaction with a First Tier Participant or other Lower Tier Participants (such as subcontractors and suppliers).

f. The prospective first tier participant agrees by submitting this proposal that, should the proposed covered transaction be entered into, it shall not knowingly enter into any lower tier covered transaction with a person who is debarred, suspended, declared ineligible, or voluntarily excluded from participation in this covered transaction, unless authorized by the department or agency entering into this transaction.

g. The prospective first tier participant further agrees by submitting this proposal that it will include the clause titled "Certification Regarding Debarment, Suspension, Ineligibility and Voluntary Exclusion-Lower Tier Covered Transactions," provided by the department or contracting agency, entering into this covered transaction, without modification, in all lower tier covered transactions and in all solicitations for lower tier covered transactions exceeding the \$25,000 threshold.

h. A participant in a covered transaction may rely upon a certification of a prospective participant in a lower tier covered transaction that is not debarred, suspended, ineligible, or voluntarily excluded from the covered transaction, unless it knows that the certification is erroneous. A participant is responsible for ensuring that its principals are not suspended, debarred, or otherwise ineligible to participate in covered transactions. To verify the eligibility of its principals, as well as the eligibility of any lower tier prospective participants, each participant may, but is not required to, check the Excluded Parties List System website (https://www.epls.gov/), which is compiled by the General Services Administration.

i. Nothing contained in the foregoing shall be construed to require the establishment of a system of records in order to render in good faith the certification required by this clause. The knowledge and information of the prospective participant is not required to exceed that which is normally possessed by a prudent person in the ordinary course of business dealings.

j. Except for transactions authorized under paragraph (f) of these instructions, if a participant in a covered transaction knowingly enters into a lower tier covered transaction with a person who is suspended, debarred, ineligible, or voluntarily excluded from participation in this transaction, in addition to other remedies available to the Federal Government, the department or agency may terminate this transaction for cause or default.

* * * * *

2. Certification Regarding Debarment, Suspension, Ineligibility and Voluntary Exclusion – First Tier Participants:

a. The prospective first tier participant certifies to the best of its knowledge and belief, that it and its principals:

(1) Are not presently debarred, suspended, proposed for debarment, declared ineligible, or voluntarily excluded from participating in covered transactions by any Federal department or agency;

(2) Have not within a three-year period preceding this proposal been convicted of or had a civil judgment rendered against them for commission of fraud or a criminal offense in connection with obtaining, attempting to obtain, or performing a public (Federal, State or local) transaction or contract under a public transaction; violation of Federal or State antitrust statutes or commission of embezzlement, theft, forgery, bribery, falsification or destruction of records, making false statements, or receiving stolen property;

(3) Are not presently indicted for or otherwise criminally or civilly charged by a governmental entity (Federal, State or local) with commission of any of the offenses enumerated in paragraph (a)(2) of this certification; and

(4) Have not within a three-year period preceding this application/proposal had one or more public transactions (Federal, State or local) terminated for cause or default.

b. Where the prospective participant is unable to certify to any of the statements in this certification, such prospective participant shall attach an explanation to this proposal.

2. Instructions for Certification - Lower Tier Participants:

(Applicable to all subcontracts, purchase orders and other lower tier transactions requiring prior FHWA approval or estimated to cost \$25,000 or more - 2 CFR Parts 180 and 1200)

a. By signing and submitting this proposal, the prospective lower tier is providing the certification set out below.

b. The certification in this clause is a material representation of fact upon which reliance was placed when this transaction was entered into. If it is later determined that the prospective lower tier participant knowingly rendered an erroneous certification, in addition to other remedies available to the Federal Government, the department, or agency with which this transaction originated may pursue available remedies, including suspension and/or debarment.

c. The prospective lower tier participant shall provide immediate written notice to the person to which this proposal is submitted if at any time the prospective lower tier participant learns that its certification was erroneous by reason of changed circumstances.

d. The terms "covered transaction," "debarred," "suspended," "ineligible," "participant," "person," "principal," and "voluntarily excluded," as used in this clause, are defined in 2 CFR Parts 180 and 1200. You may contact the person to which this proposal is submitted for assistance in obtaining a copy of those regulations. "First Tier Covered Transactions" refers to any covered transaction between a grantee or subgrantee of Federal funds and a participant (such as the prime or general contract). "Lower Tier Covered Transactions" refers to any covered transaction under a First Tier Covered Transaction (such as subcontracts). "First Tier Participant" refers to the participant who has entered into a covered transaction with a grantee or subgrantee of Federal funds (such as the prime or general contractor). "Lower Tier Participant" refers any participant who has entered into a covered transaction with a First Tier Participant or other Lower Tier Participants (such as subcontractors and suppliers).

e. The prospective lower tier participant agrees by submitting this proposal that, should the proposed covered transaction be entered into, it shall not knowingly enter into any lower tier covered transaction with a person who is debarred, suspended, declared ineligible, or voluntarily excluded from participation in this covered transaction, unless authorized by the department or agency with which this transaction originated.

f. The prospective lower tier participant further agrees by submitting this proposal that it will include this clause titled "Certification Regarding Debarment, Suspension, Ineligibility and Voluntary Exclusion-Lower Tier Covered Transaction," without modification, in all lower tier covered transactions and in all solicitations for lower tier covered transactions exceeding the \$25,000 threshold.

g. A participant in a covered transaction may rely upon a certification of a prospective participant in a lower tier covered transaction that is not debarred, suspended, ineligible, or voluntarily excluded from the covered transaction, unless it knows that the certification is erroneous. A participant is responsible for ensuring that its principals are not suspended, debarred, or otherwise ineligible to participate in covered transactions. To verify the eligibility of its principals, as well as the eligibility of any lower tier prospective participants, each participant may, but is not required to, check the Excluded Parties List System website (<u>https://www.epls.gov/</u>), which is compiled by the General Services Administration.

h. Nothing contained in the foregoing shall be construed to require establishment of a system of records in order to render in good faith the certification required by this clause. The knowledge and information of participant is not required to exceed that which is normally possessed by a prudent person in the ordinary course of business dealings.

i. Except for transactions authorized under paragraph e of these instructions, if a participant in a covered transaction knowingly enters into a lower tier covered transaction with a person who is suspended, debarred, ineligible, or voluntarily excluded from participation in this transaction, in addition to other remedies available to the Federal Government, the department or agency with which this transaction originated may pursue available remedies, including suspension and/or debarment.

* * * * *

Certification Regarding Debarment, Suspension, Ineligibility and Voluntary Exclusion--Lower Tier Participants:

1. The prospective lower tier participant certifies, by submission of this proposal, that neither it nor its principals is presently debarred, suspended, proposed for debarment, declared ineligible, or voluntarily excluded from participating in covered transactions by any Federal department or agency.

2. Where the prospective lower tier participant is unable to certify to any of the statements in this certification, such prospective participant shall attach an explanation to this proposal.

* * * * *

XI. CERTIFICATION REGARDING USE OF CONTRACT FUNDS FOR LOBBYING

This provision is applicable to all Federal-aid construction contracts and to all related subcontracts which exceed \$100,000 (49 CFR 20).

1. The prospective participant certifies, by signing and submitting this bid or proposal, to the best of his or her knowledge and belief, that:

a. No Federal appropriated funds have been paid or will be paid, by or on behalf of the undersigned, to any person for influencing or attempting to influence an officer or employee of any Federal agency, a Member of Congress, an officer or employee of Congress, or an employee of a Member of Congress in connection with the awarding of any Federal contract, the making of any Federal grant, the making of any Federal loan, the entering into of any cooperative agreement, and the extension, continuation, renewal, amendment, or modification of any Federal contract, grant, loan, or cooperative agreement.

b. If any funds other than Federal appropriated funds have been paid or will be paid to any person for influencing or attempting to influence an officer or employee of any Federal agency, a Member of Congress, an officer or employee of Congress, or an employee of a Member of Congress in connection with this Federal contract, grant, loan, or cooperative agreement, the undersigned shall complete and submit Standard Form-LLL, "Disclosure Form to Report Lobbying," in accordance with its instructions.

2. This certification is a material representation of fact upon which reliance was placed when this transaction was made or entered into. Submission of this certification is a prerequisite for making or entering into this transaction imposed by 31 U.S.C. 1352. Any person who fails to file the required certification shall be subject to a civil penalty of not less than \$10,000 and not more than \$100,000 for each such failure.

3. The prospective participant also agrees by submitting its bid or proposal that the participant shall require that the language of this certification be included in all lower tier subcontracts, which exceed \$100,000 and that all such recipients shall certify and disclose accordingly.

ATTACHMENT A - EMPLOYMENT AND MATERIALS PREFERENCE FOR APPALACHIAN DEVELOPMENT HIGHWAY SYSTEM OR APPALACHIAN LOCAL ACCESS ROAD CONTRACTS

This provision is applicable to all Federal-aid projects funded under the Appalachian Regional Development Act of 1965.

1. During the performance of this contract, the contractor undertaking to do work which is, or reasonably may be, done as on-site work, shall give preference to qualified persons who regularly reside in the labor area as designated by the DOL wherein the contract work is situated, or the subregion, or the Appalachian counties of the State wherein the contract work is situated, except:

a. To the extent that qualified persons regularly residing in the area are not available.

b. For the reasonable needs of the contractor to employ supervisory or specially experienced personnel necessary to assure an efficient execution of the contract work.

c. For the obligation of the contractor to offer employment to present or former employees as the result of a lawful collective bargaining contract, provided that the number of nonresident persons employed under this subparagraph (1c) shall not exceed 20 percent of the total number of employees employed by the contractor on the contract work, except as provided in subparagraph (4) below.

2. The contractor shall place a job order with the State Employment Service indicating (a) the classifications of the laborers, mechanics and other employees required to perform the contract work, (b) the number of employees required in each classification, (c) the date on which the participant estimates such employees will be required, and (d) any other pertinent information required by the State Employment Service to complete the job order form. The job order may be placed with the State Employment Service in writing or by telephone. If during the course of the contract work, the information submitted by the contractor in the original job order is substantially modified, the participant shall promptly notify the State Employment Service.

3. The contractor shall give full consideration to all qualified job applicants referred to him by the State Employment Service. The contractor is not required to grant employment to any job applicants who, in his opinion, are not qualified to perform the classification of work required.

4. If, within one week following the placing of a job order by the contractor with the State Employment Service, the State Employment Service is unable to refer any qualified job applicants to the contractor, or less than the number requested, the State Employment Service will forward a certificate to the contractor indicating the unavailability of applicants. Such certificate shall be made a part of the contractor's permanent project records. Upon receipt of this certificate, the contractor may employ persons who do not normally reside in the labor area to fill positions covered by the certificate, notwithstanding the provisions of subparagraph (1c) above.

5. The provisions of 23 CFR 633.207(e) allow the contracting agency to provide a contractual preference for the use of mineral resource materials native to the Appalachian region.

6. The contractor shall include the provisions of Sections 1 through 4 of this Attachment A in every subcontract for work which is, or reasonably may be, done as on-site work.

KENTUCKY TRANSPORTATION CABINET DEPARTMENT OF HIGHWAYS

EMPLOYMENT REQUIREMENTS RELATING TO NONDISCRIMINATION OF EMPLOYEES (APPLICABLE TO FEDERAL-AID SYSTEM CONTRACTS)

AN ACT OF THE KENTUCKY GENERAL ASSEMBLY TO PREVENT DISCRIMINATION IN EMPLOYMENT

KRS CHAPTER 344 EFFECTIVE JUNE 16, 1972

The contract on this project, in accordance with KRS Chapter 344, provides that during the performance of this contract, the contractor agrees as follows:

1. The contractor shall not fail or refuse to hire, or shall not discharge any individual, or otherwise discriminate against an individual with respect to his compensation, terms, conditions, or privileges of employment, because of such individual's race, color, religion, national origin, sex, disability or age (forty and above); or limit, segregate, or classify his employees in any way which would deprive or tend to deprive an individual of employment opportunities or otherwise adversely affect his status as an employee, because of such individual's race, color, religion, national origin, sex, disability or age forty (40) and over. The contractor agrees to post in conspicuous places, available to employees and applicants for employment, notices to be provided setting forth the provisions of this nondiscrimination clause.

2. The contractor shall not print or publish or cause to be printed or published a notice or advertisement relating to employment by such an employer or membership in or any classification or referral for employment by the employment agency, indicating any preference, limitation, specification, or discrimination, based on race, color, religion, national origin, sex, or age forty (40) and over, or because the person is a qualified individual with a disability, except that such a notice or advertisement may indicate a preference, limitation, or specification based on religion, national origin, sex, or age forty (40) and over, or because the person is a qualified individual with a disability, when religion, national origin, sex, or age forty (40) and over, or because the person is a qualified individual with a disability, is a bona fide occupational qualification for employment.

3. If the contractor is in control of apprenticeship or other training or retraining, including on-the-job training programs, he shall not discriminate against an individual because of his race, color, religion, national origin, sex, disability or age forty (40) and over, in admission to, or employment in any program established to provide apprenticeship or other training. 4. The contractor will send to each labor union or representative of workers with which he has a collective bargaining agreement or other contract or understanding, a notice to be provided advising the said labor union or workers' representative of the contractor's commitments under this section, and shall post copies of the notice in conspicuous places available to employees and applicants for employment. The contractor will take such action with respect to any subcontract or purchase order as the administrating agency may direct as a means of enforcing such provisions, including sanctions for non-compliance.

Revised: January 25, 2017

Standard Title VI/Non-Discrimination Assurances

During the performance of this contract, the contractor, for itself, its assignees, and successors in interest (hereinafter referred to as the "contractor") agrees as follows:

- 1. **Compliance with Regulations:** The contractor (hereinafter includes consultants) will comply with the Acts and the Regulations relative to Non-discrimination in Federally-assisted programs of the U.S. Department of Transportation, **Federal Highway Administration**, as they may be amended from time to time, which are herein incorporated by reference and made a part of this contract.
- 2. Non-discrimination: The contractor, with regard to the work performed by it during the contract, will_not discriminate on the grounds of race, color, or national origin in the selection and retention of subcontractors, including procurements of materials and leases of equipment. The contractor will not participate directly or indirectly in the discrimination prohibited by the Acts and the Regulations, including employment practices when the contract covers any activity, project, or program set forth in Appendix B of 49 CFR Part 21.
- 3. Solicitations for Subcontracts, Including Procurements of Materials and Equipment: In all solicitations, either by competitive bidding, or negotiation made by the contractor for work to be performed under a subcontract, including procurements of materials, or leases of equipment, each potential subcontractor or supplier will be notified by the contractor of the contractor's obligations under this contract and the Acts and the Regulations relative to Non-discrimination on the grounds of race, color, or national origin.
- [4. Information and Reports: The contractor will_provide all information and reports required by the Acts, the Regulations, and directives issued pursuant thereto and will permit access to its books, records, accounts, other sources of information, and its facilities as may be determined by the Recipient or the Federal Highway Administration to be pertinent to ascertain compliance with such Acts, Regulations, and instructions. Where any information required of a contractor is in the exclusive possession of another who fails or refuses to furnish the information, the contractor will so certify to the Recipient or the Federal Highway Administration, as appropriate, and will set forth what efforts it has made to obtain the information.
- 5. Sanctions for Noncompliance: In the event of a contractor's noncompliance with the Non-discrimination provisions of this contract, the Recipient will impose such contract sanctions as it or the Federal Highway Administration may determine to be appropriate, including, but not limited to:
 - a. withholding payments to the contractor under the contract until the contractor complies; and/or
 - b. cancelling, terminating, or suspending a contract, in whole or in part.
- 6. Incorporation of Provisions: The contractor will include the provisions of paragraphs one through six in every subcontract, including procurements of materials and leases of equipment, unless exempt by the Acts, the Regulations and directives issued pursuant thereto. The contractor will take action with respect to any subcontract or procurement as the Recipient or the Federal Highway Administration may direct as a means of enforcing such provisions including sanctions for noncompliance. Provided, that if the contractor becomes involved in, or is threatened with litigation by a subcontractor, or supplier because of such direction, the contractor may request the Recipient to enter into any litigation to protect the interests of the Recipient. In addition, the contractor may request the United States to enter into the litigation to protect the interests of the United States.

Standard Title VI/Non-Discrimination Statutes and Authorities

During the performance of this contract, the contractor, for itself, its assignees, and successors in interest (hereinafter referred to as the "contractor") agrees to comply with the following non-discrimination statutes and authorities; including but not limited to:

- Title VI of the Civil Rights Act of 1964 (42 U.S.C. § 2000d *et seq.*, 78 stat. 252), (prohibits discrimination on the basis of race, color, national origin); and 49 CFR Part 21;
- The Uniform Relocation Assistance and Real Property Acquisition Policies Act of 1970, (42 U.S.C. § 4601), (prohibits unfair treatment of persons displaced or whose property has been acquired because of Federal or Federal-aid programs and projects);
- Federal-Aid Highway Act of 1973, (23 U.S.C. § 324 *et seq.*), (prohibits discrimination on the basis of sex);
- Section 504 of the Rehabilitation Act of 1973, (29 U.S.C. § 794 *et seq.*), as amended, (prohibits discrimination on the basis of disability); and 49 CFR Part 27;
- The Age Discrimination Act of 1975, as amended, (42 U.S.C. § 6101 *et seq.*), (prohibits discrimination on the basis of age);
- Airport and Airway Improvement Act of 1982, (49 USC § 471, Section 47123), as amended, (prohibits discrimination based on race, creed, color, national origin, or sex);
- The Civil Rights Restoration Act of 1987, (PL 100-209), (Broadened the scope, coverage and applicability of Title VI of the Civil Rights Act of 1964, The Age Discrimination Act of 1975 and Section 504 of the Rehabilitation Act of 1973, by expanding the definition of the terms "programs or activities" to include all of the programs or activities of the Federal-aid recipients, sub-recipients and contractors, whether such programs or activities are Federally funded or not);
- Titles II and III of the Americans with Disabilities Act, which prohibit discrimination on the basis of disability in the operation of public entities, public and private transportation systems, places of public accommodation, and certain testing entities (42 U.S.C. §§ 12131 -- 12189) as implemented by Department of Transportation regulations at 49 C.F.R. parts 37 and 38;
- The Federal Aviation Administration's Non-discrimination statute (49 U.S.C. § 47123) (prohibits discrimination on the basis of race, color, national origin, and sex);
- Executive Order 12898, Federal Actions to Address Environmental Justice in Minority Populations and Low-Income Populations, which ensures non-discrimination against minority populations by discouraging programs, policies, and activities with disproportionately high and adverse human health or environmental effects on minority and low-income populations;
- Executive Order 13166, Improving Access to Services for Persons with Limited English Proficiency, and resulting agency guidance, national origin discrimination includes discrimination because of limited English proficiency (LEP). To ensure compliance with Title VI, you must take reasonable steps to ensure that LEP persons have meaningful access to your programs (70 Fed. Reg. at 74087 to 74100);
- Title IX of the Education Amendments of 1972, as amended, which prohibits you from discriminating because of sex in education programs or activities (20 U.S.C. 1681 et seq).

EXECUTIVE BRANCH CODE OF ETHICS

In the 1992 regular legislative session, the General Assembly passed and Governor Brereton Jones signed Senate Bill 63 (codified as KRS 11A), the Executive Branch Code of Ethics, which states, in part:

KRS 11A.040 (7) provides:

No present or former public servant shall, within six (6) months following termination of his office or employment, accept employment, compensation, or other economic benefit from any person or business that contracts or does business with, or is regulated by, the state in matters in which he was directly involved during the last thirty-six (36) months of his tenure. This provision shall not prohibit an individual from returning to the same business, firm, occupation, or profession in which he was involved prior to taking office or beginning his term of employment, or for which he received, prior to his state employment, a professional degree or license, provided that, for a period of six (6) months, he personally refrains from working on any matter in which he was directly involved during the last thirtysix (36) months of his tenure in state government. This subsection shall not prohibit the performance of ministerial functions, including but not limited to filing tax returns, filing applications for permits or licenses, or filing incorporation papers, nor shall it prohibit the former officer or public servant from receiving public funds disbursed through entitlement programs.

KRS 11A.040 (9) states:

A former public servant shall not represent a person or business before a state agency in a matter in which the former public servant was directly involved during the last thirty-six (36) months of his tenure, for a period of one (1) year after the latter of:

- a) The date of leaving office or termination of employment; or
- b) The date the term of office expires to which the public servant was elected.

This law is intended to promote public confidence in the integrity of state government and to declare as public policy the idea that state employees should view their work as a public trust and not as a way to obtain private benefits.

If you have worked for the executive branch of state government within the past six months, you may be subject to the law's prohibitions. The law's applicability may be different if you hold elected office or are contemplating representation of another before a state agency.

Also, if you are affiliated with a firm which does business with the state and which employs former state executive-branch employees, you should be aware that the law may apply to them.

In case of doubt, the law permits you to request an advisory opinion from the Executive Branch Ethics Commission, 3 Fountain Place, Frankfort, Kentucky 40601; telephone (502) 564-7954.

Revised: January 27, 2017

"General Decision Number: KY20200107 01/03/2020

Superseded General Decision Number: KY20190107

State: Kentucky

Construction Type: Highway

Counties: Adair, Barren, Bell, Breathitt, Casey, Clay, Clinton, Cumberland, Estill, Floyd, Garrard, Green, Harlan, Hart, Jackson, Johnson, Knott, Knox, Laurel, Lawrence, Lee, Leslie, Letcher, Lincoln, Magoffin, Martin, McCreary, Menifee, Metcalfe, Monroe, Morgan, Owsley, Perry, Pike, Powell, Pulaski, Rockcastle, Russell, Taylor, Wayne, Whitley and Wolfe Counties in Kentucky.

HIGHWAY CONSTRUCTION PROJECTS

Note: Under Executive Order (EO) 13658, an hourly minimum wage of \$10.80 for calendar year 2020 applies to all contracts subject to the Davis-Bacon Act for which the contract is awarded (and any solicitation was issued) on or after January 1, 2015. If this contract is covered by the EO, the contractor must pay all workers in any classification listed on this wage determination at least \$10.80 per hour (or the applicable wage rate listed on this wage determination, if it is higher) for all hours spent performing on the contract in calendar year 2020. If this contract is covered by the EO and a classification considered necessary for performance of work on

the contract does not appear on this wage determination, the contractor must pay workers in that classification at least the wage rate determined through the conformance process set forth in 29 CFR 5.5(a)(1)(ii) (or the EO minimum wage rate, if it is higher than the conformed wage rate). The EO minimum wage rate will be adjusted annually. Please note that this EO applies to the above-mentioned types of contracts entered into by the federal government that are subject to the Davis-Bacon Act itself, but it does not apply to contracts subject only to the Davis-Bacon Related Acts, including those set forth at 29 CFR 5.1(a)(2)-(60). Additional information on contractor requirements and worker protections under the EO is available at www.dol.gov/whd/govcontracts.

Modification	Number	Publication	Date
0		01/03/2020	

SUKY2015-047 10/20/2015

	Rates	Fringes
BOILERMAKER\$	24.65	12.94
BRICKLAYER		
Bricklayer\$	22.90	8.50
Stone Mason\$	21.50	8.50
CARPENTER		
	04.00	14 50
Carpenter\$		14.50
Piledriver\$	24.55	14.50
CEMENT MASON\$	21.25	8.50

ELECTRICIAN

Electrician\$	29.36	10.55
Equipment Operator\$	26.90	10.31
Groundsman\$	17.79	8.51
Lineman\$	30.09	10.94

When workmen are required to work from bosum chairs, trusses, stacks, tanks, scaffolds, catwalks, radio and T.V. towers, structural steel (open, unprotected, unfloored raw steel), and bridges or similar hazardous locations where workmen are subject to fall, except where using JLG's and bucket trucks up to 75 feet: Add 25% to workman's base rate for 50 to 75 feet, and add 50% to workman's base rate for over 75 feet.

IRONWORKER.....\$ 27.56 20.57

LABORER

Group 1\$ 21.80	12.36
Group 2\$ 22.05	12.36
Group 3\$ 22.10	12.36
Group 4\$ 22.70	12.36

GROUP 1: Aging and Curing of Concrete (Any Mode or Method), Asbestos Abatement Worker, Asphalt Plant Laborers, Asphalt Laborers, Batch Truck Dumpers, Carpenter Tenders, Cement Mason Tenders, Cleaning of Machines, Concrete Laborers, Demolition Laborers, Dredging Laborers, Drill Tender, Environmental Laborer - Nuclear, Radiation, Toxic and Hazardous Waste -Level D, Flagmen, Grade Checkers, All Hand Digging and Hand Back Filling, Highway Marker Placers, Landscaping Laborers, Mesh Handlers and Placers, Puddler, Railroad Laborers, Rip-rap and Grouters, Right of Way Laborers, Sign, Guard Rail and Fence Installers (All Types), Signalmen, Sound Barrier Installer, Storm and Sanitary Sewer Laborers, Swampers, Truck Spotters and Dumpers, Wrecking of Concrete Forms, General Cleanup

GROUP 2: Batter Board Men (Sanitary and Storm Sewer), Brickmason Tenders, Mortar Mixer Operator, Scaffold Builders, Burner and Welder, Bushammers, Chain Saw Operator, Concrete Saw Operators, Deckhand Scow Man, Dry Cement Handlers,

Environmental Laborers - Nuclear, Radiation, Toxic and Hazardous Waste - Level C, Forklift Operators for Masonry, Form Setters, Green Concrete Cutting, Hand Operated Grouter and Grinder Machine Operator, Jack Hammers, Lead Paint Abatement, Pavement Breakers, Paving Joint Machine, Pipe Layers - Laser Operators (Non-metallic), Plastic Pipe Fusion, Power Driven Georgia Buggy and Wheel Barrow, Power Post Hole Diggers, Precast Manhole Setters, Walk-behind Tampers, Walkbehind Trenchers, Sand Blasters, Concrete Chippers, Surface Grinders, Vibrator Operators, Wagon Drillers

GROUP 3: Air Track Driller (All Types), Asphalt Luteman and Rakers, Gunnite Nozzleman, Gunnite Operators and Mixers, Grout Pump Operator, Powderman and Blaster, Side Rail Setters, Rail Paved Ditches, Screw Operators, Tunnel Laborers (Free Air), Water Blasters

GROUP 4: Caisson Workers (Free Air), Cement Finishers, Environmental Laborer - Nuclear, Radiation, Toxic and Hazardous Waste - Level A and B, miners and Drillers (Free Air), Tunnel Blasters, and Tunnel Mockers (Free Air), Directional and Horizontal Boring, Air Track Drillers (All Types), Powder Man and Blasters, Troxler and Concrete Tester if Laborer is Utilized

PAINTER

All Excluding Bridges\$ 19.92	9.57
Bridges\$ 23.92	10.07
PLUMBER\$ 22.52	7.80
POWER EQUIPMENT OPERATOR:	
Group 1\$ 29.95	14.40
Group 2\$ 29.95	14.40
Group 3\$ 27.26	14.40
Group 4\$ 26.96	14.40
GROUP 1: Auto Patrol, Batcher Plant, Bituminous Pa	aver, Cable-
Way, Clamshell, Concrete Mixer (21 cu ft or over),	Concrete

Pump, Crane, Crusher Plant, Derrick, Derrick Boat, Ditching and Trenching Machine, Dragline, Dredge Engineer, Elevator (regardless of ownership when used for hoisting any building material), Elevating Grader and all types of Loaders, Hoe-type Machine, Hoisting Engine, Locomotive, LeTourneau or Carry-all Scoop, Bulldozer, Mechanic, Orangepeel Bucket, Piledriver, Power Blade, Roller (Bituminous), Roller (Earth), Roller (Rock), Scarifier, Shovel, Tractor Shovel, Truck Crane, Well Point, Winch Truck, Push Dozer, Grout Pump, High Lift, Fork Lift (regardless of lift height), all types of Boom Cats, Multiple Operator, Core Drill, Tow or Push Boat, A-Frame Winch Truck, Concrete Paver, Grade-All, Hoist, Hyster, Material Pump, Pumpcrete, Ross Carrier, Sheepfoot, Sideboom, Throttle-Valve Man, Rotary Drill, Power Generator, Mucking Machine, Rock Spreader attached to Equipment, Scoopmobile, KeCal Loader, Tower Cranes, (French, German and other types), Hydrocrane, Tugger, Backfiller Gurries, Self-propelled Compactor, Self-Contained Hydraulic Percussion Drill

GROUP 2: All Air Compressors (200 cu ft/min or greater), Bituminous Mixer, Concrete Mixer (21 cu. ft. or over), Welding Machine, Form Grader, Tractor (50 hp and over), Bull Float, Finish Machine, Outboard Motor Boat, Brakeman, Mechanic Tender, Whirly Oiler, Tract-air, Road Widening Trencher, Articulating Trucks

GROUP 3: Greaser on Grease Facilities servicing Heavy Equipment

GROUP 4: Bituminous Distributor, Cement Gun, Conveyor, Mud Jack, Paving Joint Machine, Pump, Tamping Machine, Tractor (under 50 hp), Vibrator, Oiler, Air Compressor (under 200 cu ft per minute), Concrete Saw, Burlap and Curing Machine, Hydro Seeder, Power Form Handling Equipment, Deckhand Oiler, Hydraulic Post Driver

SHEET METAL WORKER.....\$ 20.40 7.80

TRUCK DRIVER	
Driver (3 Tons and Over),	
Driver (Truck Mounted	
Rotary Drill)\$ 23.74	14.50
Driver (3 Tons and Under),	
Tire Changer and Truck	
Mechanic Tender\$ 23.53	14.50
Driver (Semi-Trailer or	
Pole Trailer), Driver	
(Dump Truck, Tandem Axle),	
Driver of Distributor\$ 23.40	14.50
Driver on Mixer Trucks	
(All Types)\$ 23.45	14.50
Driver on Pavement Breakers.\$ 23.55	14.50
Driver, Euclid and Other	
Heavy Earth Moving	
Equipment and Low Boy\$ 24.31	14.50
Driver, Winch Truck and A-	
Frame when used in	
Transporting Materials\$ 23.30	14.50
Greaser on Greasing	
Facilities\$ 24.40	14.50
Truck Mechanic\$ 23.50	14.50
Truck Tender and	
Warehouseman\$ 23.20	14.50

WELDERS - Receive rate prescribed for craft performing operation to which welding is incidental.

Note: Executive Order (EO) 13706, Establishing Paid Sick Leave for Federal Contractors applies to all contracts subject to the Davis-Bacon Act for which the contract is awarded (and any solicitation was issued) on or after January 1, 2017. If this contract is covered by the EO, the contractor must provide employees with 1 hour of paid sick leave for every 30 hours

they work, up to 56 hours of paid sick leave each year. Employees must be permitted to use paid sick leave for their own illness, injury or other health-related needs, including preventive care; to assist a family member (or person who is like family to the employee) who is ill, injured, or has other health-related needs, including preventive care; or for reasons resulting from, or to assist a family member (or person who is like family to the employee) who is a victim of, domestic violence, sexual assault, or stalking. Additional information on contractor requirements and worker protections under the EO is available at www.dol.gov/whd/govcontracts.

Unlisted classifications needed for work not included within the scope of the classifications listed may be added after award only as provided in the labor standards contract clauses (29CFR 5.5 (a) (1) (ii)).

The body of each wage determination lists the classification and wage rates that have been found to be prevailing for the cited type(s) of construction in the area covered by the wage determination. The classifications are listed in alphabetical order of ""identifiers"" that indicate whether the particular rate is a union rate (current union negotiated rate for local), a survey rate (weighted average rate) or a union average rate (weighted union average rate).

Union Rate Identifiers

A four letter classification abbreviation identifier enclosed in dotted lines beginning with characters other than ""SU"" or ""UAVG"" denotes that the union classification and rate were prevailing for that classification in the survey. Example: PLUM0198-005 07/01/2014. PLUM is an abbreviation identifier of the union which prevailed in the survey for this

classification, which in this example would be Plumbers. 0198 indicates the local union number or district council number where applicable, i.e., Plumbers Local 0198. The next number, 005 in the example, is an internal number used in processing the wage determination. 07/01/2014 is the effective date of the most current negotiated rate, which in this example is July 1, 2014.

Union prevailing wage rates are updated to reflect all rate changes in the collective bargaining agreement (CBA) governing this classification and rate.

Survey Rate Identifiers

Classifications listed under the ""SU"" identifier indicate that no one rate prevailed for this classification in the survey and the published rate is derived by computing a weighted average rate based on all the rates reported in the survey for that classification. As this weighted average rate includes all rates reported in the survey, it may include both union and non-union rates. Example: SULA2012-007 5/13/2014. SU indicates the rates are survey rates based on a weighted average calculation of rates and are not majority rates. LA indicates the State of Louisiana. 2012 is the year of survey on which these classifications and rates are based. The next number, 007 in the example, is an internal number used in producing the wage determination. 5/13/2014 indicates the survey completion date for the classifications and rates under that identifier.

Survey wage rates are not updated and remain in effect until a new survey is conducted.

Union Average Rate Identifiers

Classification(s) listed under the UAVG identifier indicate that no single majority rate prevailed for those classifications; however, 100% of the data reported for the classifications was union data. EXAMPLE: UAVG-OH-0010

08/29/2014. UAVG indicates that the rate is a weighted union average rate. OH indicates the state. The next number, 0010 in the example, is an internal number used in producing the wage determination. 08/29/2014 indicates the survey completion date for the classifications and rates under that identifier.

A UAVG rate will be updated once a year, usually in January of each year, to reflect a weighted average of the current negotiated/CBA rate of the union locals from which the rate is based.

WAGE DETERMINATION APPEALS PROCESS

1.) Has there been an initial decision in the matter? This can be:

- * an existing published wage determination
- * a survey underlying a wage determination
- * a Wage and Hour Division letter setting forth a position on a wage determination matter
- * a conformance (additional classification and rate) ruling

On survey related matters, initial contact, including requests for summaries of surveys, should be with the Wage and Hour Regional Office for the area in which the survey was conducted because those Regional Offices have responsibility for the Davis-Bacon survey program. If the response from this initial contact is not satisfactory, then the process described in 2.) and 3.) should be followed.

With regard to any other matter not yet ripe for the formal process described here, initial contact should be with the Branch of Construction Wage Determinations. Write to: Branch of Construction Wage Determinations Wage and Hour Division U.S. Department of Labor 200 Constitution Avenue, N.W. Washington, DC 20210

2.) If the answer to the question in 1.) is yes, then an interested party (those affected by the action) can request review and reconsideration from the Wage and Hour Administrator (See 29 CFR Part 1.8 and 29 CFR Part 7). Write to:

Wage and Hour Administrator U.S. Department of Labor 200 Constitution Avenue, N.W. Washington, DC 20210

The request should be accompanied by a full statement of the interested party's position and by any information (wage payment data, project description, area practice material, etc.) that the requestor considers relevant to the issue.

3.) If the decision of the Administrator is not favorable, an interested party may appeal directly to the Administrative Review Board (formerly the Wage Appeals Board). Write to:

Administrative Review Board U.S. Department of Labor 200 Constitution Avenue, N.W. Washington, DC 20210

4.) All decisions by the Administrative Review Board are final.

END OF GENERAL DECISION

"

Fringe benefit amounts are applicable for all hours worked except when otherwise noted.

No laborer, workman or mechanic shall be paid at a rate less than that of a Journeyman except those classified as bona fide apprentices.

Apprentices or trainees shall be permitted to work as such subject to Administrative Regulations adopted by the Commissioner of Workplace Standards. Copies of these regulations will be furnished upon request from any interested person.

Before using apprentices on the job the contractor shall present to the Contracting Officer written evidence of registration of such employees in a program of a State apprenticeship and training agency approved and recognized by the U. S. Bureau of Apprenticeship and Training. In the absence of such a State agency, the contractor shall submit evidence of approval and registration by the U. S. Bureau of Apprenticeship and Training.

The contractor shall submit to the Contracting Officer, written evidence of the established apprenticeship-journeyman ratios and wage rates in the project area, which will be the basis for establishing such ratios and rates for the project under the applicable contract provisions.

TO: EMPLOYERS/EMPLOYEES

PREVAILING WAGE SCHEDULE:

The wages indicated on this wage schedule are the least permitted to be paid for the occupations indicated. When an employee works in more than one classification, the employer must record the number of hours worked in each classification at the prescribed hourly base rate.

OVERTIME:

Overtime is to be paid to an employee at a rate not less than one and one-half times the basic rate of pay for all hours worked in excess of forty (40) hours in such workweek. Wage violations or questions should be directed to the designated Engineer or the undersigned.

Director Division of Construction Procurement Frankfort, Kentucky 40622 502-564-3500

NOTICE OF REQUIREMENT FOR AFFIRMATIVE ACTION TO ENSURE EQUAL EMPLOYMENT OPPORTUNITY (Executive Order 11246)

1. The Offeror's or Bidder's attention is called to the "Equal Opportunity Clause" and the "Standard Federal Equal Employment Specifications" set forth herein.

2. The goals and timetables for minority and female participation, expressed in percentage terms for the Contractor's aggregate work force in each trade on all construction work in the covered area, are as follows:

GOALS FOR MINORITY	GOALS FOR FEMALE
PARTICIPATION	PARTICIPATION IN
IN EACH TRADE	EACH TRADE
7.0%	6.9%

These goals are applicable to all the Contractor's construction work (whether or not it is Federal or federally-assisted) performed in the covered area. If the contractor performs construction work in a geographical area located outside of the covered area, it shall apply the goals established for such geographical area where the work is actually performed. With regard to this second area, the contractor also is subject to the goals for both its federally involved and non-federally involved construction.

The Contractor's compliance with the Executive Order and the regulations in CFR Part 60-4 shall be based on its implementation of the Equal Opportunity Clause, specific affirmative action obligations required by the specifications set forth in 41 CFR 60-4, 3(a), and its efforts to meet the goals. The hours of minority and female employment and training must be substantially uniform throughout the length of the contract, and in each trade, and the contractor shall make a good faith effort to employ minorities and women evenly on each of its projects. The transfer of minority or female employees or trainees from Contractor to Contractor or from project to project for the sole purpose of meeting the Contractor's goals shall be a violation of the contract, the Executive Order and the regulations in 41 CFR Part 60-4. Compliance with the goals will be measured against the total work hours performed.

3. The Contractor shall provide written notification to the Director of the Office of Federal Contract Compliance Programs within ten (10) working days of award of any construction subcontract in excess of \$10,000.00 at any tier for construction work under the contract resulting from this solicitation. The notification shall list the name, address and telephone number of the subcontractor; employer identification number of the subcontractor; estimated dollar amount of the subcontract; estimated starting and completion dates of the subcontract; and the geographical area in which the subcontract is to be performed. The notification shall be mailed to:

Evelyn Teague, Regional Director Office of Federal Contract Compliance Programs 61 Forsyth Street, SW, Suite 7B75 Atlanta, Georgia 30303-8609

4. As used in this Notice, and in the contract resulting from this solicitation, the "covered area" is Powell County.

PART IV

INSURANCE

Refer to Kentucky Standard Specifications for Road and Bridge Construction, current edition

PART V

BID ITEMS

PROPOSAL BID ITEMS

Page 1 of 2

Report Date 9/17/20

Section: 0001 - PAVING

LINE	BID CODE	ALT	DESCRIPTION	QUANTITY	UNIT	UNIT PRIC	FP	AMOUNT
0010	00003		CRUSHED STONE BASE	713.00) TON		\$	
0020	00020		TRAFFIC BOUND BASE	325.00) TON		\$	
0030	00100		ASPHALT SEAL AGGREGATE	7.90) TON		\$	
0040	00103		ASPHALT SEAL COAT	.90) TON		\$	
0050	00212		CL2 ASPH BASE 1.00D PG64-22	203.00) TON		\$	
0060	00214		CL3 ASPH BASE 1.00D PG64-22	371.00) TON		\$	
0070	00216		CL3 ASPH BASE 1.00D PG76-22	170.00) TON		\$	
0080	00301		CL2 ASPH SURF 0.38D PG64-22	56.00) TON		\$	
0090	00336		CL3 ASPH SURF 0.38A PG76-22	72.00) TON		\$	
0100	00356		ASPHALT MATERIAL FOR TACK	1.50) TON		\$	

Section: 0002 - ROADWAY

LINE	BID CODE	ALT	DESCRIPTION	QUANTITY	UNIT	UNIT PRIC	FP	AMOUNT
0110	00005		GEOGRID REINFORCEMENT FOR SUBGRADE	9,800.00	SQYD		\$	
0120	00080		CRUSHED AGGREGATE SIZE NO 23	10,357.00	TON		\$	
0130	01000		PERFORATED PIPE-4 IN	100.00	LF		\$	
0140	01010		NON-PERFORATED PIPE-4 IN	50.00	LF		\$	
0150	01020		PERF PIPE HEADWALL TY 1-4 IN	2.00	EACH		\$	
0160	01982		DELINEATOR FOR GUARDRAIL MONO DIRECTIONAL WHITE	4.00	EACH		\$	
0170	02014		BARRICADE-TYPE III	4.00	EACH		\$	
0180	02159		TEMP DITCH	300.00	LF		\$	
0190	02160		CLEAN TEMP DITCH	300.00	LF		\$	
0200	02165		REMOVE PAVED DITCH	64.00	SQYD		\$	
0210	02200		ROADWAY EXCAVATION	21,481.00	CUYD		\$	
0220	02242		WATER	2.00	MGAL		\$	
0230	02268		REMOVE & REPLACE FENCE	150.00	LF		\$	
0240	02365		CRASH CUSHION TYPE IX-A	1.00	EACH		\$	
0250	02369		GUARDRAIL END TREATMENT TYPE 2A	2.00	EACH		\$	
0260	02381		REMOVE GUARDRAIL	362.50	LF		\$	
0270	02483		CHANNEL LINING CLASS II	10,611.00	TON		\$	
0280	02484		CHANNEL LINING CLASS III	7,394.00	TON		\$	
0290	02545		CLEARING AND GRUBBING (0.7 ACRES)	1.00	LS		\$	
0300	02562		TEMPORARY SIGNS	672.00	SQFT		\$	
0310	02602		FABRIC-GEOTEXTILE CLASS 1	5,500.00	SQYD		\$	
0320	02650		MAINTAIN & CONTROL TRAFFIC	1.00	LS		\$	
0330	02671		PORTABLE CHANGEABLE MESSAGE SIGN	2.00	EACH		\$	
0340	02676		MOBILIZATION FOR MILL & TEXT	1.00	LS		\$	
0350	02677		ASPHALT PAVE MILLING & TEXTURING	8.00	TON		\$	
0360	02696		SHOULDER RUMBLE STRIPS	660.00	LF		\$	
0370	02701		TEMP SILT FENCE	180.00	LF		\$	
0380	02703		SILT TRAP TYPE A	2.00	EACH		\$	
0390	02704		SILT TRAP TYPE B	2.00	EACH		\$	
0400	02705		SILT TRAP TYPE C	2.00	EACH		\$	

Page 2 of 2

Report Date 9/17/20

LINE	BID CODE	ALT	DESCRIPTION	QUANTITY	UNIT	UNIT PRIC	FP	AMOUNT
0410	02706		CLEAN SILT TRAP TYPE A	2.00	EACH		\$	
0420	02707		CLEAN SILT TRAP TYPE B	2.00	EACH		\$	
0430	02708		CLEAN SILT TRAP TYPE C	2.00	EACH		\$	
0440	02726		STAKING	1.00	LS		\$	
0450	02775		ARROW PANEL	2.00	EACH		\$	
0460	05950		EROSION CONTROL BLANKET	4,310.00	SQYD		\$	
0470	05963		INITIAL FERTILIZER	.20	TON		\$	
0480	05964		MAINTENANCE FERTILIZER	2.10	TON		\$	
0490	05985		SEEDING AND PROTECTION	6,025.00	SQYD		\$	
0500	05992		AGRICULTURAL LIMESTONE	3.70	TON		\$	
0510	06510		PAVE STRIPING-TEMP PAINT-4 IN	400.00	LF		\$	
0520	06511		PAVE STRIPING-TEMP PAINT-6 IN	1,075.00	LF		\$	
0530	06514		PAVE STRIPING-PERM PAINT-4 IN	483,282.00	LF		\$	
0540	06515		PAVE STRIPING-PERM PAINT-6 IN	1,075.00	LF		\$	
0550	06549		PAVE STRIPING-TEMP REM TAPE-B	400.00	LF		\$	
0560	06568		PAVE MARKING-THERMO STOP BAR-24IN	83.00	LF		\$	
0570	06574		PAVE MARKING-THERMO CURV ARROW	4.00	EACH		\$	
0580	06600		REMOVE PAVEMENT MARKER TYPE V	5.00	EACH		\$	
0590	08019		CYCLOPEAN STONE RIP RAP	1,482.00	TON		\$	
0600	10020NS		FUEL ADJUSTMENT	14,354.00	DOLL	\$1.00	\$	\$14,354.00
0610	20071EC		JOINT ADHESIVE	660.00	LF		\$	
0620	20432ES112		REMOVE CRASH CUSHION	1.00	EACH		\$	
0630	21415ND		EROSION CONTROL	1.00	LS		\$	
0640	21802EN		G/R STEEL W BEAM-S FACE (7 FT POST)	362.50	LF		\$	
0650	21843EN		GEOMEMBRANE LINER	116.00	SQYD		\$	
0670	24489EC		INLAID PAVEMENT MARKER	5.00	EACH		\$	
0680	24640ED		OBJECT MARKER TYPE 1	1.00	EACH		\$	

Section: 0003 - DRAINAGE

LINE	BID CODE	ALT	DESCRIPTION	QUANTITY	UNIT	UNIT PRIC	FP	AMOUNT
0690	00461		CULVERT PIPE-15 IN	55.20	LF		\$	
0700	01432		SLOPED BOX OUTLET TYPE 1-15 IN	1.00	EACH		\$	
0710	02607		FABRIC-GEOTEXTILE CLASS 2 FOR PIPE	95.00	SQYD	\$2.00	\$	\$190.00
0720	24076EC		CONCRETE ANCHOR	1.00	EACH		\$	

Section: 0004 - DEMOBILIZATION &/OR MOBILIZATION

LINE	BID CODE	ALT	DESCRIPTION	QUANTITY	UNIT	UNIT PRIC	FP	AMOUNT
0730	02569		DEMOBILIZATION	1.00	LS		\$	